# Gaze Awareness in Augmented Reality Teleconferencing

Diploma thesis presentation Michael Siggelkow

Michael.Siggelkow@mytum.de





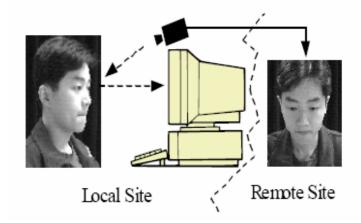
## **Outline**

- Problem Description
- Related Work
- Gaze Awareness in AR Teleconferencing
- User Study
- Results

# **Problem Description**

- Hard to provide eyecontact in desktop video conferences
- How to convey gaze awareness?

 How to work on a object together?









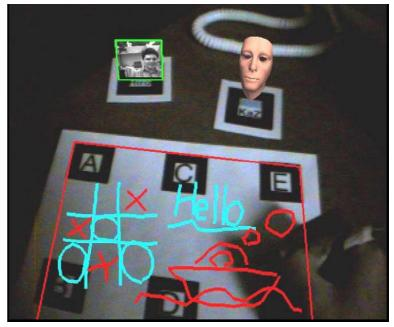
#### Hydra

- special console equipped with camera, screen, microphone and speaker for every user
- disadvantage: high network load



- AR Conferencing HITLab (Washington)
  - projecting video stream on markers
  - cropping the background
  - shared whiteboard









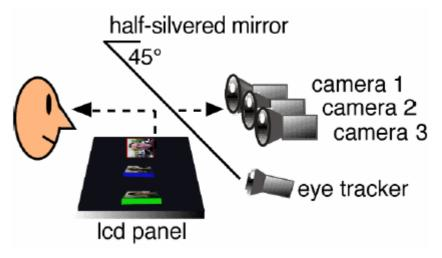
#### Studierstube


- enhancing desktop video conferencing
- sendingmarker posesynchronousto video stream



#### GAZE-II

- special video tunnel
- rotating video images
- decreases
  quality of
  video stream
  when rotated

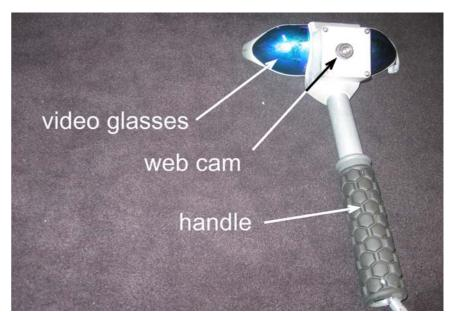




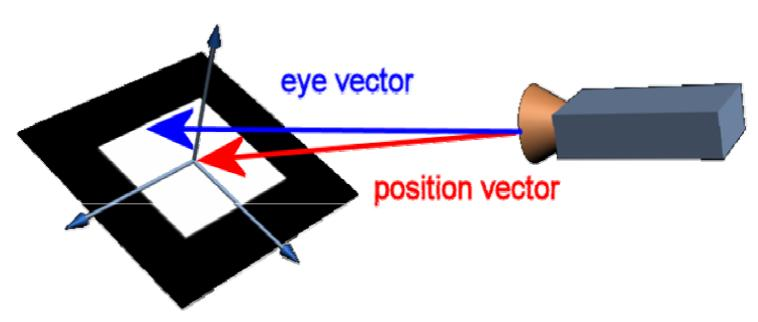




- Desktop conferencing application "round table"
- Avatars representing the remote participants in the familiar workspace
- Capturing the users gaze and rotate the avatar accordingly
- Shared workspace
- Handheld display as input and output device



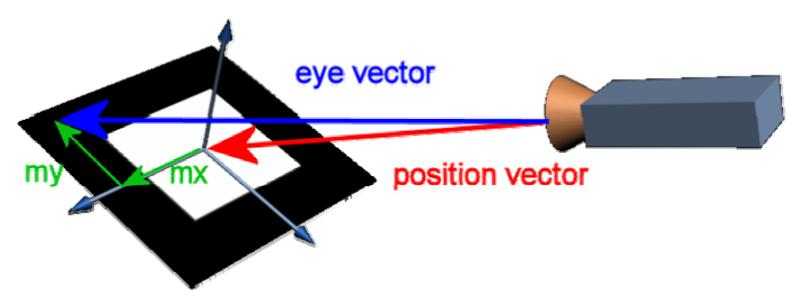
- Abstract gaze capturing
  - not head turning but "Who looks at whom?"
  - test if the eye vector points in an area around the middle of the marker







- Gaze on a shared workspace
  - calculating the point where users are looking
  - displaying arrows directed from the avatars





- Setup with three users
- City map loaded on the shared workspace



- Timeout of gaze
  - fade avatar transparent
- Feedback for user
  - background highlighting when avatar is in gaze



# **User Study**

#### Setup:

- groups of three users
- city map with 10 sightseeing spots
- sheet of paper with description of the spots
- participants separated by curtains but same room

#### Task:

the group has to agree on a tour with 5 spots



# **User Study**

- Conditions
  - no avatar rotation, no arrows
  - avatar rotation and no arrows
  - avatar rotation and arrows
- Random order of the conditions
- Questionnaire after every condition
  - for every hypothesis about 3 questions
  - evaluation with ANOVA

## Results

- Hypotheses accepted:
  - increased awareness
  - higher user satisfaction
- Observation
  - faster decision making or more detailed discussion
  - most of the time users only looked at the shared workspace
  - users liked pointing with their gaze

#### Thank you for your attention!

Questions?



