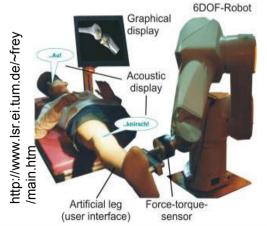
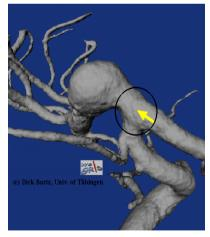


AR and VR in medicine

- Augmented and Virtual Realities provide possibilities in different medical domains
 - Surgical education
 - Training simulator (The Munich Knee Joint Simulator)
 - Computer aided diagnosis
 - Virtual endoscopy (Virtual Angioscopy)





(C) 1998-2002, Dirk Bartz, WSI/ GRIS, University of Tübingen

Diploma thesis Marion Gantner




AR and VR in medicine

- Augmented and Virtual Realities provide possibilities in different medical domains
 - Operation planning
 - Robot assisted surgery (keyhole heart surgery)
 - Intra-operative surgery assistance
 - Enhanced surgical view, navigational support







Diploma thesis Marion Gantner



User Interfaces

- For every system a User Interface is needed
 - to allow the user to interact with the system
- Traditional HCI tools like keyboard and mouse are not suitable for surgical environments
 - Are not appropriate for 3D interaction
 - Cannot be placed in reach
 - Obstructive for the physician
 - Cannot be sterilised



Courtesy of Klinikum Nürnberg

Diploma thesis Marion Gantner

User Interfaces

- Especially for intra-operative surgery assistance some characteristics must be considered
 - Sterile operation room, environment and equipment
 - No discharged air of computers or projectors
 - Possible electromagnetic interference
 - tracking systems vs. examination equipment (CT/MRT)
 - As few cables as possible and handy equipment in order not to constrain the physician



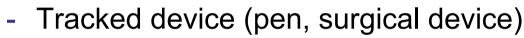


User Interfaces

Courtesy of Oliver Schönbrunner. TU Wien

Possible interaction modes

- Voice Entry
- Gesture Entry
- Optical Entry
- Tangible Entry



- Tracked display
- Data glove
- Index finger ring
- Cubic Mouse, 3D Space Mouse, Flystick
- For best efforts a combination of several possibilities will be used

Diploma thesis Marion Gantner



Courtesy of Ali Khamene, Frank Sauer & Sebastian Vogt

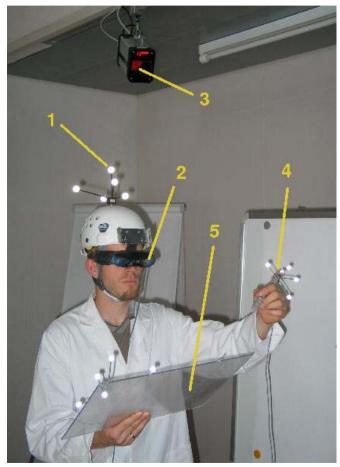


Courtesy of Mark Billinghurst, University of Washington



Developments for AR in medicine

- Liver surgery planning system (TU Graz)
 - See-through HMD
 - tracked PEN and
 - tracked Personal
 Interaction Panel
 (transparent plexiglass)



http://liverplanner.icg.tu-graz.ac.at

Diploma thesis Marion Gantner



Developments for AR in medicine

- MedARPa (Zentrum für graphische Datenverarbeitung e.V. Darmstadt, consortium leader)
 - Freely moveable AR display
 - Multimodal interaction technologies
 - Foot switch
 - visual and audio feedback




http://www.medarpa.de

Diploma thesis Marion Gantner



Workflow and Timetable

- September: orientation
 - Analysis of published work on Augmented Reality and Virtual Reality User Interfaces
 - Collecting advantages and disadvantages
- October/November: experience
 - To become acquainted with the functionality of RAMP
 - Figuring out what can be realised





Diploma thesis Marion Gantner



Workflow and Timetable

- November/December: concentration
 - Reflecting in relation to a specific medical attendance in cooperation with the respective physicians



- To find a realisable and satisfying solution
- January/February:
 - Implementation of the discovered solution
 - Writing the thesis



Diploma thesis Marion Gantner







• Thanks for your attention

Questions

Discussion

Diploma thesis Marion Gantner

