#### Augmented Reality II - Kalman Filters -

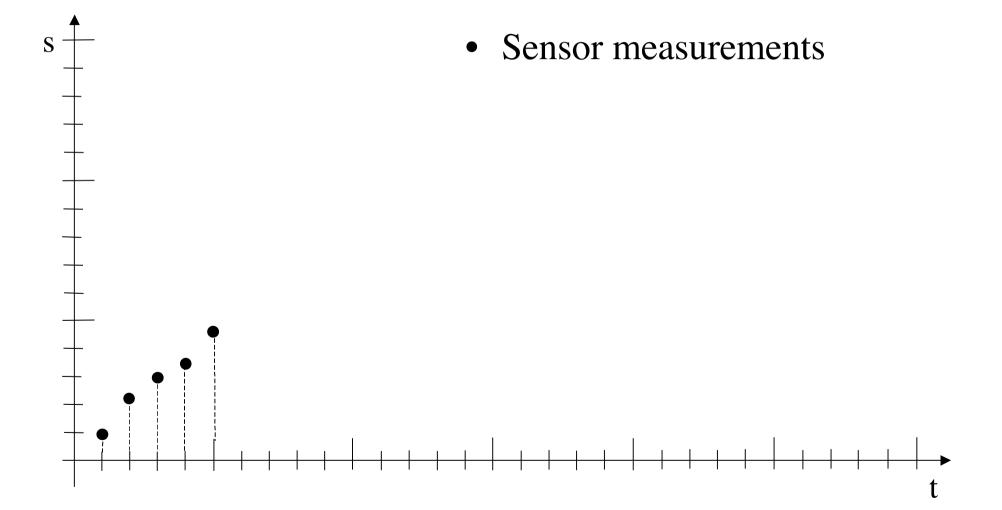
Gudrun Klinker May 25, 2004

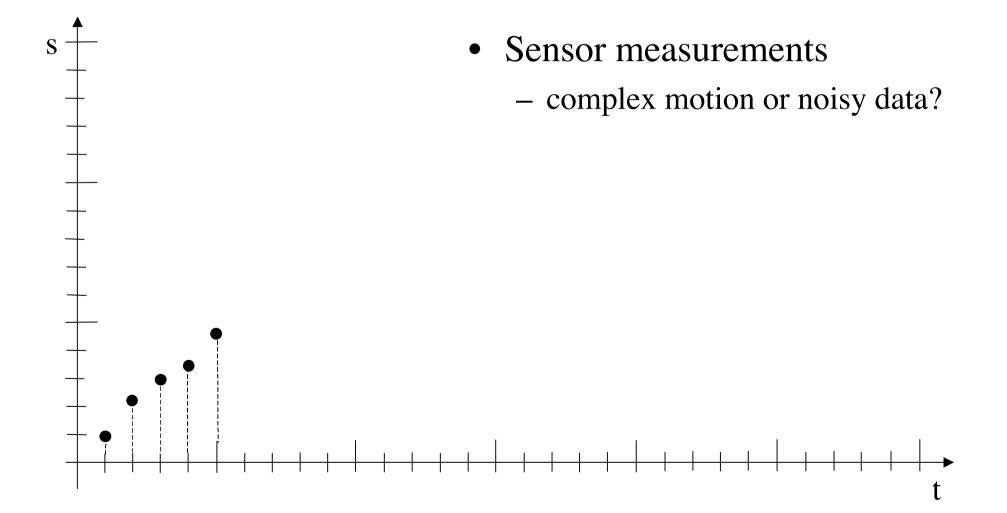
#### Outline

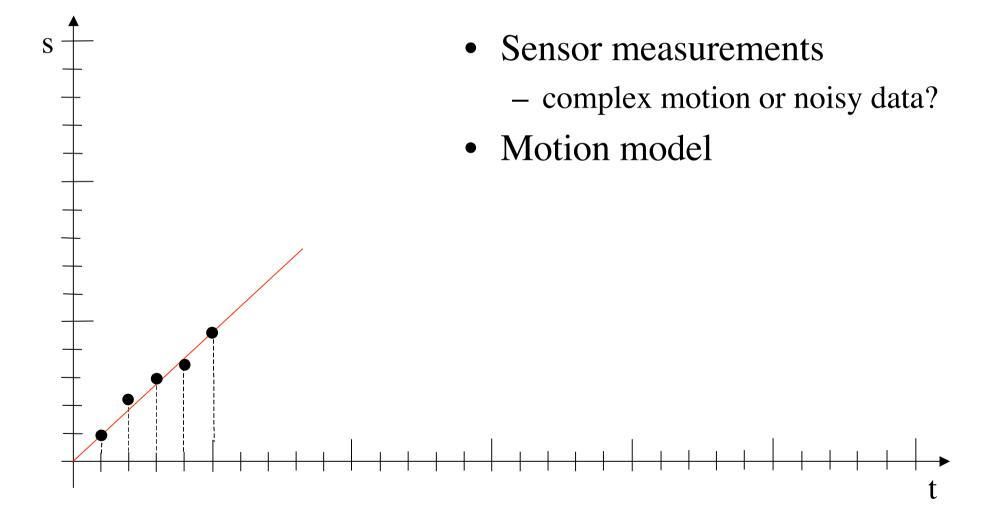
- Motivation
- Discrete Kalman Filter
  - Modeled Process
  - Computing Model Parameters
  - Algorithm
- Extended Kalman Filter
- Kalman Filter for Sensor Fusion

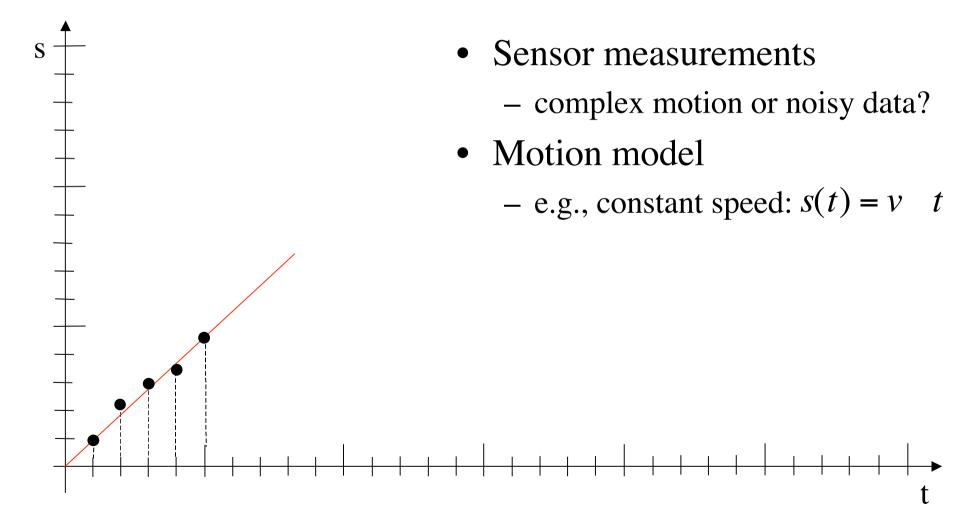
#### Literature

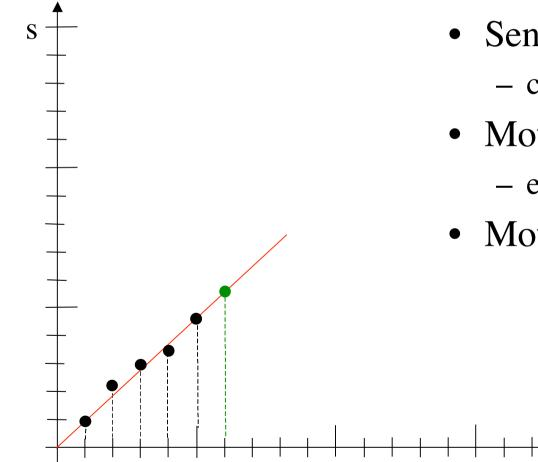
- G. Welch and G. Bishop, "An Introduction to the Kalman Filter", SIGGRPAPH 2001 Course 8.
- http://www.cs.unc.edu/~welch/kalman
- A. Gelb (editor), "Applied Optimal Estimation"



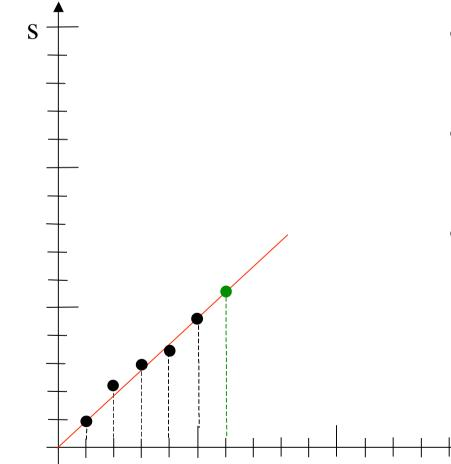






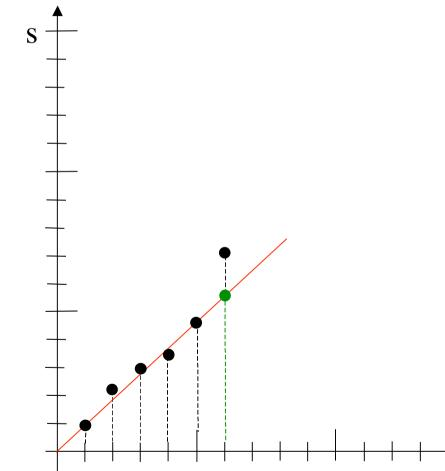


- Sensor measurements
  - complex motion or noisy data?
- Motion model
  - e.g., constant speed: s(t) = v t
- Motion prediction

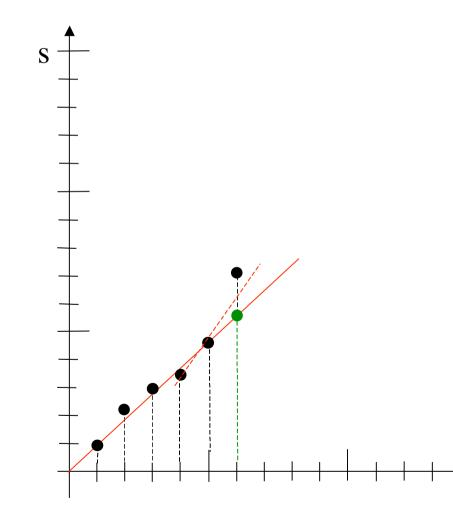


- Sensor measurements
  - complex motion or noisy data?
- Motion model
  - e.g., constant speed: s(t) = v t
- Motion prediction

$$- s(t + \Delta t) = s(t) + v \quad \Delta t$$




- Sensor measurements
  - complex motion or noisy data?
- Motion model
  - e.g., constant speed: s(t) = v t
- Motion prediction
  - $s(t + \Delta t) = s(t) + v \quad \Delta t$
- New measurement



- Sensor measurements
  - complex motion or noisy data?
- Motion model
  - e.g., constant speed: s(t) = v t
- Motion prediction
  - $s(t + \Delta t) = s(t) + v \quad \Delta t$
- New measurement
  - update model "to some extent"

#### Rudolf Emil Kalman

- Born in Budapest, 1930
- B.S., M.S from MIT
- Ph.D. from Columbia U.
- Professor at Stanford U. and U. Florida
- Many awards



• Seminal paper: "A new Approach to Linear Filtering and Prediction Problems", Transactions ASME, 1960.

#### Kalman Filter

#### **Optimal data processing algorithm**

- Major use: **filter out noise** of measurement data (but can also be applied to other fields, e.g. Sensor Fusion)
- Result: Computes an optimal estimation of the **state** of an observed **system** based on measurements

#### • Iterative

- **Optimal**: incorporates all information (i.e. measurement data) that can be provided to it
- Does not need to keep all previous measurement data in **storage**!

- System state vector  $\mathbf{x}_{\mathbf{k}}$  at time step k
  - -1 x n vector
  - process noise  $\mathbf{w}_{\mathbf{k}}$  with  $p(\mathbf{w}) \sim N(0,Q)$  and n x n covariance matrix Q (often assumed to be constant)

- System state vector  $\mathbf{x}_{\mathbf{k}}$  at time step k
  - -1 x n vector
  - process noise  $\mathbf{w}_{\mathbf{k}}$  with  $p(\mathbf{w}) \sim N(0, \mathbf{Q})$  and n x n covariance matrix Q (often assumed to be constant)
- State transition matrix A
  - n x n matrix
  - often assumed to be constant

- System state vector  $\mathbf{x}_{\mathbf{k}}$  at time step k
  - 1 x n vector
  - process noise  $\mathbf{w}_{\mathbf{k}}$  with  $p(\mathbf{w}) \sim N(0,Q)$  and n x n covariance matrix Q (often assumed to be constant)
- State transition matrix A
  - n x n matrix
  - often assumed to be constant
- Control input vector  $\mathbf{u}_{\mathbf{k}}$  (optional)
  - $-1 \times 1$  vector
  - n x l matrix B

- System state vector  $\mathbf{x}_{\mathbf{k}}$  at time step k
  - 1 x n vector
  - process noise  $\mathbf{w}_{\mathbf{k}}$  with  $p(\mathbf{w}) \sim N(0,Q)$  and n x n covariance matrix Q (often assumed to be constant)
- State transition matrix A
  - n x n matrix
  - often assumed to be constant
- Control input vector  $\mathbf{u}_{\mathbf{k}}$  (optional)
  - $-1 \times 1$  vector
  - n x l matrix B
- Incremental state change:  $\mathbf{x}_{k} = A\mathbf{x}_{k-1} + B\mathbf{u}_{k} + \mathbf{w}_{k-1}$

- Measurement vector  $\mathbf{z}_{\mathbf{k}}$ 
  - 1 x m vector
  - measurement noise  $v_k$  with  $p(v) \sim N(0,R)$  and m x m covariance matrix R (often assumed to be constant)

- Measurement vector  $\mathbf{z}_{\mathbf{k}}$ 
  - 1 x m vector
  - measurement noise  $v_k$  with  $p(v) \sim N(0,R)$  and m x m covariance matrix R (often assumed to be constant)
- Measurement prediction matrix H
  - m x n matrix
  - often assumed to be constant

- Measurement vector  $\mathbf{z}_{\mathbf{k}}$ 
  - 1 x m vector
  - measurement noise  $v_k$  with  $p(v) \sim N(0,R)$  and m x m covariance matrix R (often assumed to be constant)
- Measurement prediction matrix H
  - m x n matrix
  - often assumed to be constant
- Measurement prediction:  $\mathbf{z}_{\mathbf{I}}$

$$\mathbf{Z}_{\mathbf{k}} = \mathbf{H}\mathbf{X}_{\mathbf{k}} + \mathbf{V}_{\mathbf{k}}$$

• Procedure:

– use best estimate  $\hat{\mathbf{x}}_{k-1}$  of state  $\mathbf{x}_{k-1}$  at time step k-1

- Procedure:
  - use best estimate  $\hat{\mathbf{x}}_{k-1}$  of state  $\mathbf{x}_{k-1}$  at time step k-1
  - predict state  $\hat{\mathbf{x}}_{\mathbf{k}}^{-}$  at time step k ("a priori state estimate")

# Discrete Kalman Filter

- Computing Model Parameters -
- Procedure:
  - use best estimate  $\hat{\mathbf{x}}_{k-1}$  of state  $\mathbf{x}_{k-1}$  at time step k-1
  - predict state  $\hat{\mathbf{x}}_{\mathbf{k}}^{-}$  at time step k ("a priori state estimate")
  - obtain real measurement  $\mathbf{z}_{\mathbf{k}}$

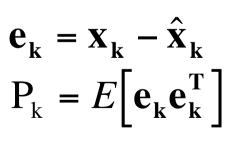
# Discrete Kalman Filter

- Computing Model Parameters -
- Procedure:
  - use best estimate  $\hat{\mathbf{x}}_{k-1}$  of state  $\mathbf{x}_{k-1}$  at time step k-1
  - predict state  $\hat{\mathbf{x}}_{\mathbf{k}}^{-}$  at time step k ("a priori state estimate")
  - obtain real measurement  $\mathbf{z}_{\mathbf{k}}$
  - compute state update  $\hat{\mathbf{x}}_{\mathbf{k}}$  at time step k ("a posteriori state estimate") using gain matrix K

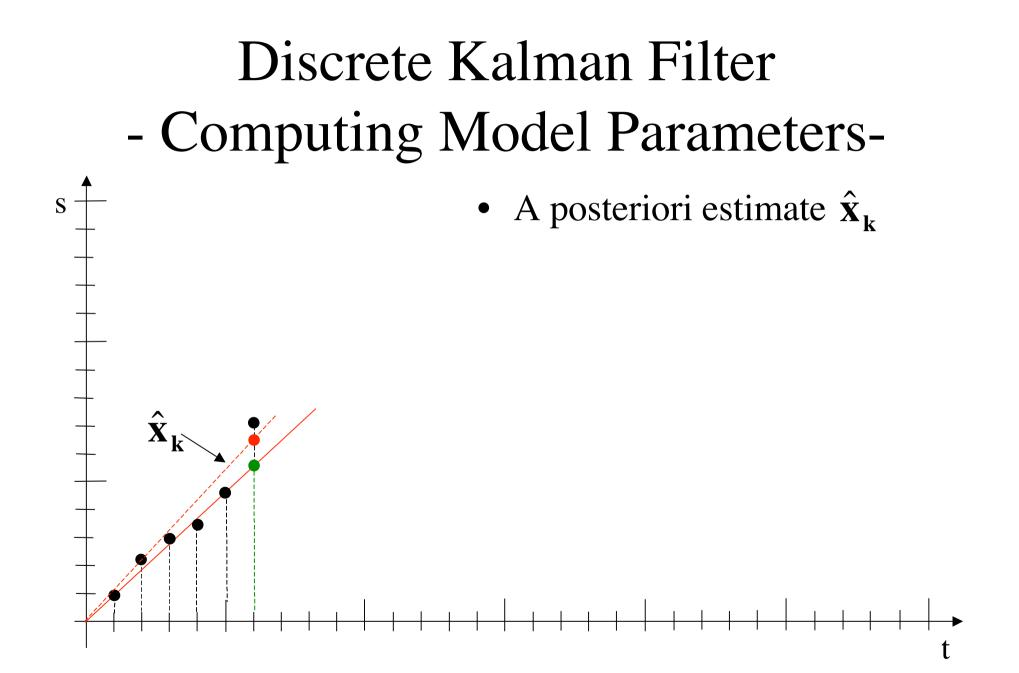
$$\hat{\mathbf{x}}_{\mathbf{k}} = \hat{\mathbf{x}}_{\mathbf{k}}^{-} + \mathbf{K}(\mathbf{z}_{\mathbf{k}} - H\hat{\mathbf{x}}_{\mathbf{k}}^{-})$$

- A priori state estimate
- A priori estimate error
- A priori estimate covariance
- $\hat{\mathbf{x}}_{\mathbf{k}}^{-} = \mathbf{x}_{\mathbf{k}} \hat{\mathbf{x}}_{\mathbf{k}}^{-}$  $\mathbf{P}_{\mathbf{k}}^{-} = E\left[\mathbf{e}_{\mathbf{k}}^{-}\mathbf{e}_{\mathbf{k}}^{-}\right]$

- A posteriori state estimate
- A posteriori estimate error
- A posteriori estimate covariance  $P_k = E[\mathbf{e}_k \mathbf{e}_k^T]$




 $\hat{\mathbf{X}}_{\mathbf{k}}$ 



S

- A posteriori estimate  $\hat{\mathbf{x}}_{\mathbf{k}}$  is
- linear combination of

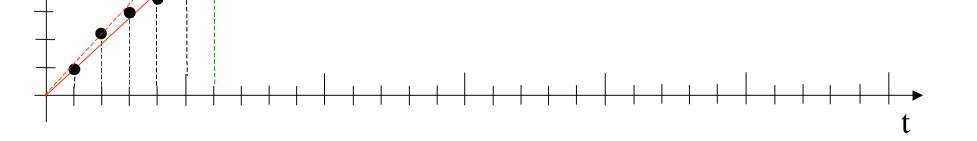


S

Â.

←H

- A posteriori estimate  $\hat{\mathbf{x}}_{\mathbf{k}}$  is
- linear combination of
- difference between
- measurement  $\mathbf{Z}_{\mathbf{k}}$  and
- measurement prediction  $H\hat{\mathbf{x}}_{\mathbf{k}}^{-}$



S

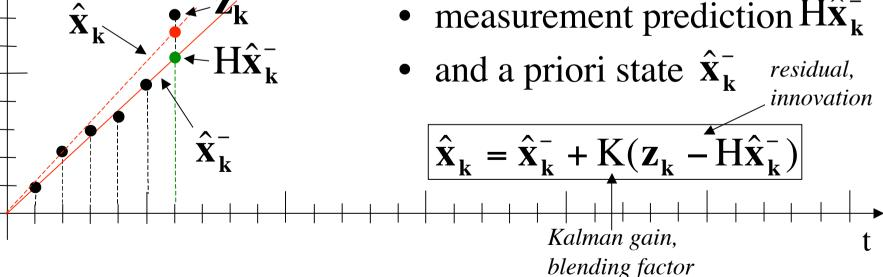
 $\hat{\mathbf{X}}_{\mathbf{k}}$ 

- A posteriori estimate  $\hat{\mathbf{x}}_{\mathbf{k}}$  is
- linear combination of
- difference between
- measurement  $\mathbf{Z}_{\mathbf{k}}$  and
- measurement prediction  $H\hat{\mathbf{x}}_{\mathbf{k}}^{-}$
- and a priori state  $\hat{\mathbf{x}}_{\mathbf{k}}^{-}$

$$\hat{\mathbf{x}}_{k} = \hat{\mathbf{x}}_{k}^{-} + K(\mathbf{z}_{k} - H\hat{\mathbf{x}}_{k}^{-})$$

S

- A posteriori estimate  $\hat{\mathbf{x}}_{\mathbf{k}}$  is
- linear combination of
- difference between
- measurement  $\mathbf{Z}_{\mathbf{k}}$  and
- measurement prediction  $H\hat{\mathbf{x}}_{\mathbf{k}}^{-}$



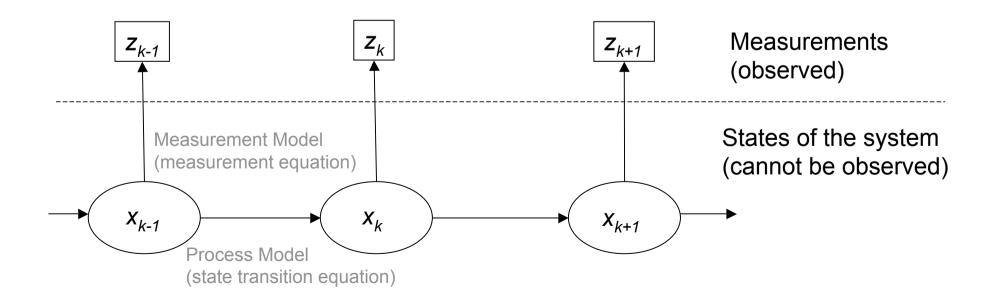
Kalman gain

$$\mathbf{K} = \frac{\mathbf{P}_{k}^{-}\mathbf{H}^{\mathrm{T}}}{\mathbf{H}\mathbf{P}_{k}^{-}\mathbf{H}^{\mathrm{T}} + \mathbf{R}}$$

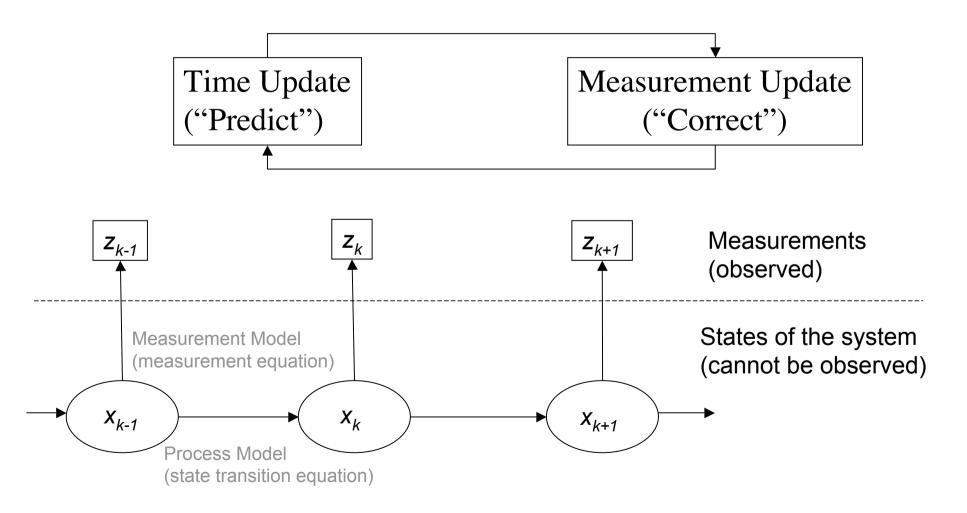
$$\hat{\mathbf{x}}_{k} = \hat{\mathbf{x}}_{k}^{-} + \mathbf{K}(\mathbf{z}_{k} - \mathbf{H}\hat{\mathbf{x}}_{k}^{-})$$

- n x m matrix
- minimizes the a posteriori error covariance equation  $P_k = E[e_k e_k^T]$
- residual, when R small
- a priori estimate, when  $P_k^-$  small


## Discrete Kalman Filter - Algorithm -



## Discrete Kalman Filter - Algorithm -



## Discrete Kalman Filter - Algorithm -



- Time update: "predict"  $\hat{\mathbf{x}}_{k}^{-} = A\hat{\mathbf{x}}_{k-1} + B\mathbf{u}_{k}$   $P_{k}^{-} = AP_{k-1}A^{T} + Q$
- Measurement update:  $\begin{aligned} \mathbf{K}_{k} &= \mathbf{P}_{k}^{-}\mathbf{H}^{\mathrm{T}}(\mathbf{H}\mathbf{P}_{k}^{-}\mathbf{H}^{\mathrm{T}} + \mathbf{R})^{-1} \\ \hat{\mathbf{x}}_{k} &= \hat{\mathbf{x}}_{k}^{-} + \mathbf{K}_{k}(\mathbf{z}_{k} \mathbf{H}\hat{\mathbf{x}}_{k}^{-}) \end{aligned}$

$$P_k = (I - K_k H) P_k^{-}$$

#### Extended Kalman Filter (EKF)

- Non-linear process model
- Non-linear measurement model
- Linearize estimation around the current estimate using partial derivatives of the process and measurement functions
- Fundamental flaw: distributions (densities) of random variables are no longer normal
- EKF "ad hoc" state estimator that approximates optimality of Bayes' rule by linearizations

#### How to use a Kalman Filter

- Find a state representation
- Find a process model
- Find a measurement model

There are many ways to apply a Kalman Filter, i.e. it depends on the chosen models!

## Kalman Filter for Sensor Fusion SCAAT (Welch and Bishop)

• State x: pose and derivatives

$$\vec{x}(t) = (x, y, z, \alpha, \beta, \gamma, \dot{x}, \dot{y}, \dot{z}, \dot{\alpha}, \dot{\beta}, \dot{\gamma})$$

• Process model:

$$\vec{x}(t) = A(\delta t)\vec{x}(t - \delta t) + \vec{w}(\delta t)$$

• State transition via A:

$$y(t) = y(t - \delta t) + \dot{y}(t)\delta t;$$
$$\dot{y}(t) = \dot{y}(t - \delta t);$$

• System noise:

$$\vec{w}_i(t) \rightarrow N(0, Q_i(t))$$

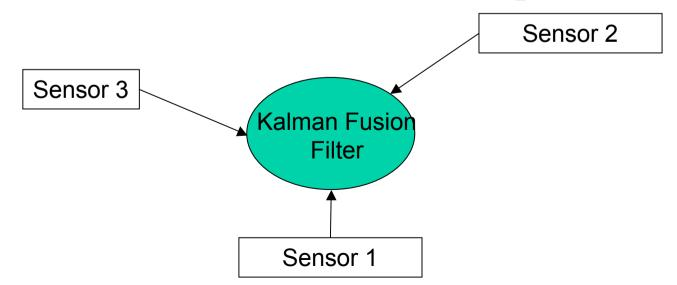
## Kalman Filter for Sensor Fusion SCAAT (Welch and Bischop)

- Individual sensor model for sensor i $\vec{z}_i(t) = h_i(\vec{x}(t), \vec{b}(t), \vec{c}(t)) + \vec{v}_i(t)$
- Measurement function  $h_i$  (with Jacobian  $H_i$ )  $H_i(\hat{x}(t), b(t), c(t))[k, l] = \frac{\partial}{\partial \vec{x}[l]} h_i(\vec{x}(t), \vec{b}(t), \vec{c}(t))[k]$
- Measurement noise

 $\vec{v}_i(t) \rightarrow N(0, R_i(t))$ 

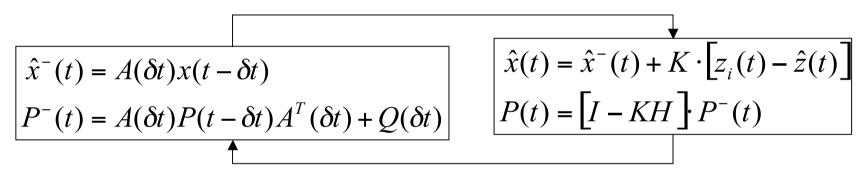
## Kalman Filter for Sensor Fusion SCAAT (Welch and Bishop)

- "Single constraint at a time"
- Asynchronous algorithm
- Each time a new measurement z becomes available, a new estimate x is computed



## Kalman Filter for Sensor Fusion SCAAT (Welch and Bishop)

Algorithm:



1. Predict

2. Correct

$$K = \frac{P^{-}(t)H^{T}}{HP^{-}(t)H^{T} + R_{i}(t)}$$
$$\hat{z}(t) = h_{i}(\hat{x}^{-}(t), b(t), c(t))$$
$$H = H_{i}(\hat{x}^{-}(t), b(t), c(t))$$

Kalman Gain

Predicted measurement i

Corresponding Jacobian