## Augmented Reality II - User Interfaces for AR -

Gudrun Klinker July 13, 2004

## User Interaction for Mobile AR Users

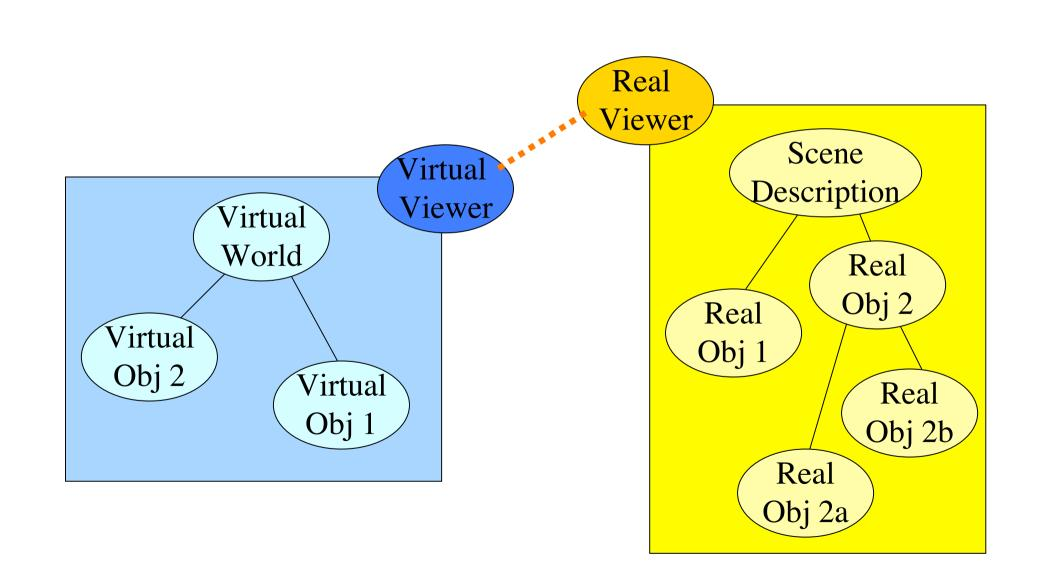
- Eye position and orientation
- 2D widgets inside the 3D world
- (Wearable devices)
- (Multimedia / multimodal input)
- Tangible interfaces

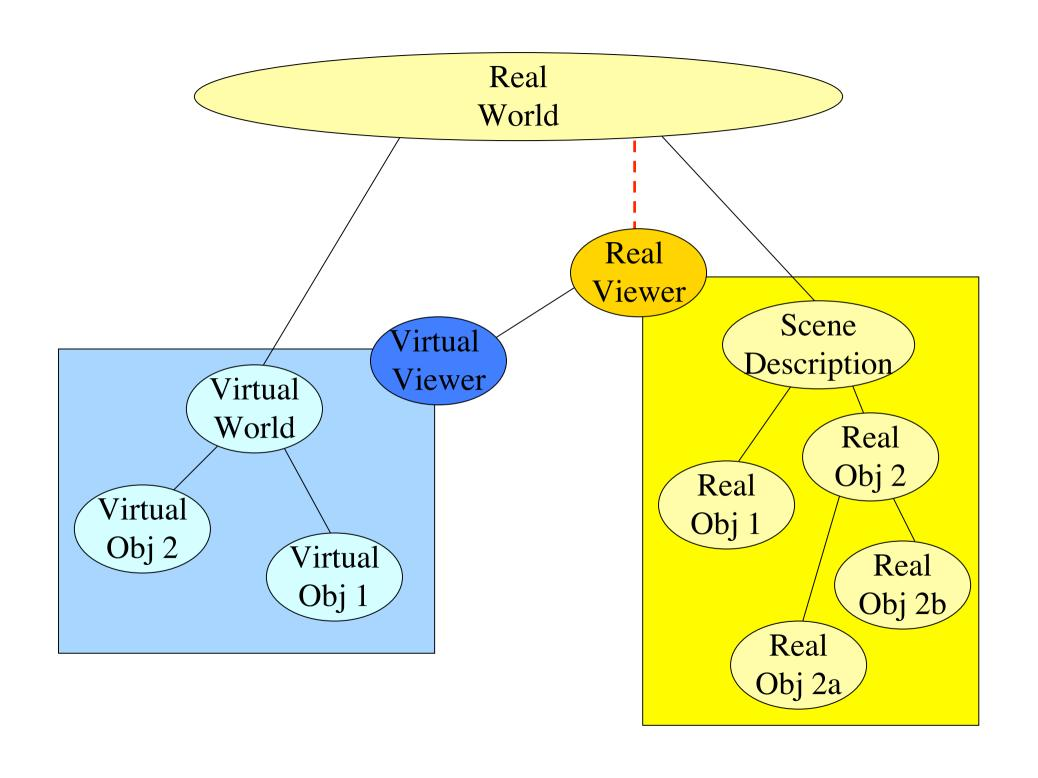
#### Literature

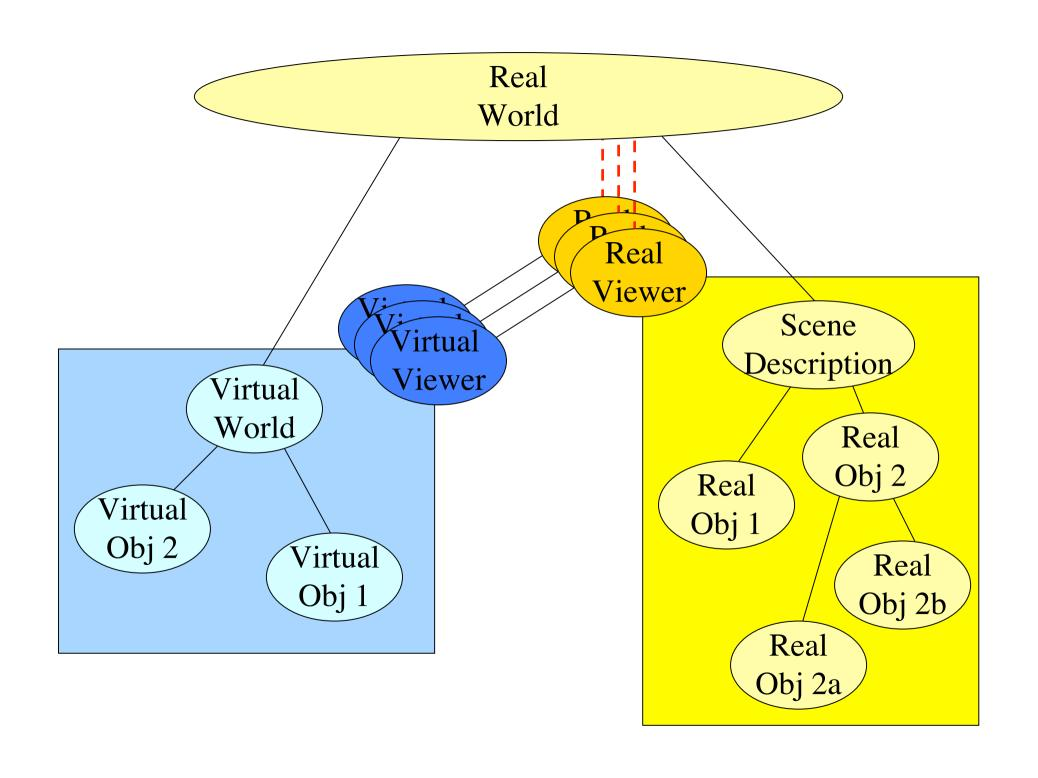
- S. Feiner, B. MacIntyre, M. Haupt, and E. Solomon, "Windows on the World: 2D Windows for a 3D Augmented Reality", UIST'93
- Tangible Bits (Ishii et al, MIT Media Lab)
  - http://tangible.media.mit.edu/projects/Tangible\_Bits/ projects.htm
  - http://www.acm.org/sigchi/chi97/proceedings/paper/ hi.htm

### Eye Position and Orientation

- Primary level of immersion
- Apparently stationary objects within a real environment
- Isometric transformation: real <--> virtual viewpoint








## 2D Widgets Inside The 3D World Feiner et al: Windows on the World'93


- Goal: Provide full X functionality on a head-tracked, see-through head-mounted display.
- HMD: Private Eye (720x280, red)
- Tracking: head, hand, body, objects
  - Ultrasound (Logitech: Red Baron)
  - Electro-magnetic (Ascension Technology: Flock of Birds)
- Hemispheric display space
  - X bitmap mapped onto a sphere about the user
  - right-left rotations (pitch)
  - up-down rotations (yaw)



## 2D Widgets Inside The 3D World Feiner et al: Windows on the World'93

- Window positions
  - surround-fixed (constant position relative to the user body)
  - display-fixed (constant position on the screen)
  - world-fixed (constant position in the real world)
- Interaction devices
  - mouse, keyboard, 3D tracker at the user's hand
- Demo: hypermedia application
  - make links between arbitrary X windows
  - attach windows to object and locations
  - display-fixed control panel
  - various further windows (xeyes, weather map, xpostit, xload, ...)



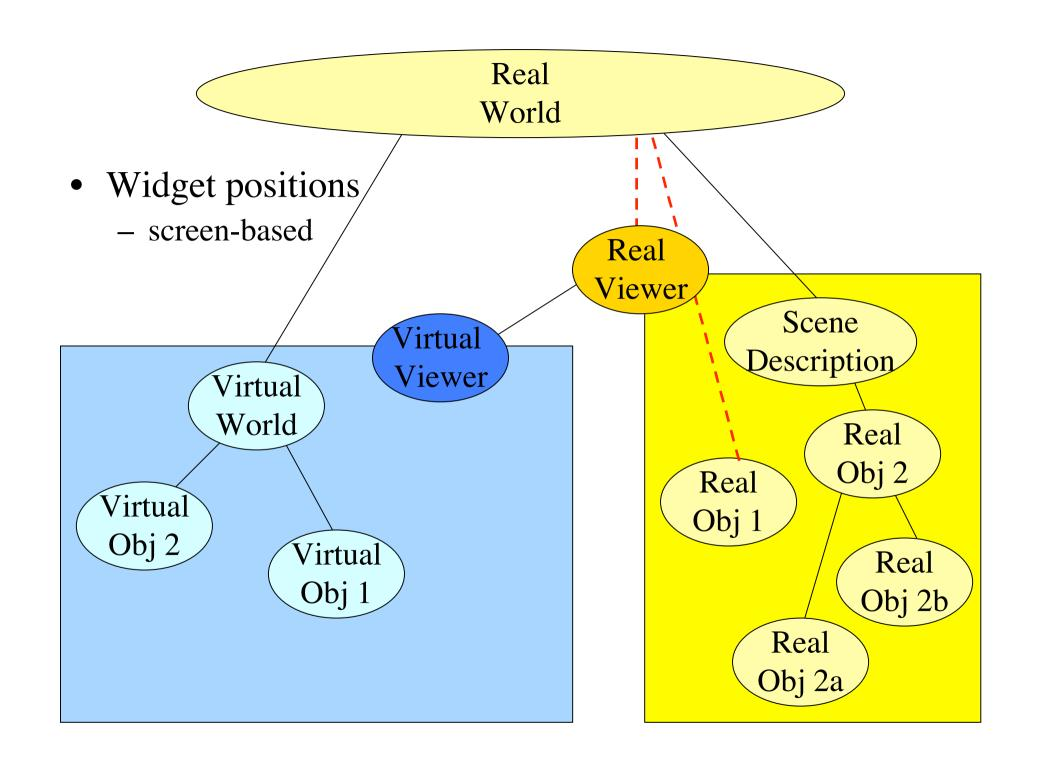


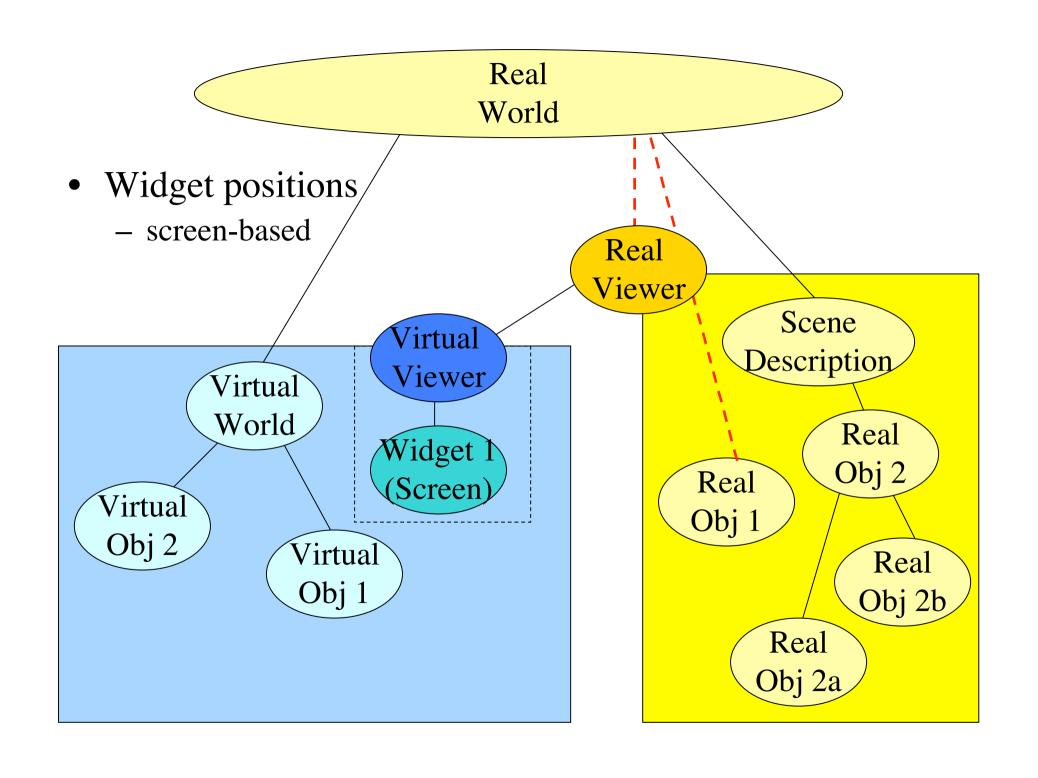


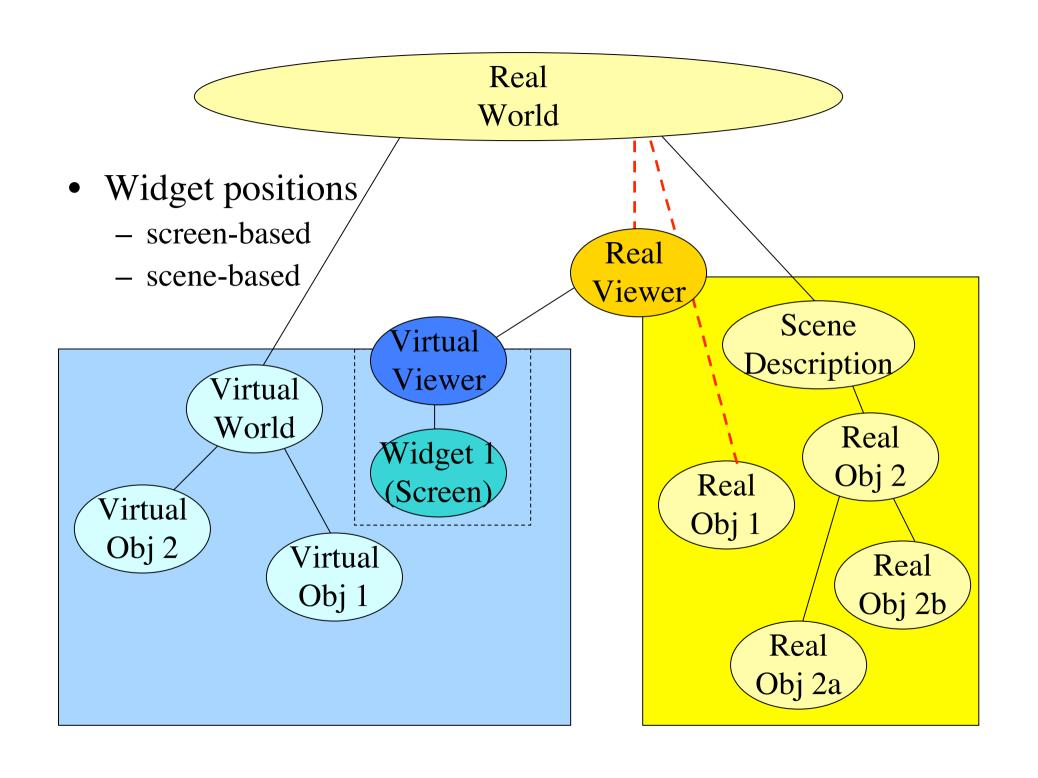


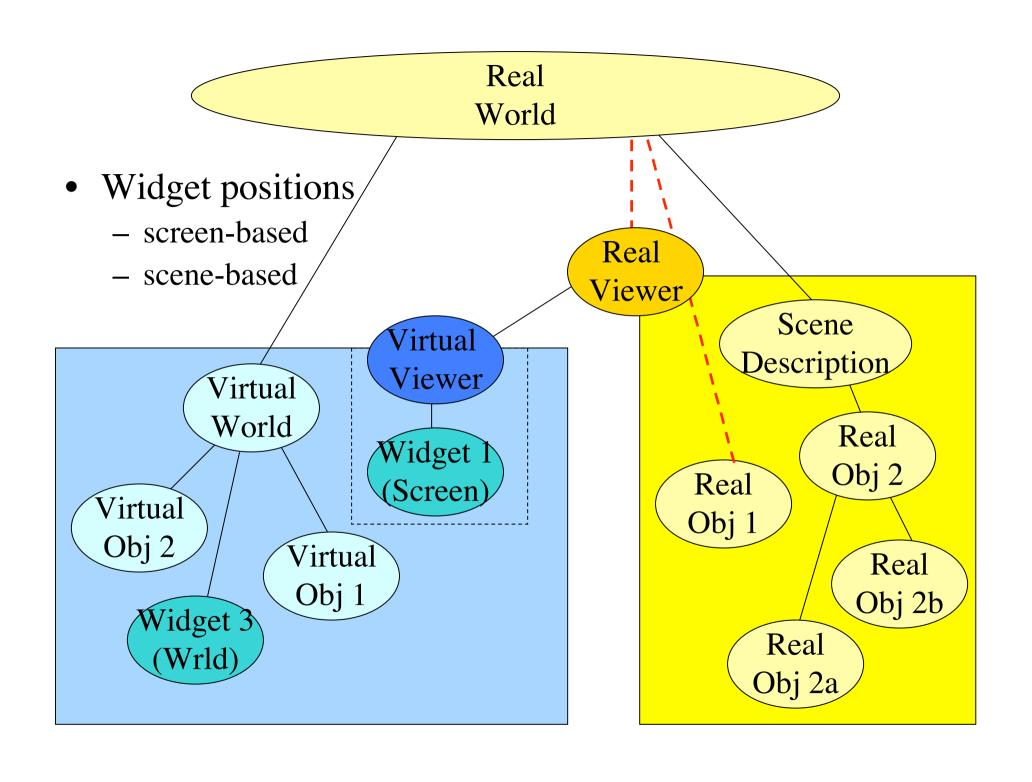
## 2D Widgets Inside The 3D World

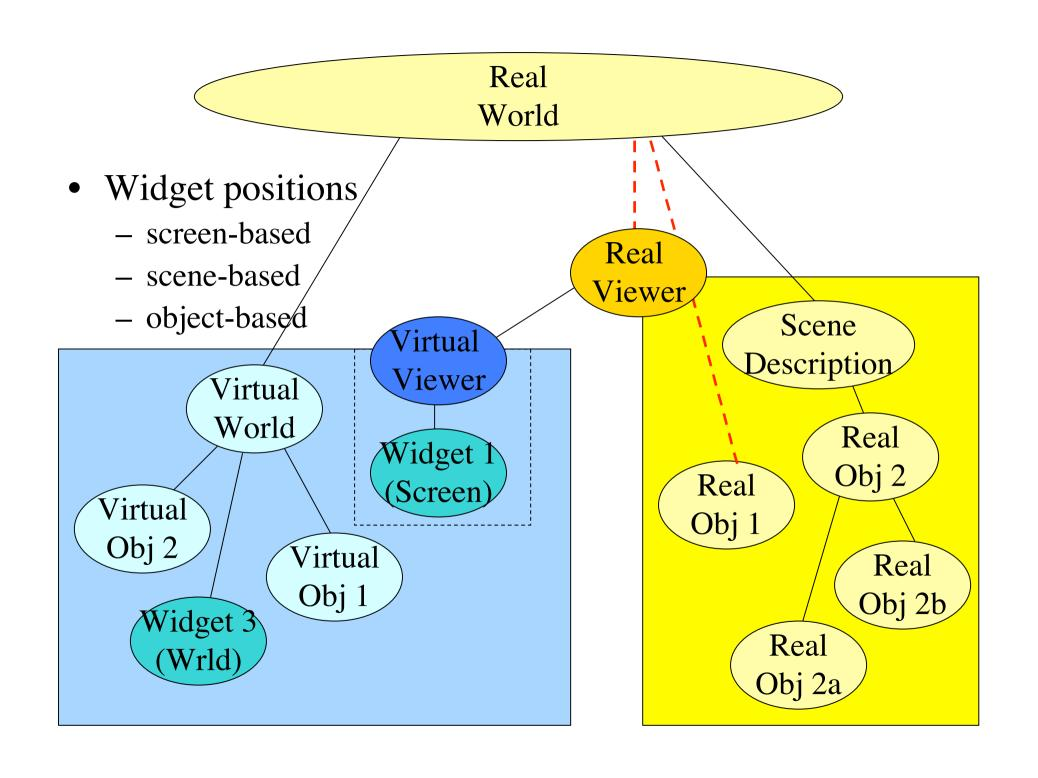
- Widget positions
  - screen-based
  - scene-based
  - object-based

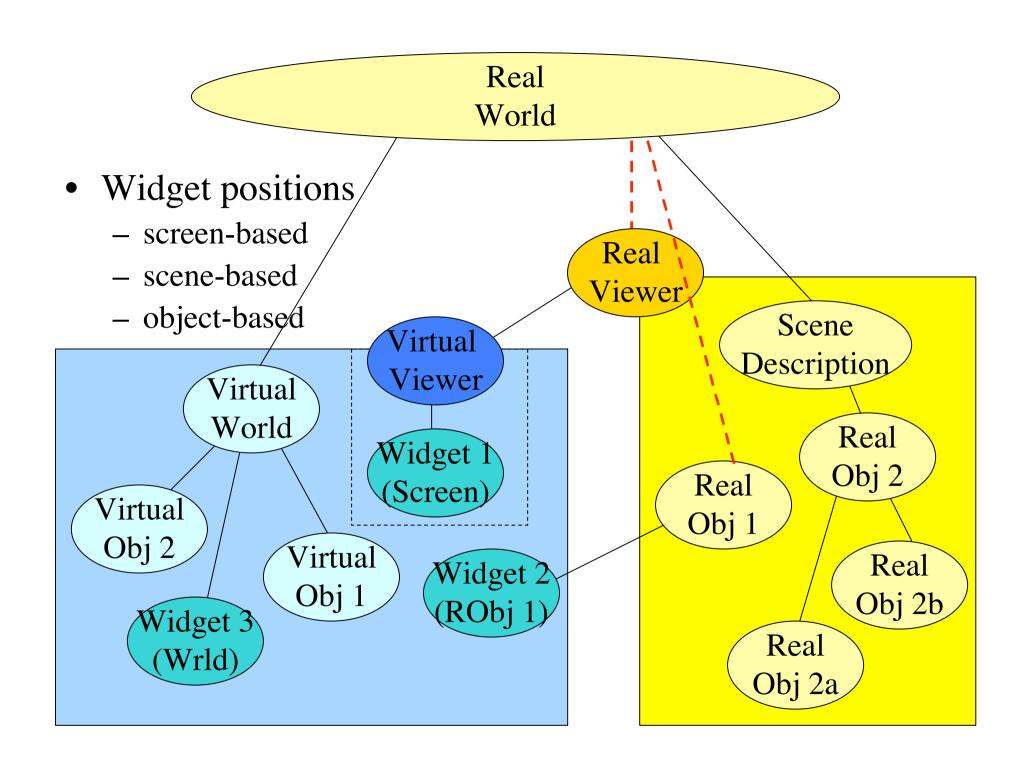















### Wearable Devices



- wireless mouse
- space mouse
- wearable keyboard
- tablet PC (touch pad)
- microphone
- special dial
- optical reader
- RF-ID-Tag










## Intelligent Devices

Surveying tools





• Intelligent welding gun



## Tangible User Interfaces Literature

- Tangible Bits (Ishii et al, MIT Media Lab)
  - http://tangible.media.mit.edu/projects/Tangible\_Bits/ projects.htm
  - http://www.acm.org/sigchi/chi97/proceedings/paper/ hi.htm
- Magic Book (Billinghurst et al, HIT-Lab)
  - http://www.hitl.washington.edu/magicbook/
- KidsRoom ()
  - http://www-white.media.mit.edu/vismod/demos/ kidsroom/kidsroom.html

# Tangible Interfaces (Ishii, Ullmer, Underkoffler et al.)

#### • Tangible Bits

- grasp & manipulate bits
- bits vs. atoms: coupling bits with everyday physical objects
- background vs. foreground information: ambient display media (light, sound, airflow, water movement, ...)

#### • Motivation:

- variety of specialized physical artifacts in museums to
  - measure passage of time
  - predict movement of planets
  - draw geometric shapes
  - compute

### Tangible Interfaces

- Key concepts / goals
  - Interactive surfaces:
     Transformation of each real surface into an active interface between the physical and virtual worlds.
  - Coupling of bits with graspable physical objects:
     Seamless coupling of everyday graspable objects with digital information.
  - Ambient media for background awareness:
     Use of ambient media with cyberspace at the periphery of human perception.

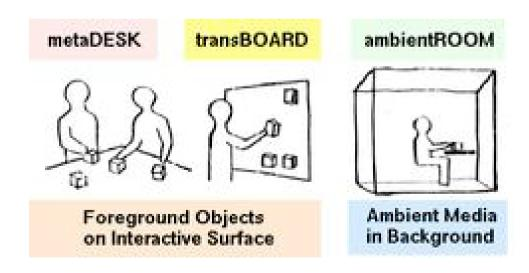
#### Bits and Atoms

- Combination between physical environment and cyberspace
  - 1981: Xerox Star Workstation first generation of GUI, desktop metaphor, bitmapped screen, mouse, windows, icons, ...
  - 1991: Ubiquitous Computing (Weiser)
  - Tangible User Interfaces

     a means to truly make computing ubiquitous
     and invisible

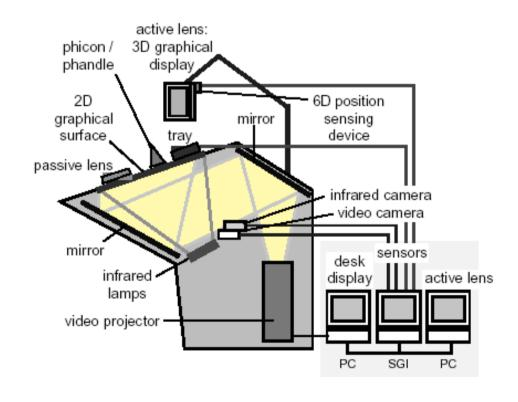
### Research Platforms

- metaDesk
- transBoard
- ambientRoom




## metaDESK (Ishii and Ullmer)

- nearly horizontal back-projected graphical surface
- trackers:
  - magnetic (FOB)
  - optical (infrared)
  - electrical register tags (LEGO Dacta)
- arm mount of jeweler's magnifying glass
- Intel Pentium Pro,
   SGI Indigo




#### passiveLENS

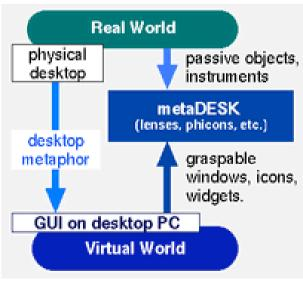
#### activeLENS



#### metaDesk



- Tangible User Interfaces
  - activeLENS
  - passiveLENS
  - phicons
  - instruments

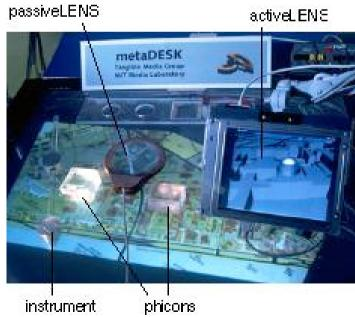


# Tangible Geospace on metaDESK










# Luminous Room (Ishii and Underkoffler)

- Interior architectural space whose surfaces have been made capable both of displaying visual information and of performaing vidual capture
- Pairing of optical input and output

## Illuminating Light

#### • Phicons:


- Laser
- Mirror
- Lens
- Beamsplitter
- Recording film



### Illuminating Light

- Domain knowledge concerning holography
- Ancillary information:
  - Length of optical paths

Reflection angles



#### Chess & Bottle


- Phicon: chessboard w. animated pieces
- Digital artifacts: images, numbers, text, regions of live video
- Physical container: vase, bottle






## Seep


• Physical objects as obstacles in a computationals simulation of fluid flow.



## Urp

- Direct manipulation of basic objects
- Phicons: buildings
- Tools:
  - Hour hand
  - Measuring tool
  - Material tool
  - Wind tool









## Distributed Illuminating Light

- Two tables with one contiguous space
- Two tables with replicated spaces



## Magic Book (Billinghurst et al)





# The KidsRoom (MIT Media Lab)





http://wwwwhite.media.mit.edu/vismod/demos/kidsroom/kids
room.html

### Multimedia / Multimodal Input

- Goal 1: No more WIMPS (windows-icons-menus-pointing)
- Multiple input modalities:
  - Speech
  - Pen
  - Lip movements
  - Gaze
  - Gesture (hands, body)
- Different Environments
  - Noisy
  - Quiet
- <u>Goal 2</u>: Reduce recognition uncertainty by fusing two or more information sources
- "Put that there" [R. Bolt, 1980]

## Multimedia / Multimodal Input

#### • Current strategies / research activities:

- Increase the number of input modes interpreted within the multimodal system.
- Combine input modes the represent semantically-rich information sources.
- Increase the heterogeneity of the input modes combined within the multimodal system.
- Integrate maximally complementary input modes.
- Develop multimodal processing techniques that retain information.
- Apply multimodal system design to brief information segments for which robust recognition is known to be unreliable.
- Apply multimodal system design to challenging user groups and usage environments for which robust recognition is known to be unreliable.