

3D Computer Vision II

Reminder Camera Models

Nassir Navab

based on a course given at UNC by Marc Pollefeys & the book "Multiple View Geometry" by Hartley & Zisserman

October 27, 2009

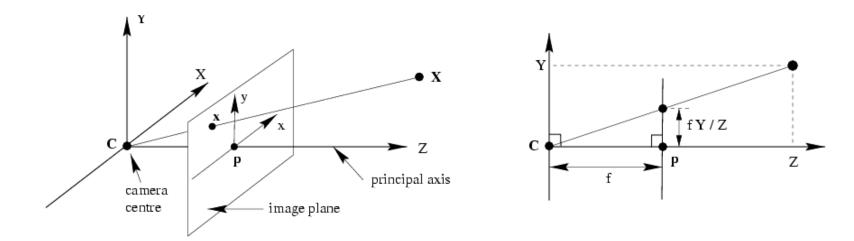


Outline – Camera Models

- Geometric Parameters of a Finite Camera
- Projective Camera Model
 - Camera Center, Principal Plane, Axis Plane, Principal Point, Principal Ray
 - Decomposition of Camera Matrix
- Cameras at Infinity
- Other Camera Models (Pushbroom and Line Cameras)



Pinhole Camera Model

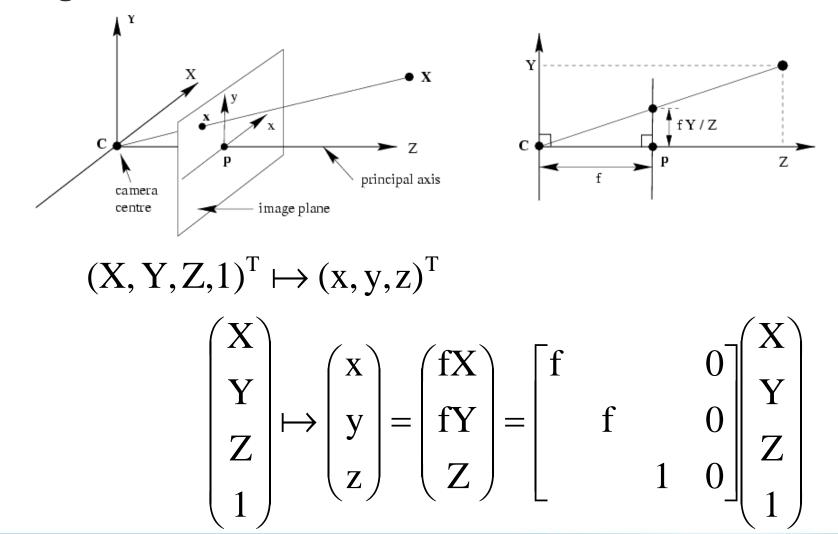


- Mapping between 3D world and 2D image $(X, Y, Z)^T \mapsto (x, y)^T$

- Central projection
- Models are described in matrices with particular properties

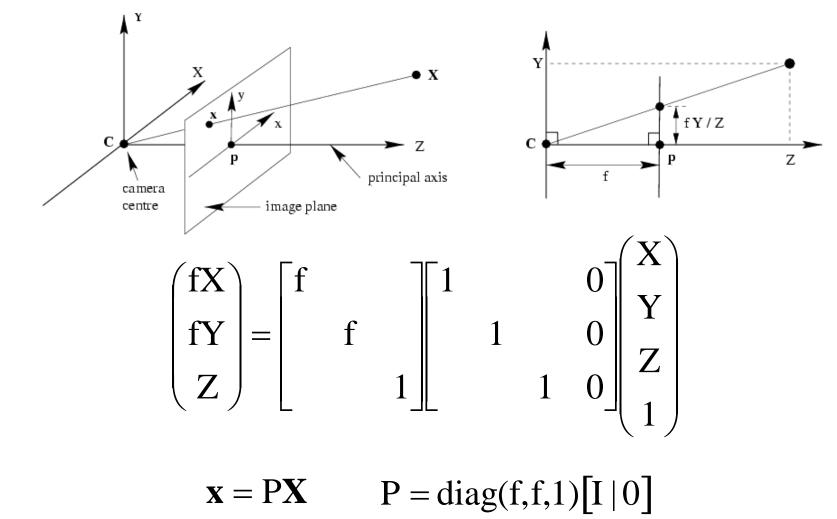


Homogeneous Coordinates



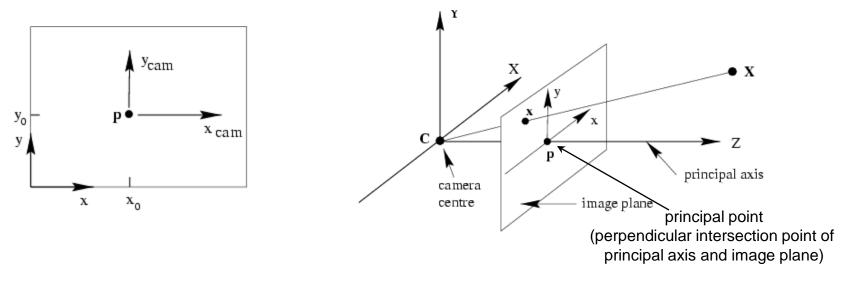


Central Projection





Principal Point Offset



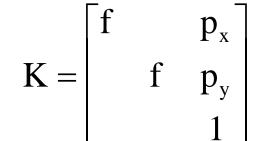
$$(X, Y, Z)^{T} \mapsto (fX/Z + p_x, fY/Z + p_y)^{T}$$

where $(p_x, p_y)^T$ are the coordinates of the principal point



Principal Point Offset

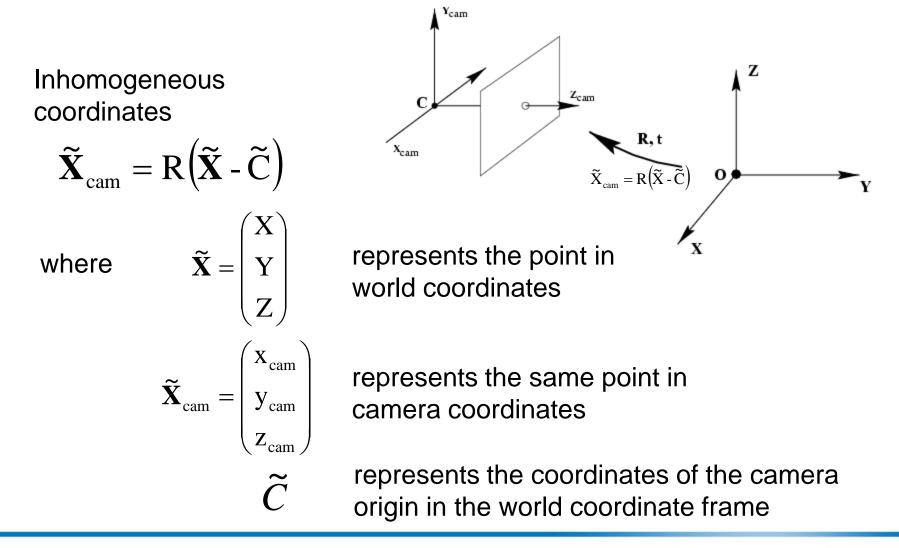
where



is called camera calibration matrix

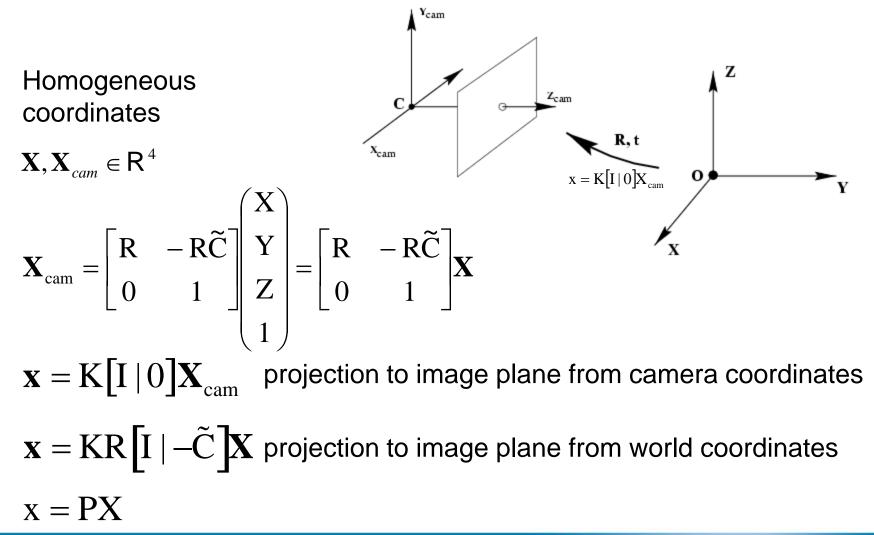


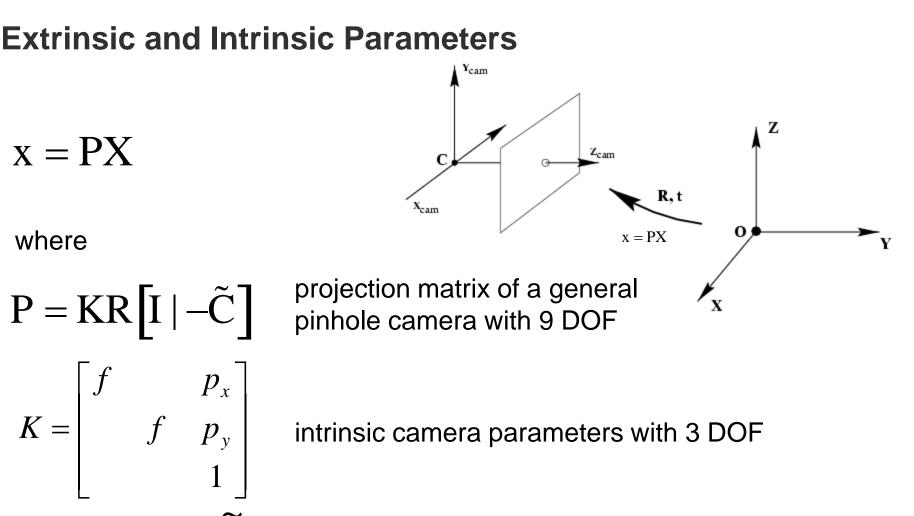
Camera Rotation and Translation





Camera Rotation and Translation

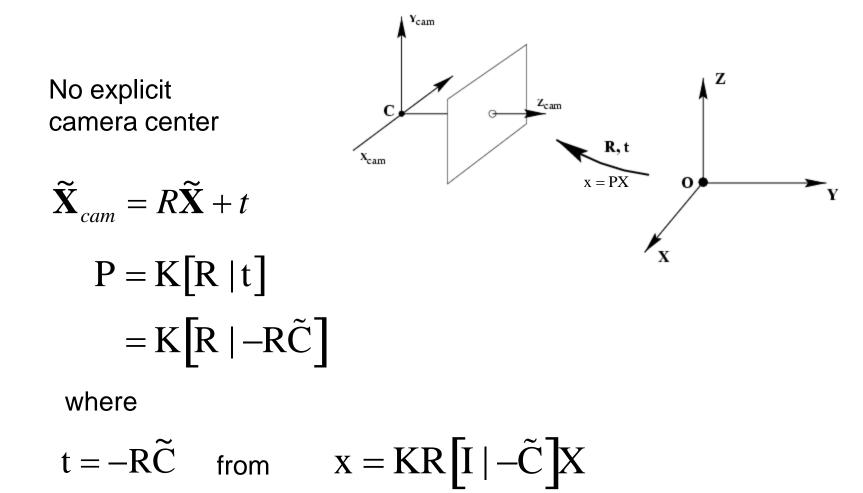




 R, \widetilde{C} extrinsic camera parameters with each 3 DOF (camera orientation and position in world coordinates)

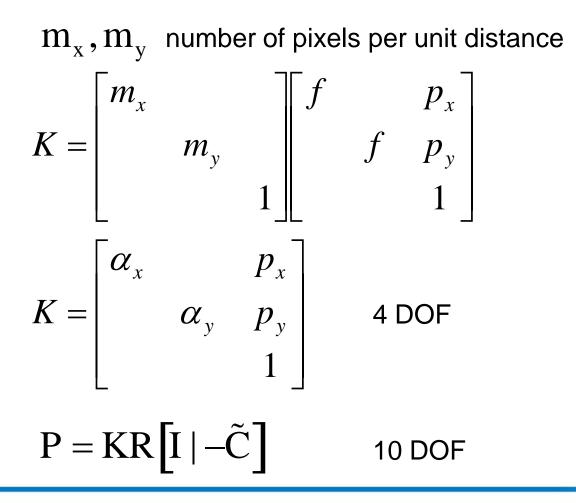


Camera Rotation and Translation






CCD Cameras – Non-Square Pixels









Skew Parameter

S skew parameter

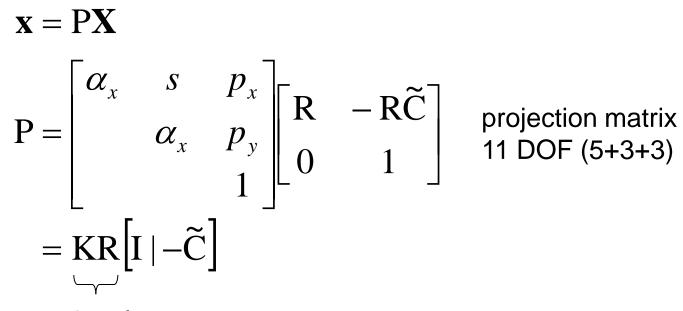
$$K = \begin{bmatrix} \alpha_x & s & p_x \\ & \alpha_y & p_y \\ & & 1 \end{bmatrix}$$
 5

5 DOF

 $P = KR \begin{bmatrix} I & | & -\tilde{C} \end{bmatrix}$ finite projective camera with 11 DOF



Finite Projective Camera – Summary



non-singular



Finite Projective Camera – Decomposition of P

non-singular 3x3 matrix (8 DOF)

$$P = KR[I | -\tilde{C}]$$
$$P = M[I | -\tilde{C}]$$

M = KR

decompose projection matrix P in K,R,C

$$\mathbf{P} = \begin{bmatrix} \mathbf{M} \mid \mathbf{p}_4 \end{bmatrix} \qquad \begin{bmatrix} \mathbf{K}, \mathbf{R} \end{bmatrix} = \underbrace{RQ}_{\checkmark} (\mathbf{M}) \qquad \widetilde{\mathbf{C}} = -\mathbf{M}^{-1} \mathbf{p}_4$$

RQ matrix
decomposition



Finite Projective Camera – Summary

$$\begin{split} P &= KR \Big[I \mid -\tilde{C} \Big] \\ &= M \Big[I \mid -\tilde{C} \Big] \end{split} \qquad \text{where} \quad P \in R^{3 \times 4} \end{split}$$

- Camera matrices P are identical with the set of homogeneous 3x4 matrices for which the left 3x3 sub-matrix is non-singular
- {finite cameras}={P| det M≠0} ={P| rank(M)=3}
- If rank(P)=3, but rank(M)<3, then camera at infinity
- if rank(P)<3 the matrix mapping will be a line or a point and not a plane (not a 2D image)



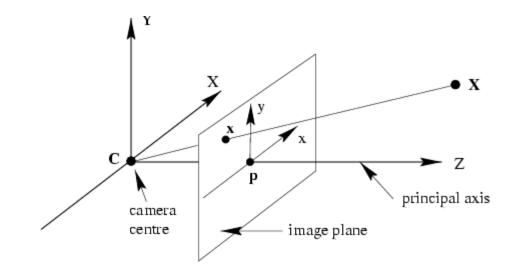
Outline – Camera Models

- Geometric Parameters of a Finite Camera
- Projective Camera Model
 - Camera Center, Principal Plane, Axis Plane, Principal Point, Principal Ray
 - Decomposition of Camera Matrix
- Cameras at Infinity
- Other Camera Models (Pushbroom and Line Cameras)



Camera Anatomy

- Camera center
- Column vectors
- Principal plane
- Axis plane
- Principal point
- Principal ray



Camera Center

$$PC = 0$$
 P has a 1D null-space

we will prove that the 4-vector C is the camera center

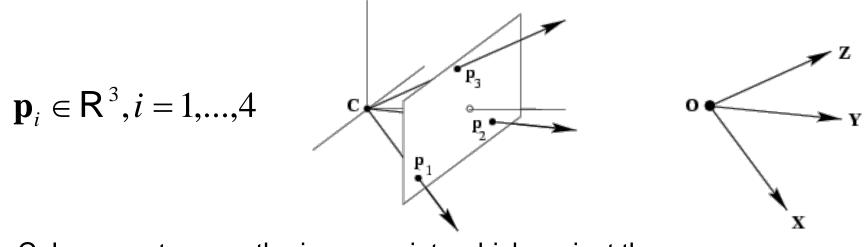
$$\begin{split} \mathbf{X}(\lambda) &= \lambda \mathbf{A} + (1 - \lambda) \mathbf{C} \quad \text{points on a line through A and C} \\ \mathbf{X} &= \mathbf{P} \mathbf{X} = \lambda \mathbf{P} \mathbf{A} + (1 - \lambda) \mathbf{P} \mathbf{C} = \lambda \mathbf{P} \mathbf{A} \quad \text{since} \quad \mathbf{P} \mathbf{C} = \mathbf{0} \end{split}$$

All 3D points on the line are mapped on the same 2D image point, and thus the line is a ray through the camera center

Finite cameras: $C = \begin{pmatrix} \widetilde{C} \\ 1 \end{pmatrix} = \begin{pmatrix} -M^{-1}\mathbf{p}_4 \\ 1 \end{pmatrix}$ Infinite cameras: $C = \begin{pmatrix} \mathbf{d} \\ 0 \end{pmatrix}, \mathbf{M}\mathbf{d} = 0$



Column Vectors



Column vectors are the image points which project the axis directions (X,Y,Z) and the origin

Example for the image of the y-axis

$$[\mathbf{p}_2] = [\mathbf{p}_1 \quad \mathbf{p}_2 \quad \mathbf{p}_3 \quad \mathbf{p}_4] [0 \quad 1 \quad 0 \quad 0]^T$$

 \boldsymbol{p}_4 is the image of the world origin



Row Vectors

$$\mathbf{p}^{i} \in \mathbf{R}^{4}, i = 1,...,3$$

Represent geometrically particular world planes.

$$\mathbf{P} = \begin{bmatrix} p_{11} & p_{12} & p_{13} & p_{14} \\ p_{21} & p_{22} & p_{23} & p_{24} \\ p_{31} & p_{32} & p_{33} & p_{34} \end{bmatrix} = \begin{bmatrix} \mathbf{p}^{1T} \\ \mathbf{p}^{2T} \\ \mathbf{p}^{3T} \end{bmatrix} \text{ row vectors}$$
$$= \begin{bmatrix} \mathbf{p}_1 & \mathbf{p}_2 & \mathbf{p}_3 & \mathbf{p}_4 \end{bmatrix} \text{ column vectors}$$



Row Vectors of the Projection Matrix

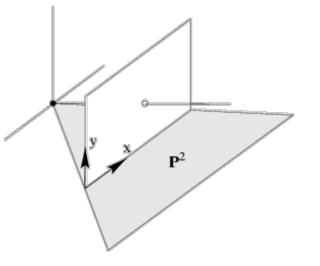
 P^1 is defined by the camera center and the line x=0 on the image.

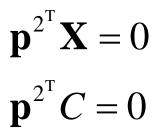
 P^2 is defined by the camera center and the line y=0 on the image.

Example P²

$$\begin{bmatrix} x \\ 0 \\ w \end{bmatrix} = \begin{bmatrix} \mathbf{p}^{1^{\mathsf{T}}} \\ \mathbf{p}^{2^{\mathsf{T}}} \\ \mathbf{p}^{3^{\mathsf{T}}} \end{bmatrix} \begin{bmatrix} X \\ Y \\ Z \\ 1 \end{bmatrix}$$

respectively for P¹

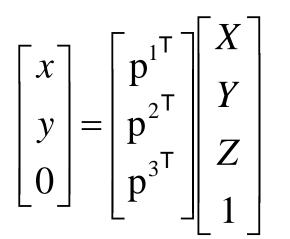






Principal Plane

Plane through camera center and parallel to the image plane.



points **X** are imaged on the line at infinity

P³

principal plane

if X is on the principle plane

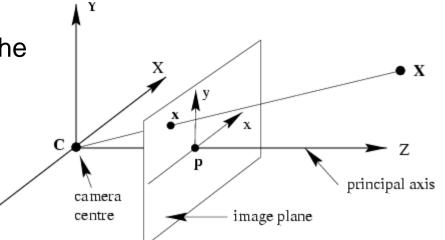
especially

$$\mathbf{p}^{3T}\mathbf{X} = 0$$
$$\mathbf{p}^{3T}\mathbf{C} = 0$$

Principal Point

Line through camera center and perpendicular to principal plane is the principal axis.

Intersection of the principal axis with the image plane is the principal point.



A M

$$\hat{\mathbf{P}}^3 = (p_{31} \quad p_{32} \quad p_{33} \quad 0)^{\mathrm{T}}$$
 normal direction to principal plane

principal point



Principal Axis Vector

Ambiguity that principal axis points towards the front of the camera (positive direction)

$$\mathbf{x} = \mathbf{P}_{cam} \mathbf{X}_{cam} = \mathbf{K} [\mathbf{I} | \mathbf{0}] \mathbf{X}_{cam}$$

$$P_{cam} \mapsto kP_{cam} \quad v \mapsto k^4 v$$

$$\mathbf{P} = k \mathbf{K} \mathbf{R} \left[\mathbf{I} \mid -\tilde{\mathbf{C}} \right] = \left[\mathbf{M} \mid \mathbf{p}_4 \right]$$

sitive c p_3 m^3 or $-m^3$ $v = det(K)k^3 = (0,0,1)^T$

towards the front of the camera

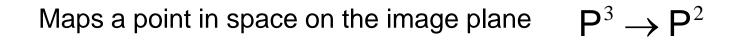
direction unaffected by scaling

since
$$det(R) > 0$$

 $v = det(M)m^{3}$



Forward Projection



 $\mathbf{x} = \mathbf{P}\mathbf{X}$

Vanishing points

$$\mathbf{D} = (\mathbf{d}^{\mathrm{T}}, \mathbf{0})^{\mathrm{T}}$$

$$x = PD = \left[M \mid p_4\right]D = Md$$

Only M affects the projection of vanishing points



Back-Projection to Rays

Points on the reconstructed ray

$$\begin{split} PC &= 0 & \text{camera center C} \\ X &= P^{+}x & P^{+} = P^{\mathsf{T}} \left(PP^{\mathsf{T}} \right)^{\!\!-1} & PP^{+} = I \\ & \text{(pseudo-inverse)} \end{split}$$

Ray is the line formed by those two points

$$X(\lambda) = P^{+}x + \lambda C$$

$$D = \left(\left(M^{-1}x \right)^{T}, 0 \right)^{T} \text{ intersection of the ray with the plane at infinity}$$

$$X(\mu) = \mu \left(M^{-1}x \\ 0 \right) + \left(-M^{-1}p_{4} \\ 1 \right) = \left(M^{-1}(\mu x - p_{4}) \\ 1 \right)$$
on II - Camera Models



m 3

X.m³

х

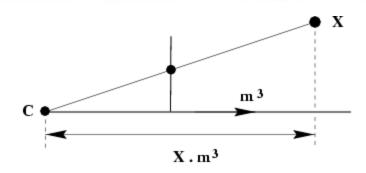
Depth of Points

$$w = P^{3^{T}}X = P^{3^{T}}(X - C) = m^{3^{T}}(\widetilde{X} - \widetilde{C})$$
(PC=0) (dot product)

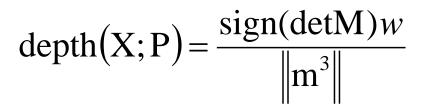
If det M > 0; $||m^3|| = 1$, then m³ unit vector pointing in positive axis direction

Suppose $P(X, Y, Z, T)^{T} = w(x, y, 1)^{T}$. Then $depth(X; P) = \frac{sign(detM)w}{T \|m^{3}\|}$





Depth of Points: Examples



$P(X, Y, Z, 1)^{\mathrm{T}}$	$= w(x, y, 1)^{\mathrm{T}}$
------------------------------	-----------------------------

 $\mathbf{x} = \mathbf{P}\mathbf{X} \qquad \mathbf{x} = \mathbf{P}\mathbf{X}$ $\mathbf{P} = \begin{bmatrix} \mathbf{I} \mid 0 \end{bmatrix} \qquad \mathbf{P} = \mathbf{R}\begin{bmatrix} \mathbf{I} \mid -\tilde{\mathbf{C}} \end{bmatrix}$ $depth(X;P) = Z \qquad depth(X;P) = \mathbf{R}^{3^{T}}(\tilde{X} - \tilde{\mathbf{C}})$



Outline – Camera Models

- Geometric Parameters of a Finite Camera
- Projective Camera Model
 - Camera Center, Principal Plane, Axis Plane, Principal Point, Principal Ray
 - Decomposition of Camera Matrix
- Cameras at Infinity
- Other Camera Models (Pushbroom and Line Cameras)



Camera Matrix Decomposition

Finding the camera center C

PC = 0

numerically: find right null-space by SVD of P

$$P^{3x4} = U^{3x4}D^{4x4}V^{4x4} \rightarrow P^{3x4}V^{4x4} = U^{3x4}D^{4x4} \rightarrow PV^{4} = 0$$

Algebraically:

$$X = \det\left(\left[p_{2}, p_{3}, p_{4}\right]\right) \quad Y = -\det\left(\left[p_{1}, p_{3}, p_{4}\right]\right)$$
$$Z = \det\left(\left[p_{1}, p_{2}, p_{4}\right]\right) \quad T = -\det\left(\left[p_{1}, p_{2}, p_{3}\right]\right)$$

where

 $\mathbf{C} = (X, Y, Z, T)^{\mathrm{T}}$



Camera Matrix Decomposition

Finding the camera center C

PC = 0

Any plane π going through C will be a linear combination of the three planes defined by the rows of P. Therefore:

$$det([\pi, P^{T}]) = 0$$

= $\pi_{1} det(P_{234}) - \pi_{2} det(P_{134}) + \pi_{3} det(P_{124}) - \pi_{4} det(P_{123})$
 $X = det([p_{2}, p_{3}, p_{4}]) \quad Y = -det([p_{1}, p_{3}, p_{4}])$
 $Z = det([p_{1}, p_{2}, p_{4}]) \quad T = -det([p_{1}, p_{2}, p_{3}])$
where $C = (X, Y, Z, T)^{T}$



Camera Matrix Decomposition

Finding the camera orientation and internal parameters

$$P = \left[M \mid -M\tilde{C}\right] = K\left[R \mid -R\tilde{C}\right]$$

$$\mathbf{K} = \begin{vmatrix} \alpha_x & s & y_0 \\ 0 & \alpha_y & x_0 \\ 0 & 0 & 1 \end{vmatrix}$$

Decompose M = KR

using RQ decomposition

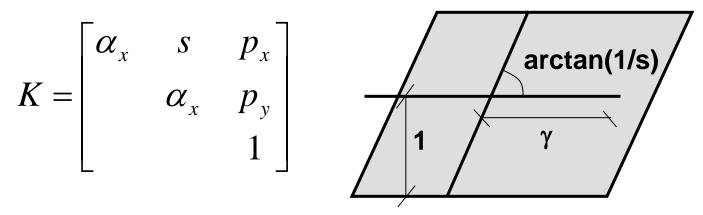
_

$$=(\ Q \ R)^{-1} = R^{-1} \ Q^{-1}$$

Ambiguity removed by enforcing positive diagonal entries



When is Skew Non-zero?



for CCD/CMOS, always s=0

Image from image, s≠0 possible (non coinciding principal axis)

resulting camera: HP where H is a 3x3 homography



Euclidean vs. Projective Spaces

General projective interpretation

$$P = \begin{bmatrix} 3 \times 3 \text{ homography} \end{bmatrix} \begin{bmatrix} 1 & 0 & 0 & 0 \\ 0 & 1 & 0 & 0 \\ 0 & 0 & 1 & 0 \end{bmatrix} \begin{bmatrix} 4 \times 4 \text{ homography} \end{bmatrix}$$

- Meaningful decomposition in K,R,t requires Euclidean image and space
- Camera center is still valid in projective space
- Principal plane requires affine image and space
- Principal ray requires affine image and Euclidean space



Outline – Camera Models

- Geometric Parameters of a Finite Camera
- Projective Camera Model
 - Camera Center, Principal Plane, Axis Plane, Principal Point, Principal Ray
 - Decomposition of Camera Matrix
- Cameras at Infinity
- Other Camera Models (Pushbroom and Line Cameras)



Cameras at Infinity

Cameras with their center lying at infinity

$$P\begin{bmatrix} d\\ 0\end{bmatrix} = 0 \implies det M = 0 \quad \text{M is singular}$$

Two types of cameras at infinity: Affine and non-affine cameras



Affine Cameras

Definition:

An affine camera is a camera with a camera matrix P in which the last row p^{3T} is of the form $(0,0,0,1)^T$.

$$\mathbf{P} = \begin{bmatrix} p_{11} & p_{12} & p_{13} & p_{14} \\ p_{21} & p_{22} & p_{23} & p_{24} \\ 0 & 0 & 0 & 1 \end{bmatrix}$$

Points at infinity are mapped to points at infinity



Parallel Projections

$$P_{\infty} = \begin{bmatrix} 1 & 0 & 0 & 0 \\ 0 & 1 & 0 & 0 \\ 0 & 0 & 0 & 1 \end{bmatrix}$$
$$K = \begin{bmatrix} K_{2\times 2} & 0 \\ 0 & 1 \end{bmatrix}$$

canonical representation

calibration matrix

principal point is not defined



$$\mathbf{P}_{\infty} = \begin{bmatrix} 1 & 0 & 0 & 0 \\ 0 & 1 & 0 & 0 \\ 0 & 0 & 0 & 1 \end{bmatrix}$$

dropping the z-coordinate

orthographic projection

$$\mathbf{P}_{\infty} = \begin{bmatrix} \mathbf{r}^{1\mathrm{T}} & \mathbf{t}_{1} \\ \mathbf{r}^{1\mathrm{T}} & \mathbf{t}_{2} \\ \mathbf{0} & \mathbf{1} \end{bmatrix}$$
(5dof)

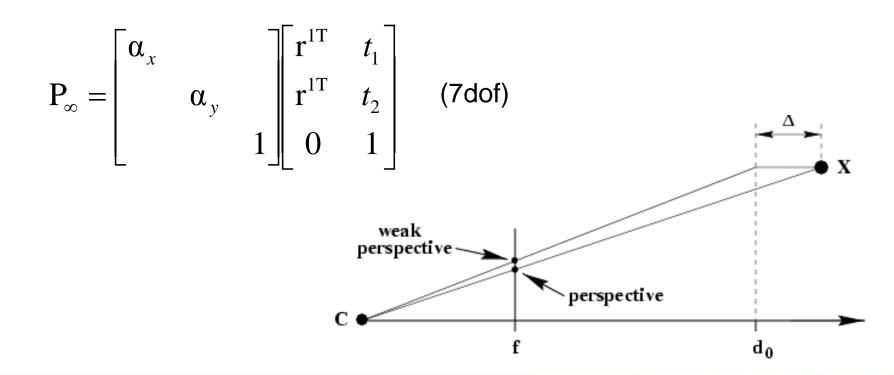


scaled orthographic projection

$$\mathbf{P}_{\infty} = \begin{bmatrix} k & & \\ & k & \\ & & 1 \end{bmatrix} \begin{bmatrix} \mathbf{r}^{1\mathrm{T}} & t_1 \\ \mathbf{r}^{1\mathrm{T}} & t_2 \\ \mathbf{0} & 1 \end{bmatrix} = \begin{bmatrix} \mathbf{r}^{1\mathrm{T}} & t_1 \\ \mathbf{r}^{1\mathrm{T}} & t_2 \\ \mathbf{0} & 1/k \end{bmatrix}$$
(6dof)



weak perspective projection





Affine camera

 $P_{A} = \begin{bmatrix} \alpha_{x} & s \\ & \alpha_{y} \\ & & 1 \end{bmatrix} \begin{bmatrix} r^{1T} & t_{1} \\ r^{1T} & t_{2} \\ 0 & 1 \end{bmatrix}$ (8dof) $P_{A} = \begin{bmatrix} m_{11} & m_{12} & m_{13} & t_{1} \\ m_{21} & m_{22} & m_{23} & t_{2} \\ 0 & 0 & 0 & 1 \end{bmatrix}$ full generality of an affine camera $P_{A} = \begin{bmatrix} 3 \times 3 \text{ affine} \end{bmatrix} \begin{bmatrix} 1 & 0 & 0 & 0 \\ 0 & 1 & 0 & 0 \\ 0 & 0 & 0 & 1 \end{bmatrix} \begin{bmatrix} 4 \times 4 \text{ affine} \end{bmatrix}$

- Affine camera is a projective camera with principal plane at infinity
- Affine camera maps parallel world lines to parallel image lines
- No center of projection, but direction of projection $P_A D=0$



General Camera at Infinity

$$\mathbf{P} = \begin{bmatrix} \mathbf{M} \mid p_4 \end{bmatrix}$$
 M is singular, but last row not zero

- Camera center is on plane at infinity
- Principal plane is not plane at infinity
- Images of points at infinity are in general not mapped to infinity on the image plane



Summary Camera Models

- Photometric and radiometric properties of a camera
- Geometric parameters of a finite camera
- Projective cameras
 - Camera anatomy (camera center, principle plane, principle point, and principle axis)
 - Camera matrix decomposition (camera center, orientation, and intrinsic parameter
- Cameras at infinity
 - Affine cameras
 - Non-affine cameras



Literature on Camera Models

- Chapter 6 in R. Hartley and A. Zisserman, "Multiple View Geometry", 2nd edition, Cambridge University Press, 2003.
- Chapter 3 in O. Faugeras, "Three-dimensional Computer Vision", MIT Press, 1993.
- Chapter 2 in E. Trucco and A. Verri, "Introductory Techniques for 3-D Computer Vision", Prentice Hall, 1998.
- H. Gernsheim, "The Origins of Photography", *Thames and Hudson*, 1982.
- A. Shashua. "*Geometry and Photometry in 3D Visual Recognition*", Ph.D. Thesis, MIT, Nov. 1992. AITR-1401.