

Diana Mateus, Nassir Navab

Computer Aided Medical Procedures Technische Universität München

3D Computer Vision II

Inspired by Slides from Adrien Bartoli



Outline

Structure from Motion (SFM) with Uncalibrated Cameras Non Euclidean SFM Batch Algorithms Affine Factorization Orthographic Factorization Perspective Factorization

- Sequential Algorithms
- Hierarchical Algorithms

2 Applications



Structure From Motion (SFM) with Uncalibrated Cameras

Requirements A set of pictures taken from one camera in motion or multiple cameras.

Goal Compute from the pictures:

- a (Euclidean) <u>3D model</u> of the scene structure.
- the camera parameters (intrinsic and extrinsic).

Assumptions • The scene is rigid.

• Some of the camera intrinsic parameters are known or constant.





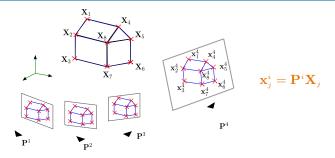


Why Using Uncalibrated Cameras?

- Calibrated approaches require (at least) one image of a calibration object (i.e. of which the Euclidean 3D model is known).
- Uncalibrated approaches:
 - Do not require a special material, neither user interaction.
 - Impose only mild assumptions on the imaging conditions (thus applicable to images from unknown sources, e.g. internet).
 - Deal with on-line calibration (useful when camera intrinsic parameters vary, due to e.g. zooming).
 - Provide flexible and efficient methods for camera self-calibration.



Preliminaries



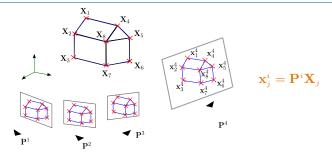
Scene structure: Set of 3D points X_j , with $j = \{1, ..., n\}$. Other features can be used (e.g. lines, curves, planes).

Camera geometry: Affine or perspective (pin-hole) projection, represented by matrices \mathbf{P}^i , with $i = \{1, \dots, m\}$.

Images: 2D points matched across the images with coordinates \mathbf{x}_{i}^{i} .



Preliminaries



Scene structure: (Unknown) Set of 3D points X_j , with $j = \{1, ..., n\}$. Other features can be used (e.g. lines, curves, planes). Camera geometry: (Unknown) Affine or perspective (pin-hole) projection, represented by matrices P^i , with $i = \{1, ..., m\}$. Images: (Given) 2D points matched across the images with coordinates x_i^i .

6/66



Look for cameras Pⁱ and 3D points X_j that explain image points:

 $\mathbf{x}_j^i = \mathbf{P}^i \, \mathbf{X}_j \quad i = \{1, \dots, m\} \quad j = \{1, \dots, n\}$

• For *n* points projected in *m* images :



Look for cameras Pⁱ and 3D points X_j that explain image points:

- For *n* points projected in *m* images :
 - Each point has 2 coordinates.



Look for cameras Pⁱ and 3D points X_j that explain image points:

- For *n* points projected in *m* images :
 - Each point has 2 coordinates.
 - We can build 2nm constraints.



Look for cameras Pⁱ and 3D points X_j that explain image points:

- For *n* points projected in *m* images :
 - Each point has 2 coordinates.
 - We can build 2nm constraints.
 - We want to recover m projection matrices P^i (Each 3×4 with 11 d.o.f. under affine assumption).



Look for cameras Pⁱ and 3D points X_j that explain image points:

- For *n* points projected in *m* images :
 - Each point has 2 coordinates.
 - We can build 2nm constraints.
 - We want to recover m projection matrices P^i (Each 3×4 with 11 d.o.f. under affine assumption).
 - 11m + 3n unknowns ?(3n due to 3D point coordinates).



Look for cameras Pⁱ and 3D points X_j that explain image points:

- For *n* points projected in *m* images :
 - Each point has 2 coordinates.
 - We can build 2nm constraints.
 - We want to recover m projection matrices P^i (Each 3×4 with 11 d.o.f. under affine assumption).
 - 11m + 3n unknowns ?(3n due to 3D point coordinates).
 - Projective reconstruction up to a projective transformation $(4 \times 4 \text{ matrix with } 15 \text{ DoFs}).$



Look for cameras Pⁱ and 3D points X_j that explain image points:

- For *n* points projected in *m* images :
 - Each point has 2 coordinates.
 - We can build 2nm constraints.
 - We want to recover m projection matrices P^i (Each 3×4 with 11 d.o.f. under affine assumption).
 - 11m + 3n unknowns ?(3n due to 3D point coordinates).
 - Projective reconstruction up to a projective transformation $(4 \times 4 \text{ matrix with } 15 \text{ DoFs}).$
 - 11m + 3n 15 unknowns



Look for cameras Pⁱ and 3D points X_j that explain image points:

- For *n* points projected in *m* images :
 - Each point has 2 coordinates.
 - We can build 2nm constraints.
 - We want to recover m projection matrices P^i (Each 3×4 with 11 d.o.f. under affine assumption).
 - 11m + 3n unknowns ?(3n due to 3D point coordinates).
 - Projective reconstruction up to a projective transformation $(4 \times 4 \text{ matrix with } 15 \text{ DoFs}).$
 - 11m + 3n 15 unknowns
- The problem can be solved (in general) $2nm \ge 11m + 3n 15$ e.g. n = 10 m = 3,

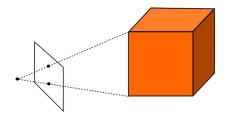


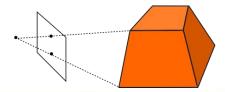
Look for cameras Pⁱ and 3D points X_j that explain image points:

- For *n* points projected in *m* images :
 - Each point has 2 coordinates.
 - We can build 2nm constraints.
 - We want to recover m projection matrices P^i (Each 3×4 with 11 d.o.f. under affine assumption).
 - 11m + 3n unknowns ?(3n due to 3D point coordinates).
 - Projective reconstruction up to a projective transformation $(4 \times 4 \text{ matrix with } 15 \text{ DoFs}).$
 - 11m + 3n 15 unknowns
- The problem can be solved (in general) $2nm \ge 11m + 3n 15$ e.g. n = 10 m = 3, then $60 \ge 33 + 30 - 15 = 48$.



Projective Reconstruction







1 Find correspondences across the images.



- 1 Find correspondences across the images.
- Initialization with a "good enough" sub-optimal estimate, e.g. using a Factorization-based algorithm:
 - Batch.
 - Sequential.
 - Hierarchical.



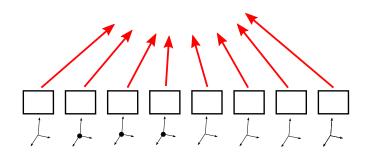
- 1 Find correspondences across the images.
- Initialization with a "good enough" sub-optimal estimate, e.g. using a Factorization-based algorithm:
 - Batch.
 - Sequential.
 - Hierarchical.
- **3** Bundle Adjustment (Optional):
 - Non-linear minimization of the reprojection error (discrepancy between measured and predicted feature coordinates).



- 1 Find correspondences across the images.
- Initialization with a "good enough" sub-optimal estimate, e.g. using a Factorization-based algorithm:
 - Batch.
 - Sequential.
 - Hierarchical.
- **3** Bundle Adjustment (Optional):
 - Non-linear minimization of the reprojection error (discrepancy between measured and predicted feature coordinates).
- **4** Self-Calibration (Optional).
 - Estimation of the intrinsic parameters of the camera using only the information available in the images taken by that camera.



Batch Algorithms





Batch Algorithms

- Uniform and simultaneous use of <u>all</u> data.
- Two type of approaches:

Factorization

- Simple and fast.
- <u>All</u> points need to be seen in <u>all</u> images.
- measurements (points) need to be valid.
- Orthographic [Tomasi, 1992].
- Affine [Kahl and Heyden, 1998].
- Projective [Sturm, 1996], iterative [Triggs, 1996; Heyden, 1997].

Closure constraints Handles unseen and erroneous points, but suffers from algebraic approximation, e.g. [Kahl and Heyden, 1998].



Outline

1 Structure from Motion (SFM) with Uncalibrated Cameras

Non Euclidean SFM Batch Algorithms Affine Factorization Orthographic Factorization Perspective Factorization

Sequential Algorithms Hierarchical Algorithms

2 Applications



Affine Factorization

Assumptions:

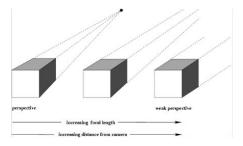
- <u>All</u> points are seen in <u>all</u> views.
- There are no blunders.
- Affine camera model (uncalibrated) 8 d.o.f.:

$$\underbrace{\begin{pmatrix} x_{j_{11}}^{i} \\ x_{j_{22}}^{i} \end{pmatrix}}_{\mathbf{x}_{j}^{i}} = \underbrace{\begin{pmatrix} P_{11}^{i} & P_{12}^{i} & P_{13}^{i} \\ P_{21}^{i} & P_{22}^{i} & P_{23}^{i} \end{pmatrix}}_{\mathbf{P}_{21}^{i} & P_{22}^{i} & P_{23}^{i} \end{pmatrix}}_{\mathbf{P}_{1}^{i}} \underbrace{\begin{pmatrix} X_{j;1} \\ X_{j;2} \\ X_{j;3} \end{pmatrix}}_{\mathbf{X}_{j}} + \underbrace{\begin{pmatrix} t_{1}^{i} \\ t_{2}^{i} \end{pmatrix}}_{\mathbf{t}^{i}}$$

• \mathbf{x}_{j}^{i} and \mathbf{X}_{j} in inhomogeneous coordinates.



Affine Factorization: Camera model







Affine Factorization: Goal

Find a reconstruction of the scene that minimizes the <u>geometric error</u> in the image coordinate measurements. That is, estimate:

- Cameras $\{\mathbf{P}^i, \mathbf{t}^i\}$
- 3D points $\{\mathbf{X}_j\}$

such that the distance between the <u>estimated</u> image points $\hat{\mathbf{x}}_{i}^{i} = \mathbf{P}^{i}\mathbf{X}_{j} + \mathbf{t}^{i}$ and <u>measured</u> image points \mathbf{x}_{i}^{i} is <u>minimized</u>:

$$\min_{\mathbf{P}^{i},\mathbf{t}^{i},\mathbf{X}_{j}}\sum_{i=1}^{m}\sum_{j=1}^{n}||\mathbf{x}_{j}^{i}-\hat{\mathbf{x}}_{j}^{i}||^{2}$$

$$\min_{\mathbf{P}^i, \mathbf{t}^i, \mathbf{X}_j} \sum_{i=1}^m \sum_{j=1}^n ||\mathbf{x}_j^i - (\mathbf{P}^i \mathbf{X}_j + \mathbf{t}^i)||^2$$



Affine Factorization: Algorithm Overview

- **1** Compute the translations t^i .
- Center the data.
- **3** Construct the $2m \times n$ measurement matrix **M** (a single matrix equation).
- Factorize M, i.e. find the closest rank 3 matrix which is closest to M in Frobenious norm (SVD of M truncated to rank 3).



1. Compute the Translations

• Calculate the average of the points seen e.g. in image 1: $\mathbf{x}_{1}^{1} = \mathbf{P}^{1}\mathbf{X}_{1} + \mathbf{t}^{1}$

$$\begin{array}{rcl} \vdots \\ \mathbf{x}_n^1 &=& \mathbf{P}^1 \mathbf{X}_n + \mathbf{t}^1 \\ \frac{1}{n} \sum_{j=1}^n \mathbf{x}_j^1 &=& \frac{1}{n} \mathbf{P}^1 \sum_{j=1}^n \mathbf{X}_j + \mathbf{t}^1 \end{array}$$



1. Compute the Translations

• Calculate the average of the points seen e.g. in image $1\!\!:$



Affine cameras map the centroid of a set of 3D points to the centroid of their projection. Set the (arbitrary) origin of the 3D coordinate frame to the centroid of the unknown 3D points
 (¹/₂P^a)ⁿ, X_i)⁰.

$$\mathbf{t}^i = \frac{1}{n} \sum_{j=1}^n \mathbf{x}_j^i$$



2. Center Image Points

• Transform the image measurements by subtracting the centroid of the points in each image.

$$\mathbf{x}_{j}^{i} = \mathbf{P}^{i}\mathbf{X}_{j} + \mathbf{t}^{i} \Rightarrow \begin{aligned} \mathbf{m}_{j}^{i} &\triangleq \mathbf{x}_{j}^{i} - \mathbf{t}^{i} \\ &= (\mathbf{P}^{i}\mathbf{X}_{j} + \mathbf{t}^{i}) - \mathbf{t}^{i} \\ &= \mathbf{P}^{i}\mathbf{X}_{j} \end{aligned}$$

- The resultant centered projection model is bilinear.
- Removing the translation, simplifies the problem:

$$\min_{\mathbf{P}^i, \mathbf{X}_j} \sum_{i=1}^m \sum_{j=1}^n ||\mathbf{m}_j^i - (\mathbf{P}_j^i \mathbf{X}_j)||^2$$

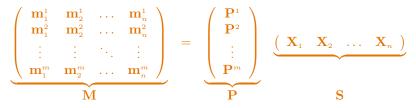
• <u>All</u> points must be seen in <u>all</u> cameras. (why?)



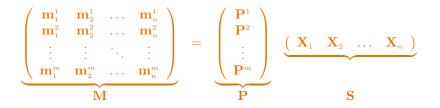
• Gather the centered projections for image 1 in a single matrix equation:

$$\underbrace{\begin{pmatrix} \mathbf{m}_1^1 & \mathbf{m}_2^1 & \dots & \mathbf{m}_n^1 \end{pmatrix}}_{2 \times n} = \underbrace{\mathbf{P}^1}_{2 \times 3} \underbrace{\begin{pmatrix} \mathbf{X}_1 & \mathbf{X}_2 & \dots & \mathbf{X}_n \end{pmatrix}}_{3 \times n}$$

• Further, gather the equations for all images








- The $(2m \times n)$ matrix **M** is the <u>measurement</u> matrix.
- The $(2m \times 3)$ matrix **P** is the (affine) projection matrix.
- The $(3 \times n)$ matrix **S** is the <u>structure</u> matrix.





- The $(2m \times n)$ matrix **M** is the <u>measurement</u> matrix.
- The $(2m \times 3)$ matrix **P** is the (affine) projection matrix.
- The $(3 \times n)$ matrix **S** is the <u>structure</u> matrix.
- In the absence of noise, the measurement matrix has <u>rank 3</u> at most.

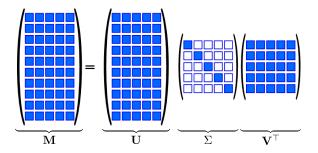


- In the presence of noise $\mathbf{M} = \mathbf{PS}$ is not exactly verified.
- We look for the matrix $\hat{\mathbf{M}}$ that is the closest possible to \mathbf{M} in Frobenious norm sense.

$$egin{array}{rcl} |\mathbf{M} - \hat{\mathbf{M}}||_{F}^{2} &=& \sum_{ij} (M_{ij} - \hat{M}_{ij})^{2} \ &=& \sum_{ij} ||(\mathbf{m}_{j}^{i} - \hat{\mathbf{m}}_{j}^{i})||^{2} \ &=& \sum_{ij} ||(\mathbf{m}_{j}^{i} - \hat{\mathbf{P}}^{i}\hat{\mathbf{X}}_{j})||^{2} \end{array}$$

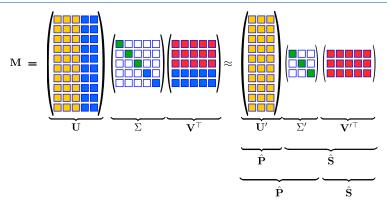


4. Factorize M



• The measurement matrix is factorized with SVD as $\mathbf{M} = \mathbf{U} \Sigma \mathbf{V}^{\mathsf{T}}$.

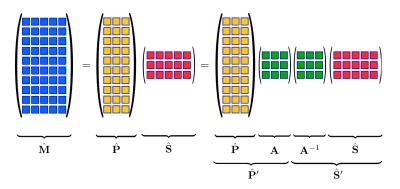
4. Factorize M



- The estimate of the joint projection matrix $\hat{\mathbf{P}}$ is the first 3 columns of $\mathbf{U}.$
- The estimate of the structure matrix $\hat{\mathbf{S}}$ is the first 3 rows of \mathbf{V}^{T} .



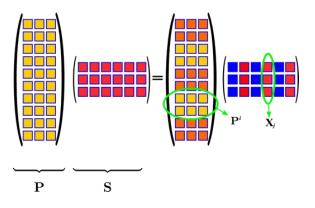
4. Factorize M



- Closest rank-3 approximation M yields Maximum Likelihood Estimate (assumption of isotropic mean-zero Gaussian noise).
- Affine ambiguity.



Identify the estimated parameters





Summary of the Algorithm

Input: *n* points in *m* images \mathbf{x}_{i}^{i} .

Outputs: 3D affine reconstruction defined by 3D points \mathbf{X}_{j}^{i} and cameras $(\mathbf{P}^{i}, \mathbf{t}^{i})$.

- **1** Compute the **translation** vectors $\mathbf{t}^i = \frac{1}{n} \sum_{j=1}^n \mathbf{x}_j^i$.
- **2** Center the image points $\mathbf{m}_{j}^{i} = \mathbf{x}_{j}^{i} \mathbf{t}^{i}$.
- **3** Form and factorize the centered **measurement matrix** using SVD: $\mathbf{M} = \mathbf{U} \Sigma \mathbf{V}^{\mathsf{T}}.$
- **4** Extract the joint **projection matrix** $\widehat{\mathbf{P}}$ as the first 3 columns of U.
- **5** Extract the joint structure matrix $\widehat{\mathbf{S}}$ as the first 3 rows of \mathbf{V}^{T} .
- 6 Extract the individual projection matrices Pⁱ from P and the individual 3D points X_j from S.



Outline

1 Structure from Motion (SFM) with Uncalibrated Cameras

Non Euclidean SFM Batch Algorithms Affine Factorization Orthographic Factorization Perspective Factorization

Sequential Algorithms Hierarchical Algorithms

2 Applications



[Tomasi Kanade, 1992] method first estimates the affine structure and then **upgrades it to Euclidean**. It operates on a batch of at least 3 frames with known correspondences (i.e., with tracked features).

• Factorize M through singular value decomposition:

 $\mathbf{M} = \mathbf{U} \boldsymbol{\Sigma} \mathbf{V}^{\scriptscriptstyle \top}$

• The affine reconstruction can be computed as:

 $\tilde{\mathbf{P}} = \mathbf{U}, \qquad \tilde{\mathbf{S}} = \mathbf{V}^{\mathsf{T}}$

• Upgrade to a metric reconstruction, by finding an invertible matrix A, such that:

 $\hat{\mathbf{P}} = \tilde{\mathbf{P}} \mathbf{A}^{\scriptscriptstyle -1}, \qquad \hat{\mathbf{S}} = \mathbf{A} \tilde{\mathbf{S}}$



To find ${\bf A}$ additionally consider metric constraints under an orthographic camera model:

$$\mathcal{P}_{3\times 4}^{i} = \begin{bmatrix} f & 0 & 0 & 0 \\ 0 & f & 0 & 0 \\ 0 & 0 & 1/f & f \end{bmatrix}_{3\times 4} \begin{bmatrix} \mathbf{R} & \mathbf{t} \\ \mathbf{0}^{\top} & 1 \end{bmatrix}_{4\times 4}$$

• This model appears as the limit of the general perspective projection as the focal length *f* becomes large with respect to the distance of the camera to the object.



To find ${\bf A}$ additionally consider metric constraints under an orthographic camera model:

$$\mathcal{P}_{3\times 4}^{i} = \begin{bmatrix} 1 & 0 & 0 & 0 \\ 0 & 1 & 0 & 0 \\ 0 & 0 & 0 & 1 \end{bmatrix}_{3\times 4} \begin{bmatrix} \mathbf{R} & \mathbf{t} \\ \mathbf{0}^{\top} & 1 \end{bmatrix}_{4\times 4}$$

• This model appears as the limit of the general perspective projection as the focal length *f* becomes large with respect to the distance of the camera to the object.



To find ${\bf A}$ additionally consider metric constraints under an orthographic camera model:

$$\begin{aligned} \mathcal{P}_{3\times4}^{i} &= \begin{bmatrix} 1 & 0 & 0 & 0 \\ 0 & 1 & 0 & 0 \\ 0 & 0 & 0 & 1 \end{bmatrix}_{3\times4} \begin{bmatrix} \mathbf{R} & \mathbf{t} \\ \mathbf{0}^{\top} & 1 \end{bmatrix}_{4\times4} \\ &= \begin{bmatrix} \mathbf{r}_{1}^{i\top} & t_{1}^{i} \\ \mathbf{r}_{2}^{i\top} & t_{2}^{i} \\ \mathbf{0}^{\top} & 1 \end{bmatrix}_{3\times4} \end{aligned}$$

- This model appears as the limit of the general perspective projection as the focal length *f* becomes large with respect to the distance of the camera to the object.
- 5 d.o.f.s (3 due to the rotation and 2 due to the translation)



$$\widehat{\mathbf{P}}^{i} = \left[\begin{array}{c} \widehat{\mathbf{p}}_{1}^{i\top} \\ \widehat{\mathbf{p}}_{2}^{i\top} \end{array} \right] = \left[\begin{array}{c} \mathbf{r}_{1}^{i\top} & 0 \\ \mathbf{r}_{2}^{i\top} & 0 \end{array} \right]$$

Remove the translation as in the affine case. Then, the orthographic projection matrix is characterized by two orthonormal vectors \mathbf{r}_1^i and \mathbf{r}_2^i :

$$\begin{aligned} \widehat{\mathbf{p}}_{1}^{i^{\top}} \widehat{\mathbf{p}}_{1}^{i} &= 1\\ \widehat{\mathbf{p}}_{2}^{i^{\top}} \widehat{\mathbf{p}}_{2}^{i} &= 1 \quad \rightarrow \\ \widehat{\mathbf{p}}_{1}^{i^{\top}} \widehat{\mathbf{p}}_{2}^{i} &= 0 \end{aligned}$$



$$\widehat{\mathbf{P}}^{i} = \left[\begin{array}{c} \widehat{\mathbf{p}}_{1}^{i\top} \\ \widehat{\mathbf{p}}_{2}^{i\top} \end{array} \right] = \left[\begin{array}{c} \mathbf{r}_{1}^{i\top} & 0 \\ \mathbf{r}_{2}^{i\top} & 0 \end{array} \right]$$

Remove the translation as in the affine case. Then, the orthographic projection matrix is characterized by two orthonormal vectors \mathbf{r}_1^i and \mathbf{r}_2^i :

$$\begin{array}{lll} \widehat{\mathbf{p}}_{1}^{i^{\top}} \widehat{\mathbf{p}}_{1}^{i} = 1 & \qquad & \widetilde{\mathbf{p}}_{1}^{i^{\top}} & \mathbf{A}^{-1} \mathbf{A}^{-\top} & ~ \widetilde{\mathbf{p}}_{1}^{i} = 1 \\ \widehat{\mathbf{p}}_{2}^{i^{\top}} \widehat{\mathbf{p}}_{2}^{i} = 1 & \rightarrow & \qquad & \widetilde{\mathbf{p}}_{2}^{i^{\top}} & \mathbf{A}^{-1} \mathbf{A}^{-\top} & ~ \widetilde{\mathbf{p}}_{2}^{i} = 1 \\ \widehat{\mathbf{p}}_{1}^{i^{\top}} \widehat{\mathbf{p}}_{2}^{i} = 0 & \qquad & \widetilde{\mathbf{p}}_{1}^{i^{\top}} & \mathbf{A}^{-1} \mathbf{A}^{-\top} & ~ \widetilde{\mathbf{p}}_{2}^{i} = 0 & \qquad & \mathbf{P} = \tilde{\mathbf{P}} \mathbf{A}^{-1} \end{array}$$



$$\widehat{\mathbf{P}}^{i} = \left[\begin{array}{c} \widehat{\mathbf{p}}_{1}^{i\top} \\ \widehat{\mathbf{p}}_{2}^{i\top} \end{array} \right] = \left[\begin{array}{c} \mathbf{r}_{1}^{i\top} & 0 \\ \mathbf{r}_{2}^{i\top} & 0 \end{array} \right]$$

Remove the translation as in the affine case. Then, the orthographic projection matrix is characterized by two orthonormal vectors \mathbf{r}_1^i and \mathbf{r}_2^i :

$$\begin{split} & \widehat{\mathbf{p}}_1^{i\top} \widehat{\mathbf{p}}_1^i = 1 & \qquad \quad \widetilde{\mathbf{p}}_1^{i\top} \quad \mathbf{C} \quad \widetilde{\mathbf{p}}_1^i = 1 \\ & \widehat{\mathbf{p}}_2^{i\top} \widehat{\mathbf{p}}_2^i = 1 \quad \rightarrow & \qquad \quad \widetilde{\mathbf{p}}_2^{i\top} \quad \mathbf{C} \quad \widetilde{\mathbf{p}}_2^i = 1 \\ & \widehat{\mathbf{p}}_1^{i\top} \widehat{\mathbf{p}}_2^i = 0 & \qquad \quad \widetilde{\mathbf{p}}_1^{i\top} \quad \mathbf{C} \quad \widetilde{\mathbf{p}}_2^i = 0 \end{split}$$



$$\begin{split} \tilde{\mathbf{p}}_1^{i\top} & \mathbf{C} \quad \tilde{\mathbf{p}}_1^i = 1 \\ \tilde{\mathbf{p}}_2^{i\top} & \mathbf{C} \quad \tilde{\mathbf{p}}_2^i = 1 \\ \tilde{\mathbf{p}}_1^{i\top} & \mathbf{C} \quad \tilde{\mathbf{p}}_2^i = 0 \end{split}$$

- The orthographic constraints lead to 3 linear equations on symmetric matrix C (6DoF)
- A can be obtained from C through Cholesky factorization and inversion.
 - The Cholesky factorization decomposes of a symmetric, positive-definite matrix into the product of a lower triangular matrix and its conjugate transpose $\mathbf{C} = \mathbf{L}\mathbf{L}^{\intercal}$
 - $\mathbf{A} = \mathbf{L}^{-1}$



Outline

1 Structure from Motion (SFM) with Uncalibrated Cameras

Non Euclidean SFM Batch Algorithms Affine Factorization Orthographic Factorization Perspective Factorization

Sequential Algorithms Hierarchical Algorithms

2 Applications



According to perspective camera model (after centering the points):

$$\lambda_j^i \mathbf{m}_j^i = \mathbf{P}^i \mathbf{X}_j = \begin{bmatrix} \mathbf{p}_1^{i^\top} \\ \mathbf{p}_2^{i^\top} \\ \mathbf{p}_3^{i^\top} \end{bmatrix}_{3 \times 4} \mathbf{X}_j$$

- Each \mathbf{P}^i is 3×4
- \mathbf{X}_j is a (4×1) homogenous vector.
- $\mathbf{m}_j^i = \begin{bmatrix} x_j^i \\ y_j^i \\ 1 \end{bmatrix}$, with x_j^i, y_j^i the centered image coordinates.
- λ_i^i is a scale factor for each point: the "projective depth".

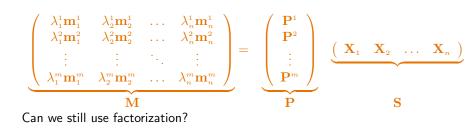


$$\lambda_{j}^{i}\mathbf{m}_{j}^{i} = \mathbf{P}^{i}\mathbf{X}_{j} = \begin{bmatrix} \mathbf{P}_{1}^{i\top} \\ \mathbf{P}_{2}^{i\top} \\ \mathbf{P}_{3}^{i\top} \end{bmatrix} \mathbf{X}_{j}$$

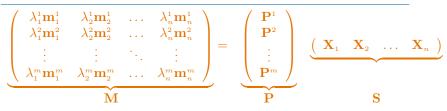
• The single matrix equation becomes:

$$\underbrace{\begin{pmatrix} \lambda_1^1 \mathbf{m}_1^1 & \lambda_2^1 \mathbf{m}_2^1 & \dots & \lambda_n^1 \mathbf{m}_n^1 \\ \lambda_1^2 \mathbf{m}_1^2 & \lambda_2^2 \mathbf{m}_2^2 & \dots & \lambda_n^2 \mathbf{m}_n^2 \\ \vdots & \vdots & \ddots & \vdots \\ \lambda_1^m \mathbf{m}_1^m & \lambda_2^m \mathbf{m}_2^m & \dots & \lambda_n^m \mathbf{m}_n^m \end{pmatrix}}_{\mathbf{M}} = \underbrace{\begin{pmatrix} \mathbf{P}^1 \\ \mathbf{P}^2 \\ \vdots \\ \mathbf{P}^m \end{pmatrix}}_{\mathbf{P}} \underbrace{\begin{pmatrix} \mathbf{X}_1 & \mathbf{X}_2 & \dots & \mathbf{X}_n \end{pmatrix}}_{\mathbf{S}}$$

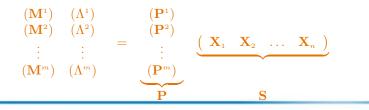








- Collect measurements in one image $\mathbf{M}^i = [\mathbf{m}_1^i \quad \mathbf{m}_2^i \quad \dots \quad \mathbf{m}_n^i]$
- Collect projective depths per camera Λⁱ = diag(λⁱ₁, λⁱ₂,..., λⁱ_n).





$\mathbf{M}^{\scriptscriptstyle 1} \Lambda^{\scriptscriptstyle 1}$	=	$\mathbf{P}^{1}\mathbf{S}$
${f M}^2 \Lambda^2$	=	$\mathbf{P}^{2}\mathbf{S}$
:	1	:
$\mathbf{M}^{m}\Lambda^{m}$	=	$\mathbf{P}^{m}\mathbf{S}$

- \mathbf{M}^i are known, but Λ^i, \mathbf{P}^i and \mathbf{S} are unknown.
- **PS** has rank 4: product of a $3m \times 4$ and a $4 \times n$ matrices .
- Assume that Λ^i are known, then **PS** can be computed.
 - Use the singular value decomposition: $\mathbf{PS} = \mathbf{U} \Sigma \mathbf{V}^{\mathsf{T}}$
 - In the noise-free case $\Sigma = diag(\sigma_1, \sigma_2, \sigma_3, \sigma_4, 0, \dots, 0)$
 - A reconstruction is obtained by setting:
 - $\mathbf{P} =$ the first 4 columns of $\mathbf{U}\Sigma$.
 - $\mathbf{S} = \text{the first } 4 \text{ rows of } \mathbf{V}^{\top}.$



$$\left(egin{array}{c} \mathbf{M}^1 \Lambda^1 \ \mathbf{M}^2 \Lambda^2 \ dots \ \mathbf{M}^m \Lambda^m \end{array}
ight) \hspace{1.5cm} = \hspace{1.5cm} \mathbf{PS}$$

- \mathbf{M}^i are known, but Λ^i, \mathbf{P}^i and \mathbf{S} are unknown.
- **PS** has rank 4: product of a $3m \times 4$ and a $4 \times n$ matrices .
- Assume that Λ^i are known, then **PS** can be computed.
 - Use the singular value decomposition: $\mathbf{PS} = \mathbf{U} \Sigma \mathbf{V}^{\mathsf{T}}$
 - In the noise-free case $\Sigma = diag(\sigma_1, \sigma_2, \sigma_3, \sigma_4, 0, \dots, 0)$
 - A reconstruction is obtained by setting:
 - $\mathbf{P} =$ the first 4 columns of $\mathbf{U}\Sigma$.
 - $\mathbf{S} = \text{the first } 4 \text{ rows of } \mathbf{V}^{\top}.$



- When Λ^i are unknown the following algorithm can be used:
 - 1 Normalize image data using isotropic scaling.



- When Λ^i are unknown the following algorithm can be used:
 - 1 Normalize image data using isotropic scaling.
 - 2 Initialize $\lambda_j^i = 1$ (e.g. set $\lambda_j^i = 1$, affine approximation).



- When Λ^i are unknown the following algorithm can be used:
 - 1 Normalize image data using isotropic scaling.
 - 2 Initialize $\lambda_i^i = 1$ (e.g. set $\lambda_i^i = 1$, affine approximation).
 - Orrmalize the depths (αⁱβ_jλⁱ_j)mⁱ_j = (αⁱPⁱ)(β_jX_j). The closer λⁱ_j = 1, the error being minimized represents better the geometric distance. Heuristic:
 - multiply each row of \mathbf{P}^i by an α^i so that it has unit norm.
 - Do the same with β_j and the columns of \mathbf{X}_j



- When Λ^i are unknown the following algorithm can be used:
 - 1 Normalize image data using isotropic scaling.
 - 2 Initialize $\lambda_j^i = 1$ (e.g. set $\lambda_j^i = 1$, affine approximation).
 - **3** Normalize the depths $(\alpha^i \beta_j \lambda_j^i) \mathbf{m}_j^i = (\alpha^i \mathbf{P}^i)(\beta_j \mathbf{X}_j)$.
 - 4 Factorize \mathbf{M} and obtain an estimate of \mathbf{P} and \mathbf{S} .



- When Λ^i are unknown the following algorithm can be used:
 - 1 Normalize image data using isotropic scaling.
 - 2 Initialize $\lambda_j^i = 1$ (e.g. set $\lambda_j^i = 1$, affine approximation).
 - **3** Normalize the depths $(\alpha^i \beta_j \lambda_j^i) \mathbf{m}_j^i = (\alpha^i \mathbf{P}^i)(\beta_j \mathbf{X}_j)$.
 - 4 Factorize \mathbf{M} and obtain an estimate of \mathbf{P} and \mathbf{S} .
 - **5** If σ_5 is sufficiently small then STOP.



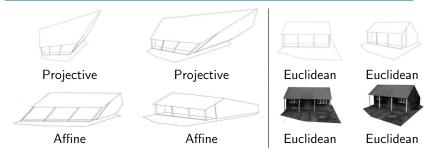
- When Λ^i are unknown the following algorithm can be used:
 - 1 Normalize image data using isotropic scaling.
 - 2 Initialize $\lambda_j^i = 1$ (e.g. set $\lambda_j^i = 1$, affine approximation).
 - **3** Normalize the depths $(\alpha^i \beta_j \lambda_j^i) \mathbf{m}_j^i = (\alpha^i \mathbf{P}^i)(\beta_j \mathbf{X}_j)$.
 - 4 Factorize \mathbf{M} and obtain an estimate of \mathbf{P} and \mathbf{S} .
 - **5** If σ_5 is sufficiently small then STOP.
 - **6** Use m, P and S to estimate Λ^i from the camera equations (linearly) $\mathbf{m}^i \Lambda^i = \mathbf{P}^i \mathbf{S}$



- When Λ^i are unknown the following algorithm can be used:
 - 1 Normalize image data using isotropic scaling.
 - 2 Initialize $\lambda_j^i = 1$ (e.g. set $\lambda_j^i = 1$, affine approximation).
 - **3** Normalize the depths $(\alpha^i \beta_j \lambda_j^i) \mathbf{m}_j^i = (\alpha^i \mathbf{P}^i)(\beta_j \mathbf{X}_j)$.
 - 4 Factorize \mathbf{M} and obtain an estimate of \mathbf{P} and \mathbf{S} .
 - **5** If σ_5 is sufficiently small then STOP.
 - **6** Use **m**, **P** and **S** to estimate Λ^i from the camera equations (linearly) $\mathbf{m}^i \Lambda^i = \mathbf{P}^i \mathbf{S}$
 - **7** GOTO 3.
- In general the algorithm minimizes a proximity measure $Prox(\Lambda, \mathbf{P}, \mathbf{S}) = \sigma_5$.
- Convergence is not guaranteed.
- Note that structure and motion are recovered up to an arbitrary projective transformation.



Euclidean Update



- The affine and perspective reconstructions may be upgraded to a metric reconstruction by:
 - Supplying metric information on the scene.
 - Using auto-calibration methods.
 - A combination of the two.
 - Hartley Zisserman Chap 10.



Outline

1 Structure from Motion (SFM) with Uncalibrated Cameras

Non Euclidean SFM Batch Algorithms Affine Factorization Orthographic Factorization Perspective Factorization

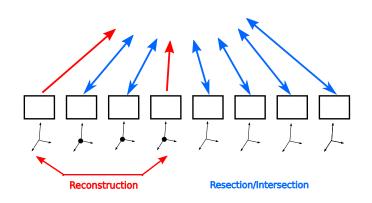
Sequential Algorithms

Hierarchical Algorithms

2 Applications



Sequential Algorithms





Sequential Algorithms

- Register each view in turn.
- Pick a "small" number of views and compute a partial 3D model using e.g. factorization.
- Repeat until the 3D model is complete.
 - Pick an unregistered view and apply <u>resection</u>, i.e. compute the camera matrix. The view must share sufficiently many points with the partial 3D model.
 - Apply triangulation (intersection) to reconstruct new 3D features appearing in the latest registered view.



Sequential Algorithms

- ProsRobustness to blunders is easily incorporatedOn-line processing
- Cons The error in the initial partial 3D model conditions the final complete 3D model, i.e. it may make the 3D model drift away from the optimal one.
- Note: If computational cost is not an important criteria, Bundle Adjustment is launched in the inner loop to prevent drifting.



Outline

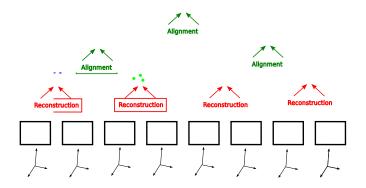
1 Structure from Motion (SFM) with Uncalibrated Cameras

Non Euclidean SFM Batch Algorithms Affine Factorization Orthographic Factorization Perspective Factorization Sequential Algorithms Hierarchical Algorithms

2 Applications



Hierarchical Algorithms





Hierarchical Algorithms

- **Split** the image sequence into subsequences [Fitzgibbon et al., 1998; Nistr 2000].
- **Reconstruct** a partial 3D model from each subsequence using e.g. factorization.
- Hierarchically **merge** the partial 3D models (by computing a 3D homography, e.g. [Csurka et al., 1999]).
- This approach distributes the error over the entire sequence and can be easily made **robust**.



Extensions

- Extension to **paraperspective** cameras [Poelman and Kanade, 1993].
- Other **features** (lines and conics) [Kahl and Heyden, 1998 ; Quan, 1997].
- Extension to **projective** cameras [Sturm and Triggs, 1996]. The projective depths of each image point are recovered before factorization and the algorithm does not longer minimize the reprojection error.
- Missing data [Jacobs, 1997 ; Martinec and Pajdla, 2002].
- Multibody [Costeira and Kanade, 1995].
- Deformable [Bregler et al., 2000].



Recall: SFM Method Overview

- Initialization: Compute a "good enough" sub-optimal estimate.
 - Batch.
 - Sequential.
 - Hierarchical algorithms.
- **2** Bundle Adjustment (Optional):
 - Non-linear minimization of the reprojection error (discrepancy between measured and predicted feature coordinates).
- **3** Self-Calibration.



Problem Statement

- 3D Points X_j, with
 - with $j = \{1, \ldots, n\}$
 - *n* points.
- viewed by a set of cameras \mathbf{P}^i , with
 - $i = \{1, ..., m\}$
 - *m* views.

Problem: Given the projections \mathbf{x}_{j}^{i} of the *n* points on the *m* cameras, find:

- The set of camera matrices $\widehat{\mathbf{P}}^i$
- and the set of points $\mathbf{\hat{X}}_{j}$

such that:

$$\widehat{\mathbf{P}}^i \widehat{\mathbf{X}}_j = \mathbf{x}^i_j$$



Noisy Measurements

• If the image measurements are noisy, then the projection equation is not satisfied exactly.

 $\widehat{\mathbf{P}}^i \widehat{\mathbf{X}}_j \neq \mathbf{x}_j^i$

• Use <u>Maximum Likelihood</u> estimation assuming noise is Gaussian.



Maximum Likelihood

- Estimate projection matrices $\hat{\mathbf{P}}^i$ and 3D points $\hat{\mathbf{X}}_j$ which project **exactly** to <u>corrected</u> image points $\hat{\mathbf{x}}^i_j$
- while minimizing the distance between the estimated $\hat{\mathbf{x}}_{j}^{i}$ and the measured \mathbf{x}_{j}^{i} points for every view.

$$\min_{\hat{\mathbf{P}}^{i}, \hat{\mathbf{X}}_{j}} \sum_{ij} d(\hat{\mathbf{P}}^{i} \hat{\mathbf{X}}_{j}, \mathbf{x}_{j}^{i})^{2}$$

• where $d(\mathbf{x}, \mathbf{y})$ is the geometric image distance between homogeneous points \mathbf{x} and \mathbf{y} .



Bundle Adjustment

$$\min_{\hat{\mathbf{P}}^i, \hat{\mathbf{X}}_j} \sum_{ij} d(\,\hat{\mathbf{P}}^i \hat{\mathbf{X}}_j, \, \mathbf{x}_j^i \,)^2$$

 $\frac{\min_{\hat{\mathbf{P}}^{i}, \hat{\mathbf{X}}_{j}} \cdots}{\text{Adjust the bundle of rays}}$ between each camera center and the set of 3D points. $\frac{\min_{\hat{\mathbf{P}}^{i}, \hat{\mathbf{X}}_{j}} \cdots}{\text{Adjust the bundle of rays}}$ between each 3D point and the set of camera centers.



Non-linear Least Squares

Assume a problem can be modeled with a parameterized function f (parameters **p**) such that:

$\hat{\mathbf{x}} = f(\mathbf{p})$

LSQ optimization seeks the parameters ${\bf p}$ that minimize the difference between the measure ${\bf x}$ and estimation $\hat{{\bf x}}$:

 $\arg\min_{\mathbf{p}}||\mathbf{x} - f(\mathbf{p})||$

- Iterative optimization algorithms:
 - Newton.
 - Levenberg-Marquardt
 - Sparse Levenberg-Marquardt



Number of parameters to optimize

- Each camera matrix \mathbf{P}^i has 11 DoFs.
- There are *m* views.
- Each point \mathbf{X}_j has 3 DoFs.
- There are *n* points.

There are 3n + 11m parameters to optimize !!!! (This is a lower bound, it can be more due to over-parameterization)

• e.g. when using Levenberg Marquardt, matrices of $(3n + 11m) \times (3n + 11m)$ have to be factored or inverted, which is computationally expensive.



Practical Implementation

- Initialization
 - Use factorization for initialization.
 - Use available information:
 - e.g. coplanarity leads to a closed form solution.
- Tackle the size of the problem by:
 - Reducing the number of views *m* or the number of points *n*.
 - Do not include all the points or all the views. These can be then computed by resection or triangulation.
 - Partition the data, e.g. hierarchical approach.
 - Interleave: iterate between minimizing the projection error by:
 - varying the entries of the cameras $\hat{\mathbf{P}}^i$.
 - varying the entries of the points X^j
 - Use sparse methods.



Bundle Adjustment

Used as a final step of any reconstruction.

- Pros Provides ML estimate.
 - Tolerant to missing data.
 - Assigns covariances to each measure.
 - Can be extended to include priors and constraints on camera parameters and point positions.
- Cons: It requires a good initialization.
 - It can become an extremely large minimization problem.



Recall

A 3×4 projection matrix ${f P}$ can be decomposed into

$\mathbf{P} \propto \mathbf{K} [\mathbf{R} \quad \mathbf{t}]$

 $({\bf R};t)$ is the pose or extrinsic parameters ${\bf K}$ is the calibration or intrinsic parameters

$$\mathbf{K} = \left(\begin{array}{ccc} \alpha f & sf & u_0 \\ 0 & f & v_0 \\ 0 & 0 & 1 \end{array} \right)$$

f is the focal length (u_0, v_0) is the principal point α is the aspect ratio s is the skew



Problem Statement

• The projective 3D model is defined up to a projective transformation

 $\mathbf{P}^{i}\mathbf{X}_{j} \propto \mathbf{P}^{i}\mathbf{H}\mathbf{H}^{-1}\mathbf{X}_{j} = \mathbf{P}^{i0}\mathbf{X}_{j}^{0}$

where ${\bf H}$ is a 3D (4 \times 4) homography, with $\det({\bf H})={\bf 0}$ and 15 parameters.

- The goal is to obtain a <u>Euclidean</u> 3D model defined up to a similarity (7 parameters).
- The number of unknowns is thus 15 7 = 8
- We are looking for a projective transformation ${\bf Z}$ such that:
 - **P**^{*i*}**Z** are projection matrices
 - $\mathbf{Z}^{-1}\mathbf{X}_{j}$ are 3D points

in a <u>Euclidean</u> coordinate frame.



Internal Camera Calibration

The internal camera calibration can be computed from prior knowledge (Chapter 19):

- on the scene, e.g. right angles, equal lengths.
- on the camera motion, e.g. pure translation, stereo rig.
- on the intrinsic parameters themselves:
 - Assume they are all unknown and constant.
 - Varying focal length calibration [Triggs, 1997 ; Pollefeys et al., 1998].

The estimated internal camera parameters allow us to compute a metric reconstruction from initially uncalibrated images



Outline

Structure from Motion (SFM) with Uncalibrated Cameras Non Euclidean SFM Batch Algorithms Affine Factorization Orthographic Factorization Perspective Factorization Sequential Algorithms Hierarchical Algorithms

2 Applications



Example Applications






Automatic reconstruction of piecewise planar models from multiple views [Baillard,Zisserman-CVPR1999]



Example Applications



Creating 3D models with a simple webcam [Pan, Reitmayr, Drummond - BMVC 2009]



Comercial Software

- 2d3 (www.2d3.com)
 - Boujou (camera tracking)
 - SteadyMove (video stabilizer)
 - . . .
- Realviz (bought by Autodesk)
 - MatchMover (camera tracking)
 - Stitcher (image mosaicing)
 - ImageModeler (computer-aided 3D models from images)
 - . . .
- Google Street view
- Microsoft Fototurism



Autostitch



http://people.cs.ubc.ca/~mbrown/autostitch/autostitch.html



Street View



 $http://www.talkmunich.com/services/munich_map.php$



Bundler

Bundler: Structure from Motion for Unordered Image Collections





Photo Tourism





Photosynth



http://photosynth.net/



Outline

Structure from Motion (SFM) with Uncalibrated Cameras Non Euclidean SFM Batch Algorithms Affine Factorization Orthographic Factorization Perspective Factorization Sequential Algorithms Hierarchical Algorithms

2 Applications