

# **3D Computer Vision II**

## **Reminder** Camera Models

Nassir Navab

based on a course given at UNC by Marc Pollefeys & the book "Multiple View Geometry" by Hartley & Zisserman

October 21, 2010

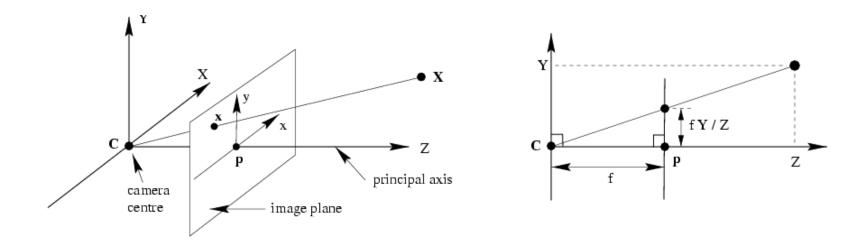


#### **Outline – Camera Models**

- Geometric Parameters of a Finite Camera
- Projective Camera Model
  - Camera Center, Principal Plane, Axis Plane, Principal Point, Principal Ray
  - Decomposition of Camera Matrix
- Cameras at Infinity
- Other Camera Models (Pushbroom and Line Cameras)



#### **Pinhole Camera Model**

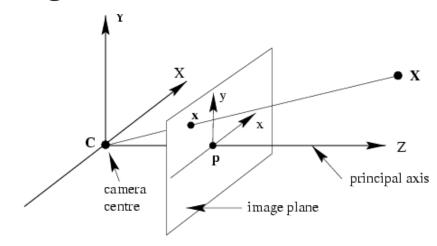


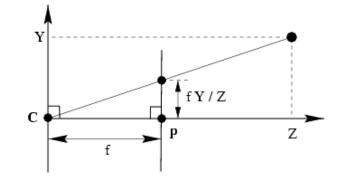
- Mapping between 3D world and 2D image
- Central projection
- Models are described in matrices with particular properties

 $(X, Y, Z)^{T} \mapsto (x, y)^{T}$ 



#### **Homogeneous Coordinates**



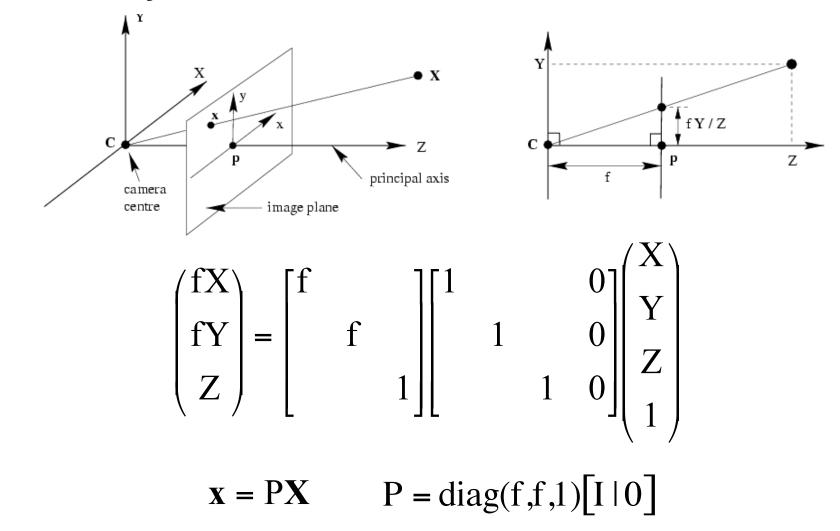


$$(X, Y, Z, 1)^{\mathrm{T}} \mapsto (x, y, z)^{\mathrm{T}}$$

$$\begin{pmatrix} X \\ Y \\ Z \\ 1 \end{pmatrix} \mapsto \begin{pmatrix} x \\ y \\ z \end{pmatrix} = \begin{pmatrix} fX \\ fY \\ Z \end{pmatrix} = \begin{bmatrix} f & & 0 \\ f & & 0 \\ & & 1 & 0 \end{bmatrix} \begin{pmatrix} X \\ Y \\ Z \\ & & 1 & 0 \end{bmatrix} \begin{pmatrix} X \\ Y \\ Z \\ 1 \end{pmatrix}$$

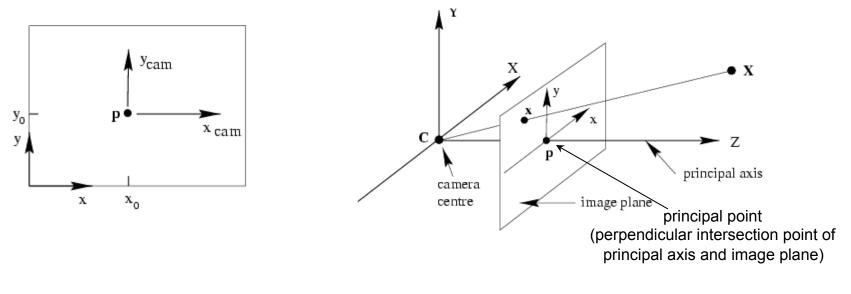


#### **Central Projection**





#### **Principal Point Offset**



$$(X, Y, Z)^{T} \mapsto (fX/Z + p_x, fY/Z + p_y)^{T}$$

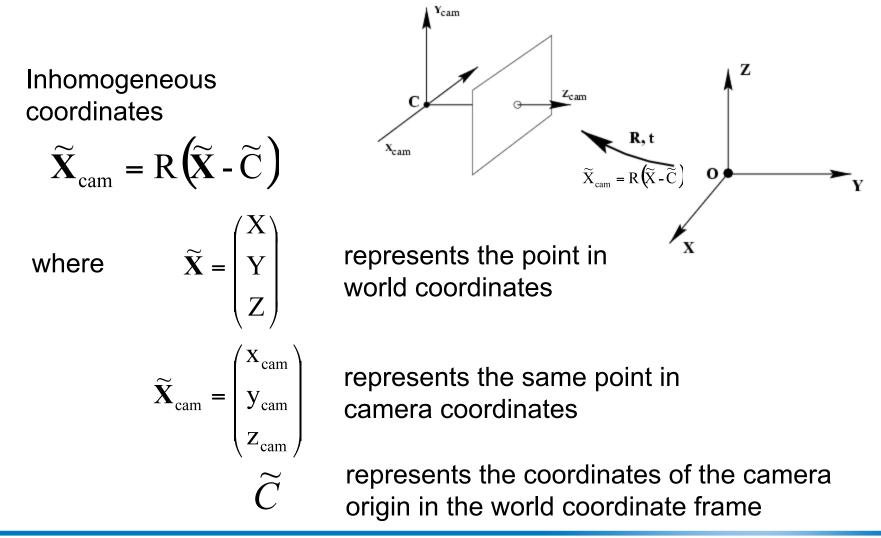
where  $(p_x, p_y)^T$ are the coordinates of the principal point



#### **Principal Point Offset**

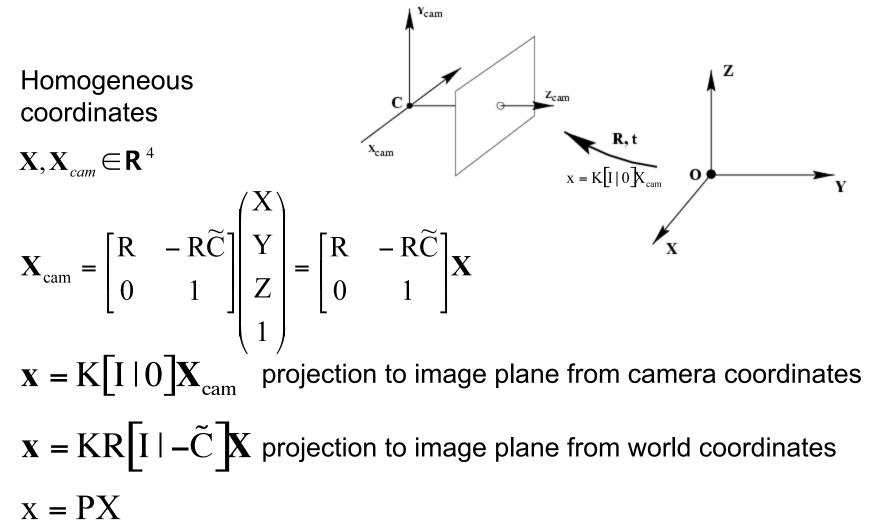


#### **Camera Rotation and Translation**



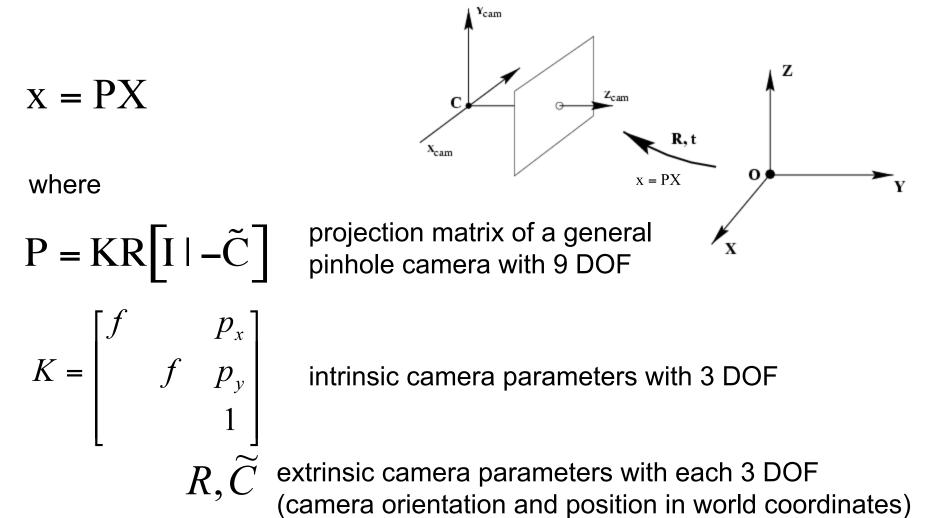


#### **Camera Rotation and Translation**



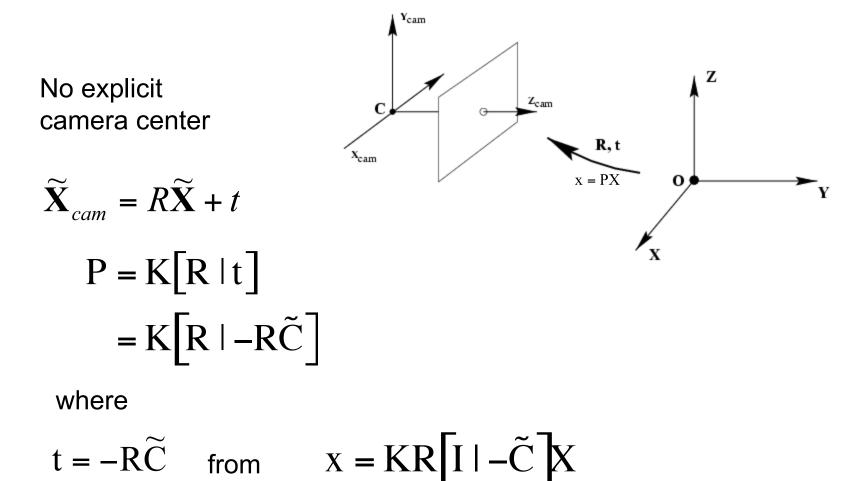


#### **Extrinsic and Intrinsic Parameters**



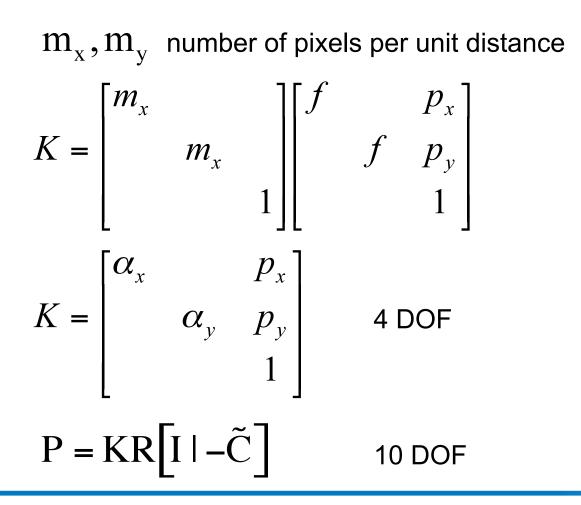


#### **Camera Rotation and Translation**






#### **CCD** Cameras – Non-Square Pixels









#### **Skew Parameter**

S skew parameter

$$K = \begin{bmatrix} \alpha_x & s & p_x \\ & \alpha_y & p_y \\ & & 1 \end{bmatrix} \quad 5 \text{ DOF}$$

 $P = KR \begin{bmatrix} I & -\tilde{C} \end{bmatrix}$  finite projective camera with 11 DOF



### Finite Projective Camera – Summary

 $\mathbf{x} = \mathbf{P}\mathbf{X}$  $\mathbf{P} = \begin{vmatrix} \alpha_x & s & p_x \\ & \alpha_x & p_y \\ & & 1 \end{vmatrix} \begin{bmatrix} \mathbf{R} & -\mathbf{R}\widetilde{\mathbf{C}} \\ \mathbf{0} & 1 \end{bmatrix} \quad \begin{array}{c} \text{projection matrix} \\ 11 \text{ DOF (5+3+3)} \\ \end{array}$  $= \operatorname{KR}_{I} \left[ I \mid -\widetilde{C} \right]$ 

non-singular



#### **Finite Projective Camera – Decomposition of P**

non-singular 3x3 matrix (8 DOF)

$$P = KR[I | -\tilde{C}]$$
$$P = M[I | -\tilde{C}]$$

M = KR

decompose projection matrix P in K,R,C

$$P = [M | p_4] [K,R] = RQ(M) \widetilde{C} = -M^{-1}p_4$$
  
RQ matrix  
decomposition



## **Finite Projective Camera – Summary**

$$P = KR[I | -\tilde{C}]$$
  
= M[I | - $\tilde{C}$ ] where  $P \in \mathbf{R}^{3 \times 4}$ 

- Camera matrices P are identical with the set of homogeneous 3x4 matrices for which the left 3x3 sub-matrix is non-singular
- {finite cameras}={Pl det  $M \neq 0$ } ={Pl rank(M)=3}
- If rank(P)=3, but rank(M)<3, then camera at infinity
- if rank(P)<3 the matrix mapping will be a line or a point and not a plane (not a 2D image)



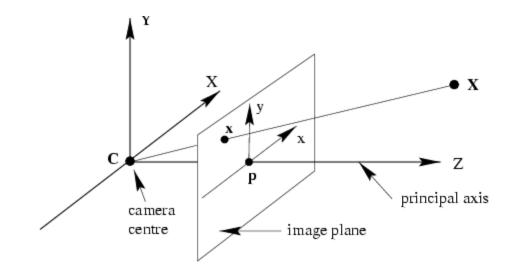
#### **Outline – Camera Models**

- Geometric Parameters of a Finite Camera
- Projective Camera Model
  - Camera Center, Principal Plane, Axis Plane, Principal Point, Principal Ray
  - Decomposition of Camera Matrix
- Cameras at Infinity
- Other Camera Models (Pushbroom and Line Cameras)



#### **Camera Anatomy**

- Camera center
- Column vectors
- Principal plane
- Axis plane
- Principal point
- Principal ray





#### **Camera Center**

$$PC = 0$$
 P has a 1D null-space

we will prove that the 4-vector C is the camera center

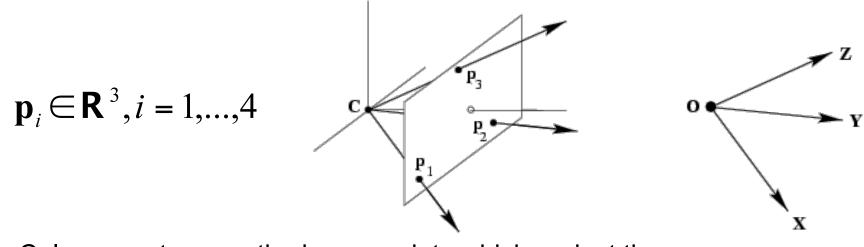
$$X(\lambda) = \lambda A + (1 - \lambda)C \text{ points on a line through A and C}$$
$$x = PX = \lambda PA + (1 - \lambda)PC = \lambda PA \text{ since } PC = 0$$

All 3D points on the line are mapped on the same 2D image point, and thus the line is a ray through the camera center

Finite cameras: 
$$C = \begin{pmatrix} C \\ 1 \end{pmatrix} = \begin{pmatrix} -M^{-1}\mathbf{p}_4 \\ 1 \end{pmatrix}$$
  
Infinite cameras:  $C = \begin{pmatrix} \mathbf{d} \\ 0 \end{pmatrix}, \mathbf{M}\mathbf{d} = 0$ 



#### **Column Vectors**



Column vectors are the image points which project the axis directions (X,Y,Z) and the origin

Example for the image of the y-axis

$$\begin{bmatrix} \mathbf{p}_2 \end{bmatrix} = \begin{bmatrix} \mathbf{p}_1 & \mathbf{p}_2 & \mathbf{p}_3 & \mathbf{p}_4 \end{bmatrix} \begin{bmatrix} 0 & 1 & 0 & 0 \end{bmatrix}^T$$

 $\mathbf{p}_4$  is the image of the world origin



#### **Row Vectors**

$$\mathbf{p}^{i} \in \mathbf{R}^{4}, i = 1,...,3$$

Represent geometrically particular world planes.

$$\mathbf{P} = \begin{bmatrix} p_{11} & p_{12} & p_{13} & p_{14} \\ p_{21} & p_{22} & p_{23} & p_{24} \\ p_{31} & p_{32} & p_{33} & p_{34} \end{bmatrix} = \begin{bmatrix} \mathbf{p}^{1T} \\ \mathbf{p}^{2T} \\ \mathbf{p}^{3T} \end{bmatrix} \text{ row vectors}$$
$$= \begin{bmatrix} \mathbf{p}_1 & \mathbf{p}_2 & \mathbf{p}_3 & \mathbf{p}_4 \end{bmatrix} \text{ column vectors}$$



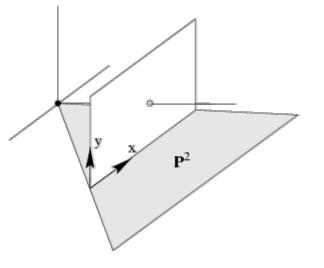
#### **Row Vectors of the Projection Matrix**

 $P^1$  is defined by the camera center and the line x=0 on the image.

 $P^2$  is defined by the camera center and the line y=0 on the image.

Example P<sup>2</sup>

$$\begin{bmatrix} x \\ 0 \\ w \end{bmatrix} = \begin{bmatrix} \mathbf{p}^{1^{\mathsf{T}}} \\ \mathbf{p}^{2^{\mathsf{T}}} \\ \mathbf{p}^{3^{\mathsf{T}}} \end{bmatrix} \begin{bmatrix} X \\ Y \\ Z \\ 1 \end{bmatrix}$$
  
respectively for P<sup>1</sup>



$$\mathbf{p}^{2^{\mathrm{T}}}\mathbf{X} = \mathbf{0}$$
$$\mathbf{p}^{2^{\mathrm{T}}}C = \mathbf{0}$$



#### **Principal Plane**

Plane through camera center and parallel to the image plane.

$$\begin{bmatrix} x \\ y \\ 0 \end{bmatrix} = \begin{bmatrix} p^{1^{\mathsf{T}}} \\ p^{2^{\mathsf{T}}} \\ p^{3^{\mathsf{T}}} \end{bmatrix} \begin{bmatrix} X \\ Y \\ Z \\ 1 \end{bmatrix}$$

points **X** are imaged on the line at infinity

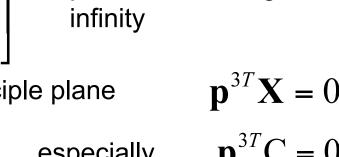
**P**<sup>3</sup>

principal plane

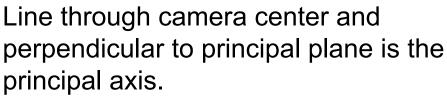
if **X** is on the principle plane

especially

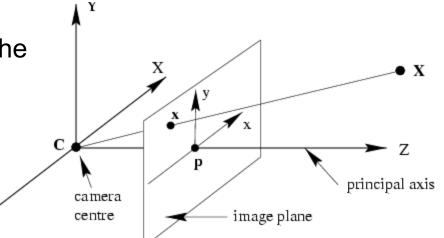
$$\mathbf{p}^{3T}\mathbf{X} = \mathbf{0}$$
$$\mathbf{p}^{3T}\mathbf{C} = \mathbf{0}$$



## **Principal Point**



Intersection of the principal axis with the image plane is the principal point.



AM

 $\hat{\mathbf{P}}^3 = (p_{31} \quad p_{32} \quad p_{33} \quad 0)^{\mathrm{T}}$  normal direction to principal plane

principal point

$$\mathbf{X}_{0} = \mathbf{P}\hat{\mathbf{P}}^{3} = \mathbf{M}\mathbf{m}^{3} \quad \text{where} \quad \mathbf{P} = \begin{bmatrix} \mathbf{M} \mid \mathbf{p}_{4} \end{bmatrix}$$
  
and  $\mathbf{m}^{3^{T}}$  third row of M



### **Principal Axis Vector**

Ambiguity that principal axis points towards the front of the camera (positive direction)

$$\mathbf{X} = \mathbf{P}_{cam} \mathbf{X}_{cam} = \mathbf{K} \begin{bmatrix} \mathbf{I} & \mathbf{0} \end{bmatrix} \mathbf{X}_{cam}$$

$$P_{cam} \mapsto kP_{cam} \quad v \mapsto k^4 v$$

$$\mathbf{P} = k\mathbf{K}\mathbf{R}\left[\mathbf{I} \mid -\tilde{\mathbf{C}}\right] = \left[\mathbf{M} \mid \mathbf{p}_{4}\right]$$

tive 
$$c$$
  $p_3$   $m^3$  or  $-m^3$   
 $p_1$   $p_2$   $m^3$  or  $-m^3$   
 $V = det(K)k^3 = (0,0,1)^T$ 

towards the front of the camera

direction unaffected by scaling

since 
$$det(R) > 0$$
  
  $v = det(M)m^{3}$ 



#### **Forward Projection**

Maps a point in space on the image plane 
$$\mathbb{P}^3 \rightarrow \mathbb{P}^2$$

$$x = PX$$

Vanishing points

$$\mathbf{D} = (\mathbf{d}^{\mathrm{T}}, \mathbf{0})^{\mathrm{T}}$$

$$\mathbf{x} = \mathbf{P}\mathbf{D} = \left[\mathbf{M} \mid \mathbf{p}_4\right]\mathbf{D} = \mathbf{M}\mathbf{d}$$

Only M affects the projection of vanishing points



27

#### **Back-Projection to Rays**

Points on the reconstructed ray

PC = 0 camera center C  

$$X = P^{+}x$$
  $P^{+} = P^{T}(PP^{T})^{-1}$   $PP^{+} = I$   
(pseudo-inverse)

Ray is the line formed by those two points

$$X(\lambda) = P^{+}x + \lambda C$$

$$D = \left( \left( M^{-1}x \right)^{T}, 0 \right)^{T} \text{ intersection of the ray with the plane at infinity}$$

$$X(\mu) = \mu \left( \frac{M^{-1}x}{0} \right) + \left( -\frac{M^{-1}p_{4}}{1} \right) = \left( \frac{M^{-1}(\mu x - p_{4})}{1} \right)$$
3D Computer Vision II - Camera Models



m 3

X.m<sup>3</sup>

х

### **Depth of Points**

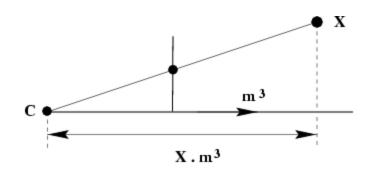
$$w = P^{3^{T}}X = P^{3^{T}}(X - C) = m^{3^{T}}(\widetilde{X} - \widetilde{C})$$
(PC=0) (dot product)

С

If det M > 0;  $||m^3|| = 1$ , then m<sup>3</sup> unit vector pointing in positive axis direction

Suppose  $P(X, Y, Z, T)^{T} = w(x, y, 1)^{T}$ . Then  $depth(X; P) = \frac{sign(detM)w}{T \|m^{3}\|}$  **Depth of Points: Examples** 





depth(X;P) = 
$$\frac{\text{sign}(\text{detM})w}{\|m^3\|}$$

 $P(X, Y, Z, I)^{\mathrm{T}} = w(x, y, I)^{\mathrm{T}}$ 

 $\mathbf{x} = \mathbf{P}\mathbf{X} \qquad \mathbf{x} = \mathbf{P}\mathbf{X}$  $\mathbf{P} = \begin{bmatrix} \mathbf{I} \mid \mathbf{0} \end{bmatrix} \qquad \mathbf{P} = \mathbf{R}\begin{bmatrix} \mathbf{I} \mid -\tilde{\mathbf{C}} \end{bmatrix}$  $depth(X;P) = Z \qquad depth(X;P) = \mathbf{R}^{3^{T}}(\tilde{X} - \tilde{\mathbf{C}})$ 



#### **Outline – Camera Models**

- Geometric Parameters of a Finite Camera
- Projective Camera Model
  - Camera Center, Principal Plane, Axis Plane, Principal Point, Principal Ray
  - Decomposition of Camera Matrix
- Cameras at Infinity
- Other Camera Models (Pushbroom and Line Cameras)



#### **Camera Matrix Decomposition**

Finding the camera center C

PC = 0

numerically: find right null-space by SVD of P

$$\mathbf{P}^{3\mathbf{x}4} = \mathbf{U}^{3\mathbf{x}4}\mathbf{D}^{4\mathbf{x}4}\mathbf{V}^{4\mathbf{x}4^{\mathrm{T}}} \rightarrow \mathbf{P}^{3\mathbf{x}4}\mathbf{V}^{4\mathbf{x}4} = \mathbf{U}^{3\mathbf{x}4}\mathbf{D}^{4\mathbf{x}4} \rightarrow \mathbf{P}\mathbf{V}^{4} = \mathbf{0}$$

Algebraically:

$$X = \det\left(\left[p_{2}, p_{3}, p_{4}\right]\right) \quad Y = -\det\left(\left[p_{1}, p_{3}, p_{4}\right]\right)$$
$$Z = \det\left(\left[p_{1}, p_{2}, p_{4}\right]\right) \quad T = -\det\left(\left[p_{1}, p_{2}, p_{3}\right]\right)$$
$$C = \left(X, Y, Z, T\right)^{\mathrm{T}}$$

where



#### **Camera Matrix Decomposition**

Finding the camera center C

PC = 0

Any plane  $\pi$  going through C will be a linear combination of the three planes defined by the rows of P. Therefore:

$$det([\pi, P^{T}]) = 0$$
  
=  $\pi_{1} det(P_{234}) - \pi_{2} det(P_{134}) + \pi_{3} det(P_{124}) - \pi_{4} det(P_{123})$   
 $X = det([p_{2}, p_{3}, p_{4}]) \quad Y = -det([p_{1}, p_{3}, p_{4}])$   
 $Z = det([p_{1}, p_{2}, p_{4}]) \quad T = -det([p_{1}, p_{2}, p_{3}])$   
where  $C = (X, Y, Z, T)^{T}$ 



#### **Camera Matrix Decomposition**

Finding the camera orientation and internal parameters

$$P = \left[M \mid -M\tilde{C}\right] = K\left[R \mid -R\tilde{C}\right]$$

$$\mathbf{K} = \begin{vmatrix} \alpha_x & s & y_0 \\ 0 & \alpha_y & x_0 \\ 0 & 0 & 1 \end{vmatrix}$$

Decompose M = KR

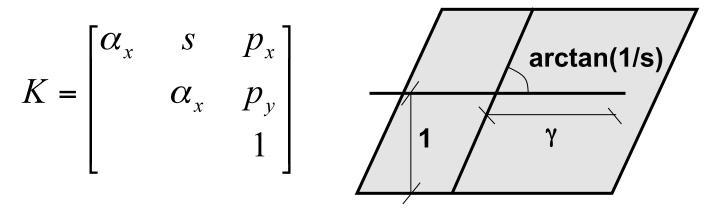
using RQ decomposition

$$=( \ Q \ R)^{-1} = R^{-1} \ Q^{-1}$$

Ambiguity removed by enforcing positive diagonal entries



#### When is Skew Non-zero?



for CCD/CMOS, always s=0

Image from image, s≠0 possible (non coinciding principal axis)

resulting camera: HP where H is a 3x3 homography



#### **Euclidean vs. Projective Spaces**

General projective interpretation  

$$P = \begin{bmatrix} 3 \times 3 \text{ homography} \end{bmatrix} \begin{bmatrix} 1 & 0 & 0 & 0 \\ 0 & 1 & 0 & 0 \\ 0 & 0 & 1 & 0 \end{bmatrix} \begin{bmatrix} 4 \times 4 \text{ homography} \end{bmatrix}$$

- Meaningful decomposition in K,R,t requires Euclidean image and space
- Camera center is still valid in projective space
- Principal plane requires affine image and space
- Principal ray requires affine image and Euclidean space



#### **Outline – Camera Models**

- Geometric Parameters of a Finite Camera
- Projective Camera Model
  - Camera Center, Principal Plane, Axis Plane, Principal Point, Principal Ray
  - Decomposition of Camera Matrix
- Cameras at Infinity
- Other Camera Models (Pushbroom and Line Cameras)



## **Cameras at Infinity**

Cameras with their center lying at infinity

$$P\begin{bmatrix} d\\ 0\end{bmatrix} = 0 \implies det M = 0 \quad M \text{ is singular}$$

Two types of cameras at infinity: Affine and non-affine cameras



## **Affine Cameras**

Definition:

An affine camera is a camera with a camera matrix P in which the last row  $p^{3T}$  is of the form  $(0,0,0,1)^T$ .

$$\mathbf{P} = \begin{bmatrix} p_{11} & p_{12} & p_{13} & p_{14} \\ p_{21} & p_{22} & p_{23} & p_{24} \\ 0 & 0 & 0 & 1 \end{bmatrix}$$

Points at infinity are mapped to points at infinity



#### **Parallel Projections**

$$P_{\infty} = \begin{bmatrix} 1 & 0 & 0 & 0 \\ 0 & 1 & 0 & 0 \\ 0 & 0 & 0 & 1 \end{bmatrix}$$
$$K = \begin{bmatrix} K_{2\times 2} & 0 \\ 0 & 1 \end{bmatrix}$$

canonical representation

calibration matrix

principal point is not defined



$$\mathbf{P}_{\infty} = \begin{bmatrix} 1 & 0 & 0 & 0 \\ 0 & 1 & 0 & 0 \\ 0 & 0 & 0 & 1 \end{bmatrix}$$

dropping the z-coordinate

orthographic projection

$$\mathbf{P}_{\infty} = \begin{bmatrix} \mathbf{r}^{1\mathrm{T}} & t_1 \\ \mathbf{r}^{1\mathrm{T}} & t_2 \\ \mathbf{0} & \mathbf{1} \end{bmatrix}$$
(5dof)

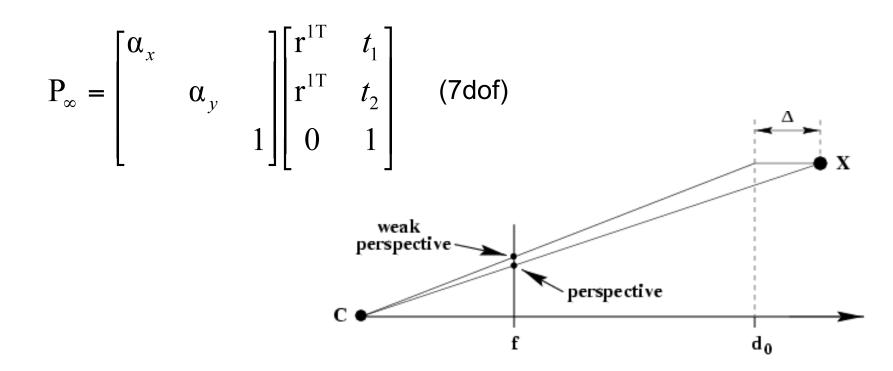


#### scaled orthographic projection

$$\mathbf{P}_{\infty} = \begin{bmatrix} k & & \\ & k & \\ & & 1 \end{bmatrix} \begin{bmatrix} \mathbf{r}^{1\mathrm{T}} & t_1 \\ \mathbf{r}^{1\mathrm{T}} & t_2 \\ \mathbf{0} & 1 \end{bmatrix} = \begin{bmatrix} \mathbf{r}^{1\mathrm{T}} & t_1 \\ \mathbf{r}^{1\mathrm{T}} & t_2 \\ \mathbf{0} & 1/k \end{bmatrix}$$
(6dof)



weak perspective projection





#### Affine camera

$$P_{A} = \begin{bmatrix} \alpha_{x} & s \\ & \alpha_{y} \\ & & 1 \end{bmatrix} \begin{bmatrix} r^{1T} & t_{1} \\ r^{1T} & t_{2} \\ 0 & 1 \end{bmatrix}$$
(8dof) 
$$P_{A} = \begin{bmatrix} m_{11} & m_{12} & m_{13} & t_{1} \\ m_{21} & m_{22} & m_{23} & t_{2} \\ 0 & 0 & 0 & 1 \end{bmatrix}$$
full generality of an affine camera  
$$P_{A} = \begin{bmatrix} 3 \times 3 \text{ affine} \end{bmatrix} \begin{bmatrix} 1 & 0 & 0 & 0 \\ 0 & 1 & 0 & 0 \\ 0 & 0 & 0 & 1 \end{bmatrix} \begin{bmatrix} 4 \times 4 \text{ affine} \end{bmatrix}$$

- Affine camera is a projective camera with principal plane at infinity
- Affine camera maps parallel world lines to parallel image lines
- No center of projection, but direction of projection P<sub>A</sub>D=0



### **General Camera at Infinity**

$$P = [M | p_4]$$
 M is singular, but last row not zero

- Camera center is on plane at infinity
- Principal plane is not plane at infinity
- Images of points at infinity are in general not mapped to infinity on the image plane



### **Summary Camera Models**

- Photometric and radiometric properties of a camera
- Geometric parameters of a finite camera
- Projective cameras
  - Camera anatomy (camera center, principle plane, principle point, and principle axis)
  - Camera matrix decomposition (camera center, orientation, and intrinsic parameter
- Cameras at infinity
  - Affine cameras
  - Non-affine cameras



#### **Literature on Camera Models**

- Chapter 6 in R. Hartley and A. Zisserman, "*Multiple View Geometry*", 2<sup>nd</sup> edition, Cambridge University Press, 2003.
- Chapter 3 in O. Faugeras, "Three-dimensional Computer Vision", MIT Press, 1993.
- Chapter 2 in E. Trucco and A. Verri, "Introductory Techniques for 3-D Computer Vision", Prentice Hall, 1998.
- H. Gernsheim, "The Origins of Photography", *Thames and Hudson*, 1982.
- A. Shashua. "*Geometry and Photometry in 3D Visual Recognition*", Ph.D. Thesis, MIT, Nov. 1992. AITR-1401.