

# 3D Computer Vision Camera Models II

#### Nassir Navab

based on a course given at UNC by Marc Pollefeys & the book "Multiple View Geometry" by Hartley & Zisserman

July 12, 2012

chair for computer aided medical procedures

department of computer science | technische universität münchen



#### **Outline of the Computer Vision Lecture**

#### Projective Geometry and Transformations

- Transformations with homogeneous coordinates
- 2D projective geometry
- 3D projective geometry
- 1D projective geometry

#### **Estimation**

- Direct and Iterative Estimation
- DLT Algorithm
- Cost Functions
- Robust Estimation (RANSAC)

#### Algorithm Evaluation and Error Analysis

- Statistics, Error Propagation

#### **Camera Geometry**

- Camera Models
- Camera Calibration

#### **Advanced Estimation**

- Bundle Adjustment
- Iterative Closest Point (ICP)

#### **Single-View Geometry**

**Two-View Geometry** 

- Epipolar Geometry / Fundamental

- 3D Reconstruction of Cameras and

Matrix / Essential Matrix

Structure

#### Three-View Geometry

- Trifocal Tensor
- Computation of the Trifocal Tensor

#### **N-View Geometry**

- N-Linearities and Multiple View Tensors
- N-View Computational Methods
- Factorization
- Structure From Motion



## Outline – Camera Model

- History of Camera (Camera Obscura)
- Intensity Images
- Geometric Parameters of a Finite camera
- Projective Camera
  - Camera Center, Principal Plane, Axis Plane, Principal Point, Principal Ray
  - Decomposition of Camera Matrix
- Cameras at Infinity
- Other Camera Models (Pushbroom and Line Cameras)



## **Cameras at Infinity**

#### Cameras with its center lying at infinity

$$P\begin{bmatrix} d\\ 0\end{bmatrix} = 0 \Rightarrow det M = 0 \quad \text{M is singular}$$

Two types of cameras at infinity: Affine and non-affine cameras



## Affine Cameras

#### Definition:

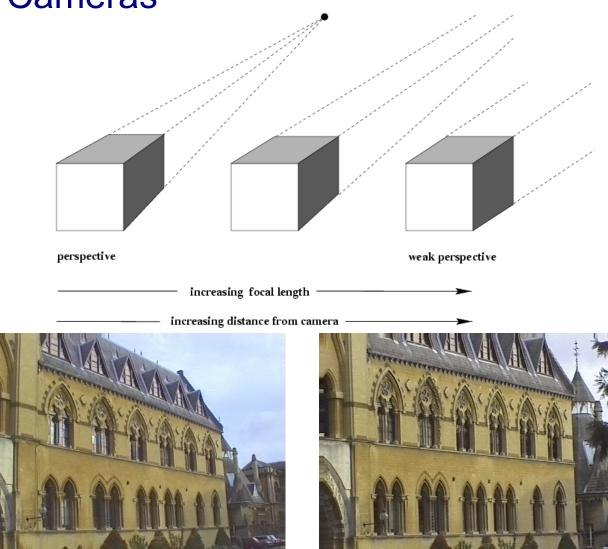
An affine camera is a camera with a camera matrix P in which the last row  $p^{3T}$  is of the form  $(0,0,0,1)^T$ .

$$\mathbf{P} = \begin{bmatrix} p_{11} & p_{12} & p_{13} & p_{14} \\ p_{21} & p_{22} & p_{23} & p_{24} \\ 0 & 0 & 0 & 1 \end{bmatrix}$$

points at infinity are mapped to points at infinity



#### **Affine Cameras**





### **Affine Cameras**

$$P_{0} = KR[I | -\widetilde{C}] = K\begin{bmatrix} r^{1T} & -r^{1T}\widetilde{C} \\ r^{2T} & -r^{2T}\widetilde{C} \\ r^{3T} & -r^{3T}\widetilde{C} \end{bmatrix}$$

 $d_0 = -r^{3T} \widetilde{C}$  distance of the world origin from the camera center in direction of the principle ray

$$\mathbf{P}_{t} = \mathbf{K} \begin{bmatrix} \mathbf{r}^{1\mathrm{T}} & -\mathbf{r}^{1\mathrm{T}} \left( \widetilde{\mathbf{C}} - t\mathbf{r}^{3} \right) \\ \mathbf{r}^{2\mathrm{T}} & -\mathbf{r}^{2\mathrm{T}} \left( \widetilde{\mathbf{C}} - t\mathbf{r}^{3} \right) \\ \mathbf{r}^{3\mathrm{T}} & -\mathbf{r}^{3\mathrm{T}} \left( \widetilde{\mathbf{C}} - t\mathbf{r}^{3} \right) \end{bmatrix} = \mathbf{K} \begin{bmatrix} \mathbf{r}^{1\mathrm{T}} & -\mathbf{r}^{1\mathrm{T}} \widetilde{\mathbf{C}} \\ \mathbf{r}^{2\mathrm{T}} & -\mathbf{r}^{2\mathrm{T}} \widetilde{\mathbf{C}} \\ \mathbf{r}^{3\mathrm{T}} & -\mathbf{r}^{3\mathrm{T}} \left( \widetilde{\mathbf{C}} - t\mathbf{r}^{3} \right) \end{bmatrix}$$

modifying  $p_{34}$  corresponds to moving along principal ray




combine tracking back and zooming

$$P_{t} = K \begin{bmatrix} d_{t} / d_{0} & & \\ & d_{t} / d_{0} & \\ & & 1 \end{bmatrix} \begin{bmatrix} r^{1T} & -r^{1T} \widetilde{C} \\ r^{2T} & -r^{2T} \widetilde{C} \\ r^{3T} & d_{t} \end{bmatrix}$$
$$= \frac{d_{t}}{d_{0}} K \begin{bmatrix} r^{1T} & -r^{1T} \widetilde{C} \\ r^{2T} & -r^{2T} \widetilde{C} \\ r^{3T} d_{0} / d_{t} & d_{0} \end{bmatrix}$$
$$P_{\infty} = \lim_{t \to \infty} P_{t} = K \begin{bmatrix} r^{1T} & -r^{1T} \widetilde{C} \\ r^{2T} & -r^{2T} \widetilde{C} \\ r^{2T} & -r^{2T} \widetilde{C} \\ 0 & d_{0} \end{bmatrix}$$

camp | department of computer science | technische universität münchen | July 12, 2012

magnification factor  $k=d_t/d_0$  remains fixed



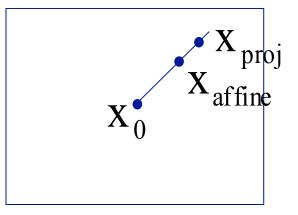


# **Error in Employing Affine Cameras**

 $X = \begin{pmatrix} \alpha r^1 + \beta r^2 \\ 1 \end{pmatrix}$  point on plane parallel to principal plane and through origin, then  $P_0 X = P_t X = P_{\infty} X$ 

$$X = \begin{pmatrix} \alpha r^{1} + \beta r^{2} + \Delta r^{3} \\ 1 \end{pmatrix} gedies$$
$$X_{\text{proj}} = P_{0}X = K \begin{pmatrix} \widetilde{x} \\ \widetilde{y} \\ d_{0} + \Delta \end{pmatrix}$$
$$X_{\text{affine}} = P_{\infty}X = K \begin{pmatrix} \widetilde{x} \\ \widetilde{y} \\ d_{0} \end{pmatrix}$$

general points (not on the parallel plane) with distance  $\triangle$  from the plane





$$K = \begin{bmatrix} K_{2\times 2} & \widetilde{x}_{0} \\ \widetilde{0}^{T} & 1 \end{bmatrix}$$

$$x_{\text{proj}} = \begin{pmatrix} K_{2\times 2}\widetilde{x} + (d_{0} + \Delta)\widetilde{x}_{0} \\ d_{0} + \Delta \end{pmatrix} \qquad x_{\text{affine}} = \begin{pmatrix} K_{2\times 2}\widetilde{x} + d_{0}\widetilde{x}_{0} \\ d_{0} \end{pmatrix}$$

$$\widetilde{x}_{\text{proj}} = \widetilde{x}_{0} + \frac{K_{2\times 2}\widetilde{x}}{d_{0} + \Delta} \qquad \widetilde{x}_{\text{affine}} = \widetilde{x}_{0} + \frac{K_{2\times 2}\widetilde{x}}{d_{0}}$$

$$\widetilde{x}_{\text{affine}} - \widetilde{x}_{0} = \frac{d_{0} + \Delta}{d_{0}} (\widetilde{x}_{\text{proj}} - \widetilde{x}_{0}) \qquad \text{weak}_{\text{perspective}}$$



# Affine Imaging Conditions

$$\mathbf{x}_{affine} - \mathbf{x}_{proj} = \frac{\Delta}{d_0} (\mathbf{x}_{proj} - \mathbf{x}_0)$$

approximation should only cause small error

- 1.  $\Delta$  much smaller than d<sub>0</sub>
- 2. points close to principal ray (i.e. small field of view)



$$P_{\infty} = \begin{bmatrix} K_{2x2} & \widetilde{x}_0 \\ 0 & 1 \end{bmatrix} \begin{bmatrix} \widetilde{R} & \widetilde{t} \\ 0 & d_0 \end{bmatrix} = \begin{bmatrix} d_0^{-1} K_{2x2} & \widetilde{x}_0 \\ 0 & 1 \end{bmatrix} \begin{bmatrix} \widetilde{R} & \widetilde{t} \\ 0 & 1 \end{bmatrix}$$
  
absorb d<sub>0</sub> in K<sub>2x2</sub>

$$= \begin{bmatrix} K_{2x2}\widetilde{R} & K_{2x2}\widetilde{t} + \widetilde{x}_{0} \\ 0 & 1 \end{bmatrix} = \begin{bmatrix} K_{2x2} & 0 \\ 0 & 1 \end{bmatrix} \begin{bmatrix} \widetilde{R} & \widetilde{t} + K_{2x2}^{-1}\widetilde{x}_{0} \\ 0 & 1 \end{bmatrix}$$
$$= \begin{bmatrix} K_{2x2} & K_{2x2}\widetilde{t} + \widetilde{x}_{0} \\ 0 & 1 \end{bmatrix} \begin{bmatrix} \widetilde{R} & 0 \\ 0 & 1 \end{bmatrix}$$
$$P_{\infty} = \begin{bmatrix} K_{2x2} & 0 \\ 0 & 1 \end{bmatrix} \begin{bmatrix} \widetilde{R} & \widetilde{t} \\ 0 & 1 \end{bmatrix} = \begin{bmatrix} K_{2x2} & \widetilde{x}_{0} \\ 0 & 1 \end{bmatrix} \begin{bmatrix} \widetilde{R} & 0 \\ 0 & 1 \end{bmatrix}$$

alternatives, because 8dof (3+3+2), not more

נם ך תערי



## **Summary of Parallel Projections**

$$P_{\infty} = \begin{bmatrix} 1 & 0 & 0 & 0 \\ 0 & 1 & 0 & 0 \\ 0 & 0 & 0 & 1 \end{bmatrix}$$
$$K = \begin{bmatrix} K_{2\times 2} & 0 \\ 0 & 1 \end{bmatrix}$$

canonical representation

calibration matrix

principal point is not defined



$$\mathbf{P}_{\infty} = \begin{bmatrix} 1 & 0 & 0 & 0 \\ 0 & 1 & 0 & 0 \\ 0 & 0 & 0 & 1 \end{bmatrix}$$

#### dropping the z-coordinate

#### orthographic projection

$$H = \begin{bmatrix} R & t \\ 0 & 1 \end{bmatrix}$$
$$P_{\infty} = \begin{bmatrix} r^{1T} & t_1 \\ r^{1T} & t_2 \\ 0 & 1 \end{bmatrix}$$
(5dof)

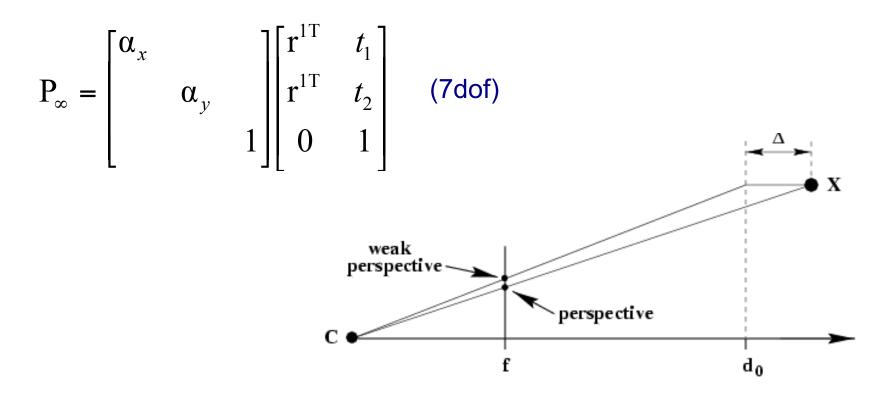


#### scaled orthographic projection

$$\mathbf{P}_{\infty} = \begin{bmatrix} k & & \\ & k & \\ & & 1 \end{bmatrix} \begin{bmatrix} \mathbf{r}^{1\mathrm{T}} & t_1 \\ \mathbf{r}^{1\mathrm{T}} & t_2 \\ \mathbf{0} & 1 \end{bmatrix} = \begin{bmatrix} \mathbf{r}^{1\mathrm{T}} & t_1 \\ \mathbf{r}^{1\mathrm{T}} & t_2 \\ \mathbf{0} & 1/k \end{bmatrix}$$
(6dof)



#### weak perspective projection





#### affine camera

$$\mathbf{P}_{A} = \begin{bmatrix} \alpha_{x} & S \\ & \alpha_{y} \\ & & 1 \end{bmatrix} \begin{bmatrix} r^{1T} & t_{1} \\ r^{1T} & t_{2} \\ 0 & 1 \end{bmatrix}$$
(8dof) 
$$\mathbf{P}_{A} = \begin{bmatrix} m_{11} & m_{12} & m_{13} & t_{1} \\ m_{21} & m_{22} & m_{23} & t_{2} \\ 0 & 0 & 0 & 1 \end{bmatrix}$$
full generality of an affine camera

$$P_{A} = \begin{bmatrix} 3 \times 3 \text{ affine} \end{bmatrix} \begin{bmatrix} 1 & 0 & 0 & 0 \\ 0 & 1 & 0 & 0 \\ 0 & 0 & 0 & 1 \end{bmatrix} \begin{bmatrix} 4 \times 4 \text{ affine} \end{bmatrix}$$

- Affine camera is a projective camera with principal plane at infinity
- Affine camera maps parallel world lines to parallel image lines
- No center of projection, but direction of projection P<sub>A</sub>D=0



# General Camera at Infinity

$$P = \left[ M \, \big| \, p_4 \, \right] \, \text{M is singular, but last row not zero}$$

- camera center is on plane at infinity
- principal plane is not plane at infinity
- images of points at infinity are in general not mapped to infinity on the image plane

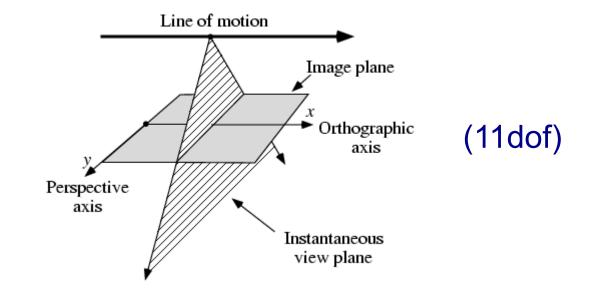


## Outline – Camera Model

- History of Camera (Camera Obscura)
- Intensity Images
- Geometric Parameters of a Finite camera
- Projective Camera
  - Camera Center, Principal Plane, Axis Plane, Principal Point, Principal Ray
  - Decomposition of Camera Matrix
- Cameras at Infinity
- Other Camera Models (Pushbroom and Line Cameras)



#### **Pushbroom Cameras**




 $X = (X, Y, X, T)^{T}$   $PX = (x, y, w)^{T}$   $(x, y/w)^{T}$ 

Straight lines are not mapped to straight lines! (otherwise it would be a projective camera)



$$\begin{bmatrix} x \\ y \end{bmatrix} = \begin{bmatrix} p_{11} & p_{12} & p_{13} \\ p_{21} & p_{22} & p_{23} \end{bmatrix} \begin{bmatrix} X \\ Y \\ Z \end{bmatrix}$$
(5dof)



Also decomposition  $P_{2\times 3} = K_{2\times 2}R_{2\times 2}[I_{2\times 2} | -\tilde{c}]$ 



# Summary Camera Models

- photometric and radiometric properties of a camera
- geometric parameters of a finite camera
- projective cameras
  - camera anatomy (camera center, principle plane, principle point, and principle axis)
  - camera matrix decomposition (camera center, orientation, and intrinsic parameter
- cameras at infinity
  - affine cameras
  - non affine cameras
- alternative models (pushbroom cameras, line cameras)



## Literature on Camera Models

- Chapter 6 in R. Hartley and A. Zisserman, "Multiple View Geometry", 2<sup>nd</sup> edition, Cambridge University Press, 2003.
- Chapter 3 in O. Faugeras, "Three-dimensional Computer Vision", MIT Press, 1993.
- Chapter 2 in E. Trucco and A. Verri, "Introductory Techniques for 3-D Computer Vision", Prentice Hall, 1998.
- H. Gernsheim, "The Origins of Photography", *Thames and Hudson*, 1982.
- A. Shashua. "Geometry and Photometry in 3D Visual Recognition", Ph.D. Thesis, MIT, Nov. 1992. AITR-1401.



# Action of Projective Camera on Points

# Forward Projection maps a point in space on the image plane $\mathbb{P}^3 \to \mathbb{P}^2$ X = PX

vanishing points

$$\mathbf{D} = (\mathbf{d}^{\mathrm{T}}, \mathbf{0})^{\mathrm{T}}$$

# $\mathbf{x} = \mathbf{P}\mathbf{D} = \left[\mathbf{M} \mid \mathbf{p}_4\right]\mathbf{D} = \mathbf{M}\mathbf{d}$

only M effects the projection of vanishing points



# Action of Projective Camera on Points

#### **Back-projection to Rays**

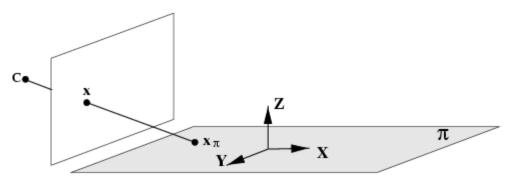
$$X = P^{+}X \qquad P^{+} = P^{\top}(PP^{\top})^{-1} \qquad PP^{+} = I$$
  
(pseudo-inverse)

PC = 0 camera center C

ray is the line formed by those two points points on the reconstructed ray

$$X(\lambda) = P^{+}x + \lambda C$$





$$\mathbf{x} = \mathbf{P}\mathbf{X} = \begin{bmatrix} \mathbf{p}_1 \mathbf{p}_2 \mathbf{p}_3 \mathbf{p}_4 \end{bmatrix} \begin{bmatrix} X \\ Y \\ 0 \\ 1 \end{bmatrix} = \begin{bmatrix} \mathbf{p}_1 \mathbf{p}_2 \mathbf{p}_4 \end{bmatrix} \begin{bmatrix} X \\ Y \\ 1 \end{bmatrix}$$

The most general transformation that can occur between a scene plane and an image plane under perspective imaging is a plane projective transformation

(affine camera-affine transformation)



# Action of Projective Camera on Lines

forward projection  $X(\mu) = P(A + \mu B) = PA + \mu PB = a + \mu b$ 

back-projection

$$\Pi = P^{T}l$$
$$\Pi^{T}X = l^{T}PX = 0$$

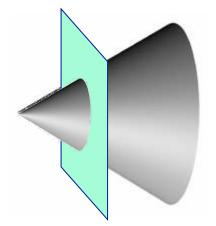


back-projection to cone  $x^{T}Cx = X^{T}P^{T}CPX = 0$ 

 $Q_{co} = P^{T}CP$ 

Note: vertex of degenerate quadric is optical center, since

$$\mathbf{Q}_{\rm co}C = \mathbf{P}^{\rm T}\mathbf{C}(\mathbf{P}C) = \mathbf{0}$$

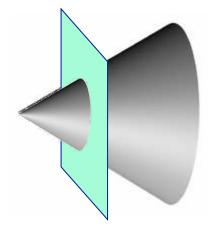




## Action of Projective Camera on Conics

#### back-projection to cone

$$Q_{co} = P^{T}CP$$



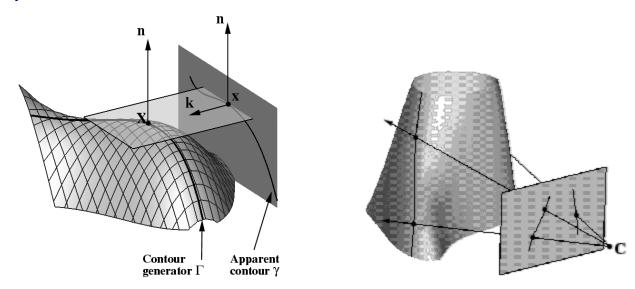
**Example** P = K[I | 0] :

$$Q_{co} = \begin{bmatrix} K^{T} \\ 0 \end{bmatrix} C^{T} \begin{bmatrix} K | 0 \end{bmatrix} = \begin{bmatrix} K^{T} C K & 0 \\ 0 & 0 \end{bmatrix}$$
  
where  $C = (0,0,0,1)^{T}$   
\*Additional Material Not Covered in the Lecture

# **Images of Smooth Surfaces**

The contour generator  $\Gamma$  is the set of points X on S at which rays are tangent to the surface. The corresponding apparent contour  $\gamma$  is the set of points x which are the image of X, i.e.  $\gamma$  is the image of  $\Gamma$ 

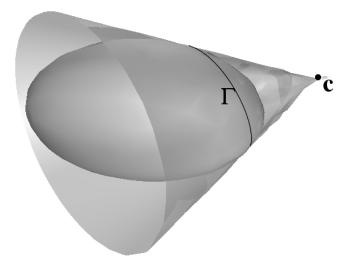
The contour generator  $\Gamma$  depends only on position of projection center,  $\gamma$  depends also on rest of P





Forward projection of quadrics:

 $\mathbf{C}^* = \mathbf{P}\mathbf{Q}^*\mathbf{P}^T$ 




 The plane of G for a quadric Q and camera center C is given by P=QC (follows from pole-polar relation)



# Pole-Polar Relationship for Planes and points with respect to quadrics

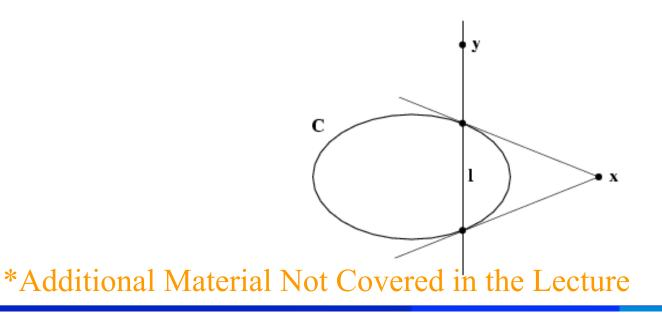
The polar plane  $\Pi_{\Gamma} = \mathbf{Q}C$  of the point C with respect to the quadric  $\mathbf{Q}$  intersects the quadric in a conic  $\Gamma$ . The lines tangent to  $\mathbf{Q}$  at these points intersect at C.





# Reminder: Pole-Polar Relationship for lines and points with respect to conics


The polar line l=Cx of the point x with respect to the conic C intersects the conic in two points. The two lines tangent to C at these points intersect at x





# Pole-Polar Relationship for Planes and points with respect to quadrics

The polar plane  $\Pi_{\Gamma} = \mathbf{Q}C$  of the point C with respect to the quadric  $\mathbf{Q}$  intersects the quadric in a conic  $\Gamma$ . The planes tangent to  $\mathbf{Q}$  at the points on this conic intersect at C.



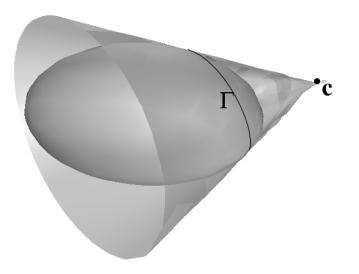


### Action of Projective Camera on Quadrics

#### **Forward Projection of Quadrics**

 $C^* = PQ^*P^T$ 

# $\boldsymbol{\Pi}^{\mathrm{T}}\boldsymbol{Q}^{*}\boldsymbol{\Pi} = \boldsymbol{1}^{\mathrm{T}}\boldsymbol{P}\boldsymbol{Q}^{*}\boldsymbol{P}^{\mathrm{T}}\boldsymbol{1} = \boldsymbol{1}^{\mathrm{T}}\boldsymbol{C}^{*}\boldsymbol{1} = \boldsymbol{0}$

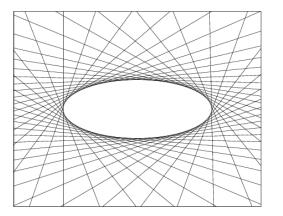


# Action of projective camera on quadrics

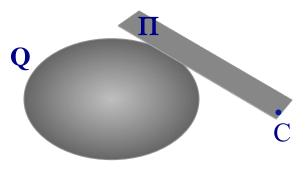
Forward projection of quadrics:

lines tangent to the conic **C** satisfy:

 $l^{\mathsf{T}} \mathbf{C}^* l = 0$ These lines are back-projected to planes  $\mathbf{P}^{\mathsf{T}} \mathbf{l}$  tangents to quadric  $\mathbf{Q}$ , satisfying:



$$\Pi^{T}Q^{*}\Pi = 0$$
$$1^{T}PQ^{*}P^{T}1 = 0$$
$$C^{*} = PQ^{*}P^{T}$$

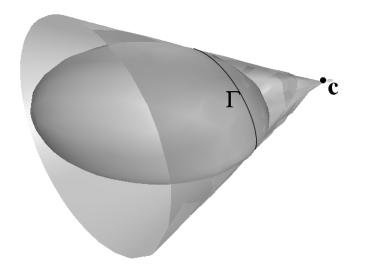




**Forward Projection of Quadrics** 

 $C^* = PQ^*P^T$ 

$$\boldsymbol{\Pi}^{\mathrm{T}}\boldsymbol{Q}^{*}\boldsymbol{\Pi} = \boldsymbol{1}^{\mathrm{T}}\boldsymbol{P}\boldsymbol{Q}^{*}\boldsymbol{P}^{\mathrm{T}}\boldsymbol{1} = \boldsymbol{1}^{\mathrm{T}}\boldsymbol{C}^{*}\boldsymbol{1} = \boldsymbol{0}$$



The plane of  $\Gamma$  for a quadric Q and camera center C is given by  $\Pi$ =QC (follows from pole-polar relation)

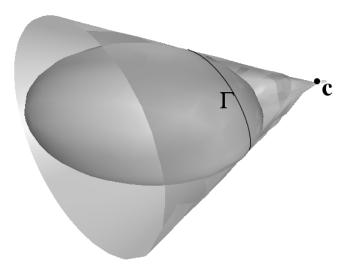
The cone with vertex C and tangent to the quadric Q is

$$Q_{CO} = (C^{T}QC)Q - (QC)(QC)^{T}$$
\*Additional Material Not Covered in the Lecture
$$Q_{CO} = Q_{CO}C = Q_{CO}C$$



- Back-projection to cone: Example
  - The cone with vertex
     C=(0,0,0,1)<sup>T</sup> and tangent
     to the quadric Q:

$$\mathbf{Q} = \begin{bmatrix} Q_{3x3} & q \\ q^T & q_{44} \end{bmatrix}$$



$$Q_{CO} = (C^{T}QC)Q - (QC)(QC)^{T}$$

$$Q_{co} = \begin{bmatrix} q_{44}Q_{3x3} - qq^T & 0\\ 0 & 0 \end{bmatrix}$$

 $Q_{CO}C = 0$ \*Additional Material Not Covered in the Lecture