



Seminar Course IN0013:

Image-guided Interventions

Dr. Markus Kowarschik, Dr. Stefanie Demirci Séverine Habert, Amit Shah





Presentation Dates

- 17 presentations distributed over 4 meetings
 - 3 x 4 talks, 1 x 5 talks
- June would be a good option
- preferably in the mornings





Course Schedule

March 3 Topic and supervisor assignment

March 28 Literature list and outline to supervisor

April 7 – April 11 Meet supervisor for consultation

One week before Submission of presentation slides

presentation

June 3,17 and 24 Presentation sessions

(July 1, opt)

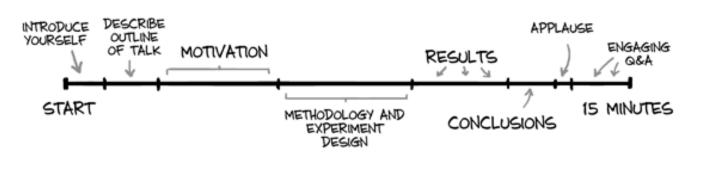
July 16 Submission of final reports

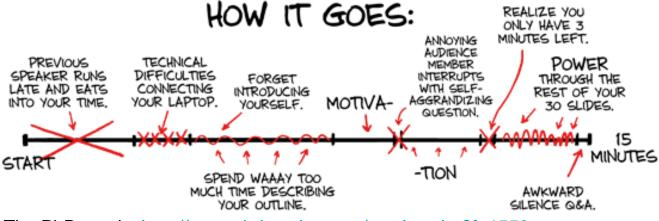




Scientific presentations

HOW YOU PLANNED IT:





The PhD comic, http://www.phdcomics.com/comics.php?f=1553





Scientific Presentations - Preparation

What is the audience? What is the aim of the presentation?



The PhD comic, http://www.phdcomics.com/comics.php?f=1553





Scientific Presentations - Preparation

- What is the audience? What is the aim of the presentation?
- Your fellow students, who are eager to know more about your topic
- Tell your fellow students about what you've learned





Scientific Presentations - Preparation

- What is the audience? What is the aim of the presentation?
- Your fellow students, who are eager to know more about your topic
- Tell your fellow students about what you've learned
- Consider a presentation your recently saw. Did you encounter any positive or negative features?







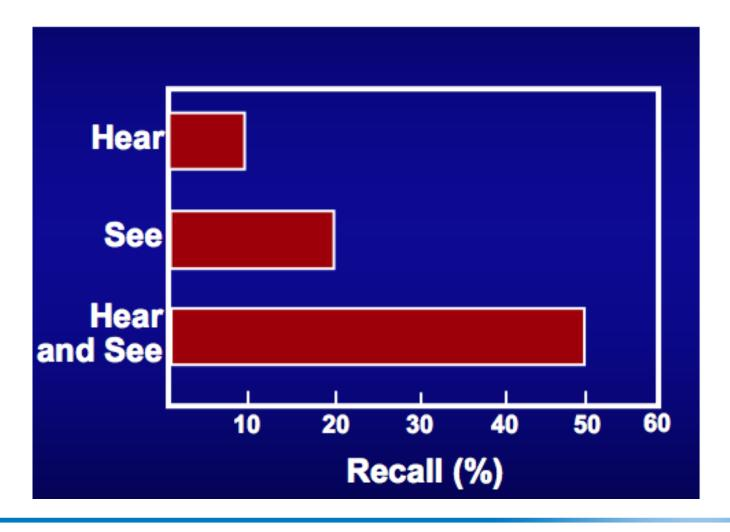
Scientific Presentations - Slides

- Don't overload slides
- plan to spend about 2 min. per slide
- organize/structure your slides according to your red line
- use slide numbers
- write notes for each slide





Scientific Presentations - Slides







Text-only slides are difficult to read



PRIMARY CONCERNS -

FIELD JOINT - HIGHEST CONCERN

- EROSION PENETRATION OF PRIMARY SEAL REQUIRES REFORM PRESSURE INTEGRITY
 - IGNITION TRANSIENT (0-600 MS)
 - (0-170 MS) HIGH PROBABILITY OF PORTS
 - (170-330 MS) REDUCED PROB
 - (330-600 MS) HIGH PROB
- STEADY STATE .. (600 M
 - IF EROSION BY
 NO SECON
 BILITY

 OF ING SEAL HIGH PROBABILITY OF
 NO SECON
 BILITY

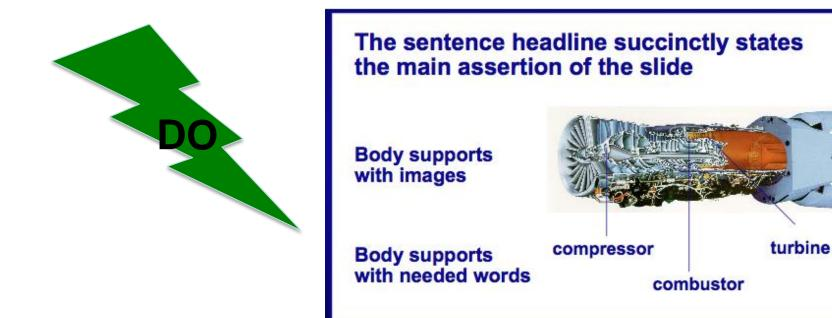
 OF ING SEAL HIGH PROBABILITY OF
 NO SECON

 OF ING SEAL HIGH PROBABILITY OF
 NO SEAL HIGH PROBABILITY OF
 - BENCH TI
 OWED O-RING NOT CAPABLE OF MAINTAINING CONTACT
 WITH META ARTS GAP OPERATING TO MEOP
 - BENCH TESTING SHOWED CAPABILITY TO MAINTAIN O-RING CONTACT DURING INITIAL PHASE (0 - 170 MS) OF TRANSIENT





- Text-only slides are difficult to read
- Better use a combination of text and image(s) and a meaningful headline








Do not overload slides










- Do not overload slides
- Distribute content to more than 1 slide
- Use animations (be careful not to exaggerate!)










Structure your slides to follow red line









Choose fonts and sizes wisely!




- ★ What does this say? Garamond Font, Italic, Bold 12pt.
- This is very difficult to read. Times Font, Bold, 12pt.
- This point could be lost. Century Gothic Font, Bold, Italic, 14pt.
 - No one will be able to read this. Gill Sans Font, Condensed Bold, 12pt





Choose fonts and sizes wisely!




- This is a good title size
 Verdana 40 point
- A good subtitle or bullet point size Verdana 32 point
- Content text should be no smaller than Verdana 24 point





Scientific presentation – Presenting slides

- Preparation is the key
 - Know the material well.
 - Prepare outline and notes
 - Practice your presentation out loud with fellow students, friends, and/or family
 - RESPECT YOUR TIME LIMITS







Scientific presentation – Presenting slides

- Speak slowly and clearly
- Do not forget to breathe
- Do not read entire presentation
- Do not stay in only one spot
- Pause for emphasis...
- Remember to

RELAX & SMILE







"To plagiarize is to use other people's ideas or words without acknowledging the source."

St. Martin's Handbook





- Let your audience know about the true sources of your information
- Your fellow students should be able to track down the information on their own.
- Source titles, authors, year of publication, page numbers, volume numbers, web addresses, etc.





Direct Quotations:

- Use quotation marks and reference to source
- "The term tracking is commonly defined as following the position of one or more points of interest in a time sequences of images"[18].

Indirect Quotations:

- No quotation marks, but reference to source
- The process of locating points of interest subsequently over time in a video sequence in commonly referred to as tracking [18].

Images:

- put reference directly underneath respective images
- state only the web address





List of references:

- commonly in the end of the presentation or report
- for presentation, it is also allowed to put references at the bottom of the slide
- many styles are available (most common are the ones defined by IEEE)

BIBLIOGRAPHY OR REFERENCE LIST

- V. Jacobson, "Congestion avoidance and control," in Proc. ACM SIGCOMM, Stanford, CA, August 1988, pp. 314-329.
- [2] S. Karandikar, S. Kalyanaraman, P. Bagal, and B. Packer, "TCP Rate Control," ACM SIGCOMM Computer Communication Review, vol. 30, no. 1, pp. 45-58, January 2000.
- [3] P. Karn and C. Partridge, "Improving round-trip time estimates in reliable transport protocol," ACM Transactions on Computer Systems, vol. 9, no. 4, pp. 364-373, November 1991





Questions?