

#### **Hauptseminar/Master Seminar:**

# Machine Learning Methods for Computer Vision Applications

Olivier Pauly, Slobodan Ilic, Nassir Navab,





#### Goals of the Seminar

## Seminar Topic Machine Learning and Computer Vision

#### Learn how to:

- Read scientific papers.
- Research the state of the art on a specific topic.
- Write a scientific report.
- Do a scientific presentation.



#### **Scientific Communication**

- **During your studies:** Understand and discuss existing literature related to your own thesis (Bachelor's, Master's, Diploma).
- Scientific publications (Conference / Journals / Workshops):
  - Hundreds of conferences and journals on different topics
  - Present your own research and contribution to other researchers
  - Exchange of knowledge, make contacts
  - Confirmation and validation of contributions





#### **Related Conferences / Journals**

#### **Conferences**

- (CVPR) IEEE Computer Society Conference on Computer Vision and Pattern Recognition
- (ICCV) International Conference on Computer Vision
- (ECCV) European Conference on Computer Vision
- (NIPS) Neural Information Processing Systems
- (MICCAI) Medical Image Computing and Computer Assisted Interventions

#### **Journals**

- (PAMI) IEEE Transactions on Pattern Analysis & Machine Intelligence
- (IJCV) Springer International Journal on Computer Vision
- (CVIU) Elsevier Computer Vision and Image Understanding
- (TMI) IEEE Transactions on Medical Imaging
- (MIA) Medical Image Analysis



## **Previous Years' Papers**

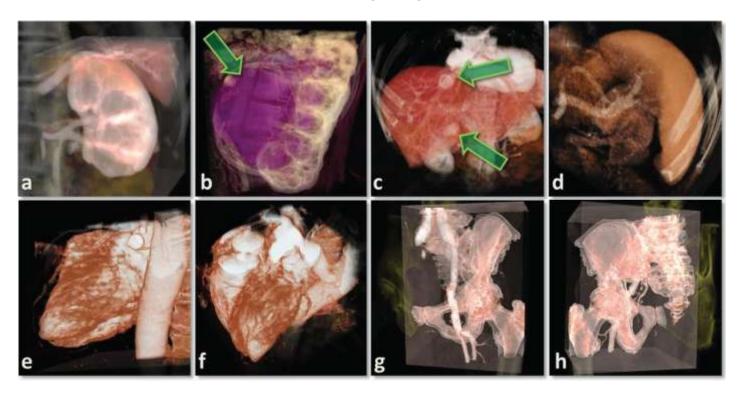
Medical Image Analysis
Object Detection and Tracking
Image Analysis
Human Motion Analysis





## **Medical Image Analysis**

Organ Localization in CT scans using regression forests



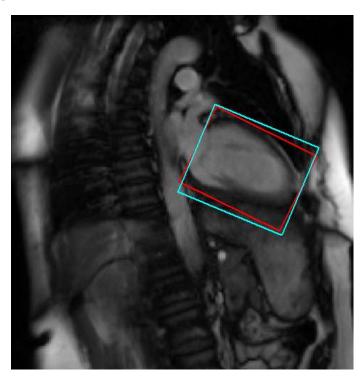
Criminisi, Shotton et al.: Regression Forests for Efficient Anatomy Detection and Localization in CT Studies, MICCAI (2010)

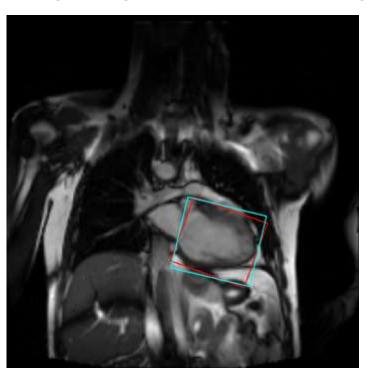




### **Medical Image Analysis**

Organ Localization in CT/MR scans using Marginal Space Learning





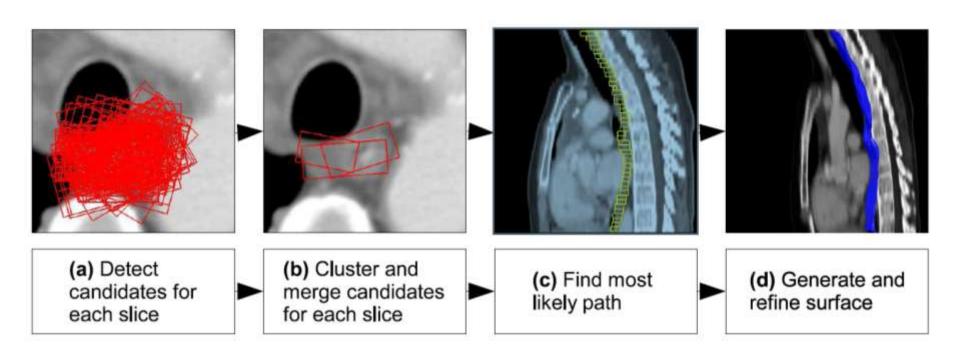
Zheng, Georgescu et al.: Marginal Space Learning for Efficient Detection of 2D/3D Anatomical Structures in Medical Images, IPMI (2009)





## **Medical Image Analysis**

Segmentation in CTscans using Marginal Space Learning



Feulner, Zhou et al.: Fast Automatic Segmentation of the Esophagus from 3D CT Data Using a Probabilistic Model, MICCAI (2009)





## **Object Detection and Tracking**

#### Hough Forests




Fig. 1: For each of the three patches emphasized in (a), the pedestrian class-specific Hough forest casts weighted votes about the possible location of a pedestrian (b) (each color channel corresponds to the vote of a sample patch). Note the weakness of the vote from the background patch (green). After the votes from all patches are aggregated into a Hough space (c), the pedestrian can be detected (d) as a peak in this image.

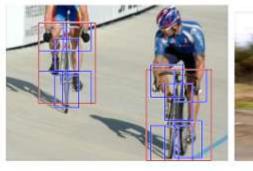
Gall, Yao et al.: Hough Forests for Object Detection, Tracking, and Action Recognition, PAMI 2011








## **Object Detection and Tracking**


Part-based Object detection


















Felzenszwalb, Girshick et al: **Object Detection with Discriminatively Trained Part Based Models.** PAMI (2010)





## Image Analysis

Texture segmentation



Santner, Unger et al.: Interactive Texture Segmentation using Random Forests and Total Variation, BMVC (2009)





## **Image Analysis**

Super-resolution



(a) Bicubic

(b) Yang et al. [10]

(c) Proposed

Yang, Huang and Yang: Exploiting Self-Similarities for Single Frame Super-Resolution, ACCV (2010)





### **Human Motion Analysis**

Human Pose Estimation using KINECT



Shotton, Fitzgibbon et al.: **Real-Time Human Pose Recognition in Parts** from Single Depth Images, CVPR (2011)





## **Human Motion Analysis**

Human Pose Estimation / Action Recognition



(a) Silhouette

(b) Action Recognition (c) Pose Distribution

(d) Final Pose

Gall, Yao and van Gool: **2D Action Recognition Serves 3D Human Pose Estimation**, ECCV (2010)



## In Practice...

Reading the paper Presentation Report



#### **Papers & Dates**

- Paper list will be online soon
   <a href="http://campar.in.tum.de/Chair/TeachingSoSe2012MLCVSeminar">http://campar.in.tum.de/Chair/TeachingSoSe2012MLCVSeminar</a>
- Introduction Meeting Thursday 10 th May at 11.00 send a mail with your paper of choice (and maybe an alternative choice) to <a href="mailto:pauly@cs.tum.edu">pauly@cs.tum.edu</a> (first come first served)
- Presentation dates will be in
  - end of June till end of July
  - Schedule will be announced soon