Master's Thesis

Analysis of Conceptual Differences and Similarities Concerning the Interaction with Physical and Digital Objects in Augmented Reality

Christian Trübswetter

Supervisors

Prof. Gudrun Klinker Ph.D., Dipl.-Inf. Verena Broy



Overview

Introduction

- Terms \
- Motivation √

Identifying, measuring, and simulating characteristics of physical objects

- Overview of analyzed physical characteristics
- General proceeding
- One characteristic in detail: form of an object
- Some devices for measuring physical characteristics
- Devices for simulating physical characteristics of digital objects

Special characteristics of digital objects

Mixed physical and digital objects

Collaborative work with physical, digital, and mixed objects

CRC cards application with physical, digital, and mixed objects

Summary

Analysis of Conceptual Differences and Similarities Concerning the Interaction with Physical and Digital Objects in Augmented Reality

Introduction

Terms for different kind of objects:

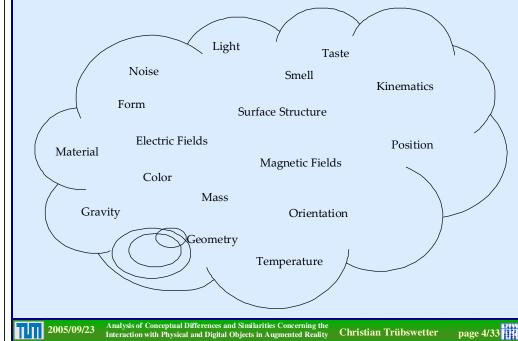
Motivation:

- In AR: physical and digital objects
- What characterizes them?
- What do they have in common, how do they differ?
- How can digital and physical objects interact?



Christian Trübswetter

Overview of Analyzed Physical Characteristics



Approach for Characteristics of Physical Objects

Identifying a physical characteristic

Describing

- Informal description
- Physical model

Measuring

- Important for AR: application needs to know state of physical objects
- A priori measuring (e.g. object size and form)
- Real-time measuring and tracking (e.g. position)

Simulating physical characteristics for digital objects

- Using physical model
- Special devices (displays, force feedback systems, etc...)


Christian Trübswetter page 5/33

Form

Description of a form → Computer graphics

- -Polygon
- Volume models





- Mathematical description
 - E.g. sphere

$$x^2 + y^2 + z^2 = 5$$

Christian Trübswetter

page 8/33

Form II

Measuring the form of a physical object:

- Using a ruler, tape measure...
- Image recognition of a camera picture

Simulation of the characteristic "form"

- Display
- Projector
- Image synthesis routines and software, e.g. OpenGL

Devices for Measuring Physical Characteristics

Camera, IR-camera, ultrasonic, x-ray equipment for determining position, orientation, form, temperature...







Electronic nose for measuring odor





Microphone for detecting noise, speech recognition systems for interpreting


Devices for Simulating Physical Characteristics of Digital objects

Monitors, projectors for displaying form, position, material of digital objects

Speakers for generating noise, speech

Force feedback systems for simulating tactile sensation, gravity, forces of electric fields...





Temperature creation systems

2005/09/23

Christian Trübswetter page 9/33

Summary over Physical Characteristics

Physical characteristic	Quantitative description [unit, if applicable]	Example(s) for measuring	Examples for simulating characteristic on digital objects
Position	Three coordinates [mm]	Tracking with camera; magnetic tracking	Display object at the proposed position
Orientation	Three angles [°], rotation matrix	Tracking with camera; gyroscope	Display object with proposed orientation
Form/geometry	Description with polygons, base volumes [list of positions points, edges, surfaces and volumes]	Edge detection, other sorts of feature detection	Display geometries, for example using OpenGL
Material	Many different material constants	Chemical analysis, image recognition, recognizing sound of material	Textures
Color	Different color formats [RGB, YUV], transparency	Color from camera image	Display color
Light	Brightness, light distribution	From camera image	Lighting models like ray-tracing, radiosity
Temperature	One value [°C, °F], more sophisticated for temperature distributions	Using Thermometer; infrared camera	Thermal feedback
Tactile percept.	Mixture of feeling temperature and pressure		Force feedback systems
Mass	One value [kg]	Weighing	Force feedback systems
Electric fields	Electric field strength	Potentiometer	Force feedback systems
Smell	Amount of certain molecules in the air	Electronic nose	Create synthetic smell
Taste	Amount of certain molecules in substances	Electronic tongue?	Create from gustatory substance
Noise	Amplitudes for superimposition of basic sinus waves [decibel]	Recording with microphones	Sound synthesis; play recorded sounds over speakers

Christian Trübswetter page 10/33

Findings Regarding Physical Characteristics

Physical world is complex and has lots of different physical characteristics

They can be explained and described using models

We can measure characteristics of physical objects, but not all of them and not permanently

Many physical characteristics can be simulated for digital objects with the help of specific devices

Overview

Introduction $\sqrt{}$

Identifying, measuring, and simulating characteristics of physical objects $\sqrt{}$

Special characteristics of digital objects

- Possibilities of object manipulation
- Pseudo-physical and unphysical behavior
- Uniqueness of digital objects
- Object creation and deletion
- Saving, logging, reconstructing digital objects
- Access rights, locking

Mixed physical and digital objects

Collaborative work with physical, digital, and mixed objects

CRC cards application with physical, digital, and mixed objects

Summary

Possibilities of Visual Manipulation

Switch visibility

Use transparency

- To see covered objects
- To make internal structure of objects visible
- To indicate preview, helper objects



Geometric transformations

- Modify object size
- Deform arbitrarily



2005/09/23

Christian Trübswetter page 13/33

Pseudo-Physical and Unphysical Behavior

Simulate or ignore gravity

Pseudo-forces

- Snap-in forces
- Attracting and repulsing forces
- Avoid overlapping
- Self-organizing forces



Object permeation possible

Christian Trübswetter page 14/33

Uniqueness of Digital Objects

In OO languages: pointer to object as ID

UUID: Universal Unique IDentifier

Physical objects not always identifiable uniquely \rightarrow

- Confusion
- Ambiguities
- Errors

Object Creation and Deletion

Easier as for physical objects

Copy as special form of object creation

Things to give attention to

- Create space for new objects
- Violation of simulated physical laws (singularities)
- Collapse of the digital world
- Maybe restoring actions after object deletion

Saving, Logging, Reconstructing Digital Objects

Saving parts or the whole digital world

- Needed for later reconstruction at restart
- Stored data can be transferred/copied to other systems
- Backup

Logging the state of all or certain objects

- Undo actions
- Possibility of restoring old states

2005/09/23 Analysis of Conceptual Differences and Similarities Concerning the Interaction with Physical and Digital Objects in Augmented Reality

Christian Trübswetter page 17/33

Access Rights, Locking

Access rights

- Enables control over digital objects
- Concepts: read write execute
- Roles and groups

Locking of objects:

- Enable exclusive access for an object

Analogy for physical objects read – write – execute lo

locking see? – modify? – use? reservation?

Only limited transfer of sophisticated access rights

Christian Trübswetter page 18/33

Overview

Introduction $\sqrt{}$

Identifying, measuring, and simulating characteristics of physical objects $\sqrt{}$

Special characteristics of digital objects $\sqrt{}$

Mixed physical and digital objects

- Definition of mixed objects
- Requirements for mixing digital and physical objects
- Examples for mixed objects
- Dissolution of mixed objects
- Replicating mixed objects
- Resume work within augmented worlds

Collaborative work with physical, digital, and mixed objects

CRC cards application with physical, digital, and mixed objects

Summary

2005/09/23

Analysis of Conceptual Differences and Similarities Concerning the Interaction with Physical and Digital Objects in Augmented Reality

Definition of Mixed Objects

Idea for a mixed object:

- An object that consists of at least one physical and one digital part

What is "an object"?

- Do the locations of the digital and physical part(s) have to be attached?
- Can they be linked in another form?

Extended definition:

- Any function that connects at least one characteristic of a physical object with a characteristic of a digital object defines a mixed object

Requirements for Mixing Digital and Physical Objects

Requirements for digital objects

- Simulate desired physical characteristics
- Often only visual and acoustic simulation

Requirements for physical objects

- Create physical objects specifically for an application
- Use actuators like motors, enable remote control
- Integrate trackers

Requirements for tracking and visualization systems - Realistic overlapping of digital and physical objects

- Consistent lighting and shadowing
- → physical-digital integration is limited, but perfect integration is not always desired



Christian Trübswetter page 21/33

Examples for Mixed Objects

Connection of physical and digital position and orientation







digital label bound to physical tea pot

physical tea pot bound to digital hook

physical tea pot follows digital label

In general:

- connect any characteristic of one object to any characteristic of another one
- E.g.: digital temperature bar: digital bar length – physical object temperature



Christian Trübswetter page 22/33

Dissolution of Mixed Objects

Dissolution due to interrupted tracking

- Example: when the physical teapot disappears, the digital label will











b) disappear

c) remain

d) fall down








f) move to special position

g) extrapolate its position

h) search for a new object

Other forms: intentional dissolution, e.g. digital barrier



Replicating Mixed Objects

Replication often used in software (copy/paste, multiple views)

Various forms of replication for mixed objects

- A digital part can be replicated as digital or physical part
- The same goes for physical part
- Lots of combinations when mixed objects consists of several parts

Difficulties:

- Different behavior of digital and physical parts
- Limited control over physical replications

Examples: soon in topic "collaboration"

Resume Work within Augmented Worlds

Augmented reality scene at termination of session; at restart some physical objects have moved or disappeared



At restart restore complete scene before continuing session



Analysis of Conceptual Differences and Similarities Concerning the Interaction with Physical and Digital Objects in Augmented Reality

At restart attach augmentations to those objects they were at termination



Restore single objects during work



Christian Trübswetter page 25/33

Overview

Introduction V

Identifying, measuring, and simulating characteristics of physical objects $\sqrt{}$

Special characteristics of digital objects √

Mixed physical and digital objects $\sqrt{}$

Collaborative work with physical, digital, and mixed objects

CRC cards application with physical, digital, and mixed objects

Collaborative work with physical, digital, and mixed objects (examples)

This is a cube

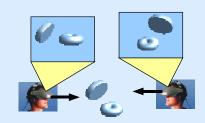
Summary

Christian Trübswetter page 26/33

Collaborative work with physical, digital, and mixed objects



One common display for all users



Different points of view for every user





Different users see different aspects from different points of view





Same object at different positions for different users

Augmented chess



Pointing at a digital label

Overview

Introduction √

Identifying, measuring, and simulating characteristics of physical objects $\sqrt{}$

Special characteristics of digital objects √

Mixed physical and digital objects $\sqrt{}$

Collaborative work with physical, digital, and mixed objects $\sqrt{}$

CRC cards application with physical, digital, and mixed objects

- Work with CRC cards and components of a CRC card application
- An AR CRC cards application

Summary

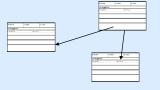
Analysis of Conceptual Differences and Similarities Concerning the Interaction with Physical and Digital Objects in Augmented Reality

Christian Trübswetter page 29/33

CRC cards application

Cards used in software engineering

- Object oriented development
- Collaborative working
- Physical cards and software implementations



Idea: Design AR application using gained insights

- Identify components
- Choose physicality, digitality of components and find ways to connect them











Table

Card base Structuring elements

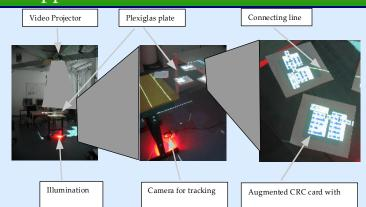
Content Connecting Lines



Analysis of Conceptual Differences and Similarities Concerning the Interaction with Physical and Digital Objects in Augmented Reality

Christian Trübswetter page 30/33

CRC cards application



- Integrating digital, physical, and mixed cards
- Collaborative work
- Align orientation of augmented and digital cards using special marker
- Digital connecting lines automatically drawn for augmented and digital cards
- Guidance in restoring previous state after restart

Result:

Benefits:

→ New application can take advantage of both the physical and the digital world



We identified physical characteristics

- Physical model describes them
- Can be measured to with limitations in order to use them in AR.
- For digital objects these characteristics can be simulated with restrictions and with sometimes considerable effort

- Digital objects provide additional characteristics

 Derived from different fields of computer science
 - Lots of new characteristics
 - Difficult to transfer to physical objects
 - Sometimes analogy to physical characteristics

Mixed objects can be build by connecting the characteristics of digital and physical objects

- Various ways of connecting objects via their characteristics
- Difficulties due to immanent differences
- Design new kind of objects with new characteristics

Design of (collaborative) applications in a new way by allowing and combining digital and physical objects

The End Thank You for **Your Attention!**

Summary of Digital Characteristics

Digital objects can have completely new characteristics

They are transferable only to limited degree to physical objects

Sometimes analogies can be found in the physical world

Christian Trübswetter page 34/33

2005/09/23

Christian Trübswetter page 33/33

- Requirements for mixing digital and physical objects
- Examples for mixed objects
- Dissolution of mixed objects
- Replicating mixed objects
- Resume work within augmented worlds

